Focal Modulation Networks

Jianwei Yang, Chunyuan Li, Xiyang Dai, Jianfeng Gao {jianwyan, chunyl, xidai, jfgao}@microsoft.com

Abstract

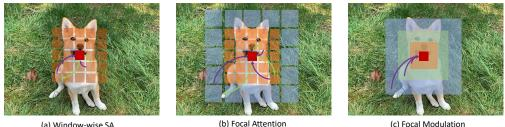
We propose *focal modulation networks* (*FocalNets* in short), where self-attention (SA) is completely replaced by a *focal modulation* module for modeling token interactions in vision. Focal modulation comprises three components: (i) hierarchical contextualization, implemented using a stack of depth-wise convolutional layers, to encode visual contexts from short to long ranges, (*ii*) gated aggregation to selectively gather contexts for each query token based on its content, and (*iii*) element-wise modulation or affine transformation to fuse the aggregated context into the query. Extensive experiments show FocalNets outperform the state-of-the-art SA counterparts (e.g., Swin and Focal Transformers) with similar computational cost on the tasks of image classification, object detection, and semantic segmentation. Specifically, FocalNets with tiny and base size achieve 82.3% and 83.9% top-1 accuracy on ImageNet-1K. After pretrained on ImageNet-22K, it attains 86.5% and 87.3% top-1 accuracy when finetuned with resolution 224^2 and 384^2 , respectively. When transferred to downstream tasks, FocalNets exhibit clear superiority. For object detection with Mask R-CNN, FocalNet base trained with $1 \times$ outperforms the Swin counterpart by 2.1 points and already surpasses Swin trained with $3 \times$ schedule (**49.0** *v.s.* 48.5). For semantic segmentation with UPerNet, FocalNet base at single-scale outperforms Swin by 2.4, and beats Swin at multi-scale (50.5 v.s. 49.7). Using large FocalNet and mask2former, we achieve 58.5 mIoU for ADE20K semantic segmentation, and 57.9 PQ for COCO Panoptic Segmentation. These results render focal modulation a favorable alternative to SA for effective and efficient visual modeling. Code is available at: https://github.com/microsoft/FocalNet.

1 Introduction

Transformers [66], originally proposed for natural language processing (NLP), have become a prevalent architecture in computer vision since the seminal work of Vision Transformer (ViT) [19]. Its promise has been demonstrated in various vision tasks including image classification [63, 69, 74, 46, 87, 65], object detection [3, 97, 93, 15], segmentation [67, 72, 13], and beyond [38, 91, 4, 9, 68, 36]. In Transformers, the self-attention (SA) is arguably the key to its success which enables input-dependent global interactions, in contrast to convolution operation which constrains interactions in a local region with a shared kernel. Despite this advantages, the efficiency of SA has been a concern due to its quadratic complexity over the number of visual tokens, especially for high-resolution inputs. To address this, many works have proposed SA variants through token coarsening [69], window attention [46, 65, 87], dynamic token selection [51, 81, 50], or the hybrid [79, 14]. Meanwhile, a number of models have been proposed by augmenting SA with (depth-wise) convolutions to capture long-range dependencies with a good awareness of local structures [74, 22, 78, 20, 18, 35, 7, 17].

In this work, we aim at answering the fundamental question: *Is there a better way than (hybrid) SA to model input-dependent long-range interactions?* We start with an analysis on the current advanced designs for SA. In Fig. 1(a), we show a window-wise attention between the red query token and the surrounding orange tokens proposed in Swin Transformer [46]. With a simple window-shift

36th Conference on Neural Information Processing Systems (NeurIPS 2022).



(b) Focal Attention (a) Window-wise SA

Figure 1: Illustrative comparison among (a) Window-wise Self-Attention (SA) [46], (b) Focal Attention (FA) [79] and (c) the proposed Focal Modulation. Given the query token **m**, window-wise SA captures spatial context from its surrounding tokens _, FA additionally uses far-away summarized tokens _, and Focal Modulation nrst encodes spatial context at different levels of granularity into summarized tokens (, , ,), which are then adaptively fused into the query token depending on the query content. Green and purple arrows represent the attention interactions on the query token depending on the query content. the attention interactions and query-dependent aggregations, respectively (we do not draw all arrows for clarity). Both window-wise self-attention and focal attention involve heavy interaction and aggregation operations, while our focal modulation turn both of them light-weight. Figures better viewed in color.

strategy, Swin attains superior performance to ResNets across various vision tasks. To enlarge the receptive field, focal attention [79] is proposed to additionally aggregate summarized visual tokens far away to capture coarse-grained, long-range visual dependencies, as shown in Fig. 1(b). To produce the outputs, both methods involve heavy interactions (green arrows) followed by equally heavy aggregations (purple arrows) between the query and a large number of spatially distributed tokens (context features), which are extracted via either window partition or unfolding. In this work, we take an alternative way by first aggregating contexts around each query and then modulating the query with the aggregated context. This alteration still enables input-dependent token interaction, but significantly eases the process by decoupling the aggregation from individual queries, hence making the interactions light-weight upon a couple of features. As shown in Fig. 1(c), we can simply apply query-agnostic aggregations (e.g., depth-wise convolution) to generate summarized tokens at different levels of granularity. Afterwards, these summarized contexts are selectively aggregated depending on the query content, and finally fused into the query vector. We call this new token interaction mechanism focal modulation, with which we replace SA in Transformers to build a simpler and attention-free architecture, called Focal Modulation Network, or FocalNet in short.

Finally, extensive experiments on image classification, object detection and segmentation, show that our FocalNets consistently and significantly outperform the SoTA SA counterparts with comparable costs. Notably, our FocalNet achieves 82.3% and 83.9% top-1 accuracy using tiny and base model size, but with comparable and doubled throughput than Swin and Focal Transformer, respectively. When pretrained on ImageNet-22K, our FocalNets achieve 86.5% and 87.3% in 224^2 and 384^2 resolution, respectively, which are comparable or better than Swin at similar cost. The advantage is particularly significant when transferred to dense prediction tasks. For object detection on COCO [42], our FocalNets with tiny and base model size achieve 46.1 and 49.0 box mAP on Mask R-CNN $1\times$, surpassing Swin with $3\times$ schedule (46.0 and 48.5 box mAP). For semantic segmentation on ADE20k [95], our FocalNet with base model size achieves 50.5 mIoU at single-scale evaluation, outperforming Swin at multi-scale evaluation (49.7 mIoU). Using the pretrained large FocalNet, we achieve 58.5 mIoU for ADE20K semantic segmentation, and 57.9 PQ for COCO Panoptic Segmentation based on Mask2former [12]. Furthermore, we apply our focal modulation to monolithic ViT and clearly demonstrate superior performance across different model sizes.

Related Work 2

Self-attentions. Transformer [66] is first introduced to vision in Vision Transformer (ViT) [19] by splitting an image into a sequence of visual tokens. The self-attention (SA) strategy in ViTs has demonstrated superior performance to modern convolutional neural networks (ConvNets) such as ResNet [27] when trained with optimized recipes [19, 63]. Afterwards, multi-scale architectures [5, 69, 78], light-weight convolution layers [74, 22, 39], local self-attention mechanisms [46, 87, 14, 79] and learnable attention weights [84] have been proposed to boost the performance and support high-resolution input. More comprehensive surveys are covered in [34, 24, 34]. Our focal modulation significantly differs from SA by first aggregating the contexts from different levels of granularity and then modulating individual query tokens, rendering an attention-free mechanism for token

interactions. For context aggregation, our method is inspired by focal attention proposed in [79]. However, the context aggregation for focal modulation is performed at each query location instead of target location, followed by a modulation rather than an attention. These differences in mechanism lead to significant improvement of efficiency and performance as well. Another closely related work is Poolformer [83] which uses a pooling to summarize the local context and a simple subtraction to adjust the individual inputs. Though achieving decent efficiency, Poolformer lags behind popular vision transformers like Swin on performance. As we will show later, capturing local structures at different levels is essential for performance.

MLP architectures. Visual MLPs can be categorized into two groups: (*i*) Global-mixing MLPs, such as MLP-Mixer [60] and ResMLP [62], perform global communication among visual tokens through spatial-wise projections augmented by various techniques, such as gating, routing, and Fourier transforms [44, 49, 58, 59]. (*ii*) Local-mixing MLPs sample nearby tokens for interactions, using spatial shifting, permutation, and pseudo-kernel mixing [82, 29, 41, 8, 23]. Recently, Mix-Shift-MLP [92] exploits both local and global interactions with MLPs, in a similar spirit of focal attention [79]. Both MLP architectures and our focal modulation network are attention-free. However, focal modulation with multi-level context aggregation naturally captures the structures in both short-and long-range, and thus achieves much better accuracy-efficiency trade-off.

Convolutions. ConvNets have been the primary driver of the renaissance of deep neural networks in computer vision. The field has evolved rapidly since the emerge of VGG [52], InceptionNet [56] and ResNet [27]. Representative works that focus on the efficiency of ConvNets are MobileNet [30], ShuffleNet [90] and EfficientNet [57]. Another line of works aimed at integrating global context to compensate ConvNets such as SE-Net [32], Non-local Network [71], GCNet [2], LR-Net [31] and C3Net [80], *etc.* Introducing dynamic operation is another way to augment ConvNets as demonstrated in Involution [37] and DyConv [10]. Recently, ConvNets strike back from two aspects: (*i*) convolution layers are integrated to SA and bring significant gains [74, 22, 39, 20] or the vice versa [64]; (*ii*) ResNets have closed the gap to ViTs using similar data augmentation and regularization strategies [73], and replacing SA with (dynamic) depth-wise convolution [25, 47] can also slightly surpass Swin. Our focal modulation network also exploits depth-wise convolution as the micro-architecture but goes beyond by introducing a multi-level context aggregation and input-dependent modulation. We will show this new module significantly outperforms raw convolution networks.

3 Focal Modulation Network

3.1 From Self-Attention to Focal Modulation

Given a visual feature map $\mathbf{X} \in \mathbb{R}^{H \times W \times C}$ as input, a generic encoding process generates for each visual token (query) $\boldsymbol{x}_i \in \mathbb{R}^C$ a feature representation $\boldsymbol{y}_i \in \mathbb{R}^C$ via the interaction \mathcal{T} with its surroundings \mathbf{X} (*e.g.*, neighboring tokens) and aggregation \mathcal{M} over the contexts.

Self-attention. The self-attention modules use a late aggregation procedure formulated as

$$\boldsymbol{y}_i = \mathcal{M}_1(\mathcal{T}_1(\boldsymbol{x}_i, \mathbf{X}), \mathbf{X}), \tag{1}$$

where the aggregation \mathcal{M}_1 over the contexts X is performed after the attention scores between query and target are computed via interaction \mathcal{T}_1 .

Focal modulation. In contrast, focal modulation generates refined representation y_i using an early aggregation procedure formulated as

$$\boldsymbol{y}_i = \mathcal{T}_2(\mathcal{M}_2(i, \mathbf{X}), \boldsymbol{x}_i), \tag{2}$$

where the context features are first aggregated using M_2 at each location *i*, then the query interacts with the aggregated feature based on T_2 to form y_i .

Comparing Eq. (1) and Eq. (2), we see that (i) the context aggregation of focal modulation \mathcal{M}_2 amortizes the computation of contexts via a shared operator (*e.g.*, depth-wise convolution), while \mathcal{M}_1 in SA is more computationally expensive as it requires summing over non-shareable attention scores for different queries; (ii) the interaction \mathcal{T}_2 is a lightweight operator between a token and its context, while \mathcal{T}_1 involves computing token-to-token attention scores, which has quadratic complexity.

Based on Eq. (2), we instantiate our focal modulation to

$$\boldsymbol{y}_i = q(\boldsymbol{x}_i) \odot m(i, \mathbf{X}), \tag{3}$$

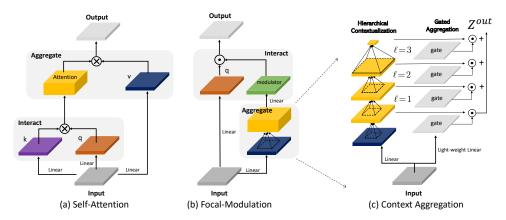


Figure 2: Left: Comparing SA (a) and focal modulation (b) side by side. Right: Detailed illustration of context aggregation in focal modulation (c).

where $q(\cdot)$ is a query projection function and \odot is the element-wise multiplication. $m(\cdot)$ is a context aggregation function, whose output is called *modulator*. Fig. 2(a) and (b) compare self-attention and focal modulation. The proposed focal modulation has the following favorable properties:

- Translation invariance. Since $q(\cdot)$ and $m(\cdot)$ are always centered at the query token *i* and no positional embedding is used, the modulation is invariant to translation of input feature map **X**.
- Explicit input-dependency. The modulator is computed via $m(\cdot)$ by aggregating the local features around target location *i*, hence our focal modulation is explicitly input-dependent.
- Spatial- and channel-specific. The target location i as a pointer for $m(\cdot)$ enables spatial-specific modulation. The element-wise multiplication enables channel-specific modulation.
- Decoupled feature granularity. $q(\cdot)$ preserve the finest information for individual tokens, while $m(\cdot)$ extracts the coarser context. They are decoupled but combined through modulation.

In what follows, we describe in detail the implementation of $m(\cdot)$ in Eq. (3).

3.2 Context Aggregation via $m(\cdot)$

It has been proved that both short- and long-range contexts are important for visual modeling [79, 18, 47]. However, a single aggregation with larger receptive field is not only computationally expensive in time and memory, but also undermines the local fine-grained structures which are particularly useful for dense prediction tasks. Inspired by [79], we propose a multi-scale hierarchical context aggregation. As depicted in Fig. 2 (c), the aggregation procedure consists of two steps: *hierarchical contextualization* to extract contexts from local to global ranges at different levels of granularity and *gated aggregation* to condense all context features at different granularity levels into the modulator.

Step 1: Hierarchical Contextualization. Given input feature map X, we first project it into a new feature space with a linear layer $\mathbf{Z}^0 = f_z(\mathbf{X}) \in \mathbb{R}^{H \times W \times C}$. Then, a hierarchical presentation of contexts is obtained using a stack of L depth-wise convolutions. At focal level $\ell \in \{1, ..., L\}$, the output \mathbf{Z}^{ℓ} is derived by:

$$\mathbf{Z}^{\ell} = f_a^{\ell}(\mathbf{Z}^{\ell-1}) \triangleq \mathsf{GeLU}(\mathsf{DW}\mathsf{-}\mathsf{Conv}(\mathbf{Z}^{\ell-1})) \in \mathbb{R}^{H \times W \times C},\tag{4}$$

where f_a^{ℓ} is the contextualization function at the ℓ -th level, implemented via a depth-wise convolution DW-Conv with kernel size k^{ℓ} followed by a GeLU activation function [28]. The use of depth-wise convolution for hierarchical contextualization of Eq. (4) is motivated by its desirable properties. Compared to pooling [83, 32], depth-wise convolution is learnable and structure-aware. In contrast to regular convolution, it is channel-wise and thus computationally much cheaper.

Hierarchical contextualization of Eq. (4) generates L levels of feature maps. At level ℓ , the effective receptive field is $r^{\ell} = 1 + \sum_{i=1}^{\ell} (k^{\ell} - 1)$, which is much larger than the kernel size k^{ℓ} . To capture global context of the whole input, which could be high-resolution, we apply a global average pooling on the L-th level feature map $\mathbf{Z}^{L+1} = \mathsf{Avg}\operatorname{-\mathsf{Pool}}(\mathbf{Z}^L)$. Thus, we obtain in total (L+1) feature maps $\{\mathbf{Z}^\ell\}_{\ell=1}^{L+1}$, which collectively capture short- and long-range contexts at different levels of granularity.




Figure 3: Visualization of gating values **G** in Eq. (5) at last layer of our FocalNet (L = 3) pretrained on ImageNet-1K. The columns from left to right are input images, gating maps at focal level 1,2,3 and global level.

Figure 4: Visualization of modulator values (corresponding to the right side of \odot in Eq. (6)) at the last layer in FocalNet. The original modulator map is upsampled for display.

Step 2: Gated Aggregation.

In this step, the (L + 1) feature maps obtained via hierarchical contextualization are condensed into a modulator. In an image, the relation between a visual token (query) and its surrounding contexts often depends on the content itself. For example, the model might rely on local fine-grained features for encoding the queries of salient visual objects, but mainly global coarse-grained features for the queries of background scenes. Based on this intuition, we use a gating mechanism to control how much to aggregate from different levels for each query. Specifically, we use a linear layer to obtain a spatial- and level-aware gating weights $\mathbf{G} = f_g(\mathbf{X}) \in \mathbb{R}^{H \times W \times (L+1)}$. Then, we perform a weighted sum through an element-wise multiplication to obtain a single feature map \mathbf{Z}^{out} which has the same size as the input \mathbf{X} ,

$$\mathbf{Z}^{out} = \sum_{\ell=1}^{L+1} \mathbf{G}^{\ell} \odot \mathbf{Z}^{\ell} \in \mathbb{R}^{H \times W \times C}$$
(5)

where $\mathbf{G}^{\ell} \in \mathbb{R}^{H \times W \times 1}$ is a slice of \mathbf{G} for the level ℓ . When visualizing these gating maps in Fig. 3, we surprisingly find our FocalNet indeed learns gathering the context from different focal levels adaptively as we expect. As we can see, for a token on a small object, it focuses more on the fine-grained local structure at low focal level, while a token in a uniform background needs to be aware of much larger contexts from higher levels. Until now, all the aggregation is spatial. To enable the communication across different channels, we use another linear layer h(.) to obtain the modulator map $\mathbf{M} = h(\mathbf{Z}^{out}) \in \mathbb{R}^{H \times W \times C}$. In Fig. 4, we visualize the magnitude of modulator \mathbf{M} at the last layer of our FocalNet. Interestingly, the modulators automatically pay more attention to the objects inducing the category, which implies a simple way of interpreting FocalNets.

Focal Modulation. Given the implementation of $m(\cdot)$ as described above, focal modulation of Eq.(3) can be rewritten at the token level as

$$\boldsymbol{y}_{i} = q(\boldsymbol{x}_{i}) \odot h(\sum_{\ell=1}^{L+1} \boldsymbol{g}_{i}^{\ell} \cdot \boldsymbol{z}_{i}^{\ell})$$
(6)

where g_i^{ℓ} and z_i^{ℓ} are the gating value and visual feature at location *i* of \mathbf{G}^{ℓ} and \mathbf{Z}^{ℓ} , respectively. We summarize the proposed focal modulation in Pytorch-style pseudo code in Algorithm 1. As we can see, it can be easily implemented with a few convolution and linear layers.

3.3 Complexity

In focal modulation as Eq. (6), there are mainly three linear projections $q(\cdot)$, $h(\cdot)$, and $f_z(\cdot)$ for \mathbf{Z}^0 . Besides, it requires a lightweight linear function $f_g(\cdot)$ for gating and L depth-wise convolution $f_a^{\{1,\ldots,L\}}$ for hierarchical contextualization. Therefore, the overall number of learnable parameters is $3C^2 + C(L+1) + C \sum_{\ell} (k^{\ell})^2$. Since L and $(k^{\ell})^2$ are typically much smaller than C, the model size is mainly determined by the first term as we will show in Sec. 4. Regarding the time complexity, besides the linear projections and the depth-wise convolution layers, the element-wise multiplications introduce $\mathcal{O}(C(L+2))$ for each visual token. Hence, the total complexity for a feature map is $\mathcal{O}(HW \times (3C^2 + C(2L+3) + C \sum_{\ell} (k^{\ell})^2))$. For comparison, a window-wise attention in Swin Transformer with window size w is $\mathcal{O}(HW \times (3C^2 + 2Cw^2))$, where w is the window size.

Algorithm 1: Pseudo code for Focal Modulation.

```
# Input/output shape: (B, H, W, C); Batchsize B; Feature map height H, width W, dim C
  # Focal levels: L; Conv kernel size at level \ell: k^{\ell}
1 def init( ):
      pj_in, pj_cxt = Linear(C, 2*C + (L+1)), Conv2d(C, C, 1)
2
      hc_layers = [Sequential(Conv2d(C, C, k^{\ell}, groups=C), GeLU()) for \ell in range(L)]
3
4
      pj_out = Sequential(Linear(C, C), Dropout())
5 def forward(x, m=0):
       x = pj_in(x).permute(0, 3, 1, 2)
       q, z, gate = split(x, (C, C, L+1), 1)
       for \ell in range(L):
8
            z = hc_{layers}[\ell](z)
                                          # Eq.(4), hierarchical contextualization
            m = m + z * gate[:, \ell:\ell+1] \# Eq.(5), gated aggregation
10
       m = m + GeLU(z.mean(dim=(2,3))) * gate[:,L:]
11
12
       x = q * pj_cxt(m)
                                           # Eq.(6), focal modulation
       return pj_out( x.permute(0, 2, 3, 1) )
13
```

3.4 Network Architectures

We use the same stage layouts and hidden dimensions as in Swin [46] and Focal Transformers [79], but replace the SA modules with the focal modulation modules. We thus construct a series of Focal Modulation Network (FocalNet) variants. In FocalNets, we only need to specify the number of focal levels (*L*) and the kernel size (k^{ℓ}) at each level. For simplicity, we gradually increase the kernel size by 2 from lower focal levels to higher ones, *i.e.*, $k^{\ell} = k^{\ell-1} + 2$. To match the complexities of Swin and Focal Transformers, we design a small receptive field (SRF) and a large receptive field (LRF) version for each of the four layouts by using 2 and 3 focal levels, respectively. We use non-overlapping convolution layers for patch embedding at the beginning (kernel size=4 × 4, stride=4) and between two stages (kernel size=2 × 2, stride=2), respectively.

4 Experiment

4.1 Image Classification

We compare different methods on ImageNet-1K classification [16]. Following the recipes in [63, 46, 79], we train FocalNet-T, FocalNet-S and FocalNet-B with ImageNet-1K training set and report Top-1 accuracy (%) on the validation set. Training details are described in the appendix.

To verify the effectiveness of FocalNet, we compare it with three groups of methods based on ConvNets, Transformers and MLPs. The results are reported in Table 1. We see that FocalNets outperform the conventional CNNs (*e.g.*, ResNet [27] and the augmented version [73]), MLP architectures such as MLP-Mixer [61] and gMLP [43], and Transformer architectures DeiT [63] and PVT [69]. In particular, we compare FocalNets against Swin and Focal Transformers which use the same architecture to verify FocalNet's stand-alone effectiveness at the bottom part. We see that FocalNets with small receptive fields (SRF) achieve consistently better performance than Swin Transformer but with similar model size, FLOPs and throughput. For example, the tiny FocalNet improves Top-1 accuracy by 0.9% over Swin-Tiny. To compare with Focal Transformers (FocalAtt), we change to large receptive fields (LRF) though it is still much smaller than the one used in FocalAtt. Focal modulation outperforms the strong and sophisticatedly designed focal attention across all model sizes. More importantly, its run-time speed is much higher than FocalAtt by getting rid of many time-consuming operations like rolling and unfolding.

Model augmentation. We investigate whether some commonly used techniques for vision transformers can also improve our FocalNets. First, we study the effect of using overlapped patch embedding for downsampling [22]. Following [74], we change the kernel size and stride from (4, 4) to (7, 4) for patch embedding at the beginning, and (2, 2) to (3, 2) for later stages. The comparisons are reported in Table 2. Overlapped patch embedding improves the performance for models of all sizes, with slightly increased computational complexity and time cost. Second, we make our FocalNets deeper but thinner as in [18, 96]. In Table 3, we change the depth layout of our FocalNet-T from 2-2-6-2 to 3-3-16-3, and FocalNet-S/B from 2-2-18-2 to 4-4-28-4. Meanwhile, the hidden dimension at first stage is reduced from 96, 128 to 64, 96, respectively. These changes lead to smaller model sizes and fewer FLOPs, but higher time cost due to the increased number of sequential blocks. It turns out that

$ \begin{array}{c c c c c c c c c c c c c c c c c c c $					
$\begin{array}{c c c c c c c c c c c c c c c c c c c $	Model				
ResNet-101[27]45.07.974577.4ResNet-102[27]60.011.052278.3ResNet-50-SB[73]25.04.1129479.8ResNet-101-SB[73]45.07.974581.3ResNet-102-SB[73]60.011.652281.8DW-Net-152-SB[73]60.011.652281.8DW-Net-T[25]24.23.8103081.2DW-Net-B[25]74.312.937083.2Mixer-B/16[61]59.912.745576.4gMLP-S[43]73.415.830181.6ResMLP-S24[62]129.123.06181.0DeiT-Small/16[63]22.14.693979.9DeiT-Base/16[63]86.617.529181.8PVT-Small[69]24.53.879479.8PVT-Medium[69]44.26.751.781.2PvT-Large[69]61.49.835281.7PoolFormer-m48[83]73.511.634782.5Swin-Tiny[46]28.34.576081.2FocalNet-T(SRF)28.44.474382.1Swin-Small [46]49.68.743583.1FocalNet-S(SRF)88.115.328083.7FocalNet-S(SRF)88.115.328083.7FocalNet-	Widder	(M)	(G)	(imgs/s)	(%)
ResNet-101[27]45.07.974577.4ResNet-152[27]60.011.052278.3ResNet-50-SB[73]45.07.974581.3ResNet-101-SB[73]45.07.974581.3ResNet-102-SB[73]60.011.652281.8DW-Net-T[25]24.23.8103081.2DW-Net-B[25]74.312.937083.2Mixer-B/16[61]59.912.745576.4gMLP-S[43]19.54.578579.6gMLP-B[43]73.415.830181.6ResMLP-B24[62]129.123.06181.0DeiT-Small/16[63]86.617.529181.8PVT-Small[69]24.53.879479.8PVT-Medium[69]44.26.751.781.2PvT-Large[69]61.49.835281.7PoolFormer-m48[83]73.511.634782.5Swin-Tiny[46]28.34.576081.2FocalNet-T(SRF)28.44.474382.1Swin-Small [46]49.68.743583.1FocalNet-B(SRF)88.115.328083.7FocalNet-B(SRF)88.115.328083.7FocalNet-B(SRF)88.115.328083.5FocalNet-B <td< td=""><td>ResNet-50 [27]</td><td>25.0</td><td>4.1</td><td>1294</td><td>76.2</td></td<>	ResNet-50 [27]	25.0	4.1	1294	76.2
$\begin{array}{c ccccccccccccccccccccccccccccccccccc$	ResNet-101 [27]	45.0	7.9	745	77.4
ResNet-101-SB [73]45.07.974581.3ResNet-152-SB [73]60.011.652281.8DW-Net-T [25]24.23.8103081.2DW-Net-B [25]74.312.937083.2Mixer-B/16 [61]59.912.745576.4gMLP-S [43]19.54.578579.6gMLP-B [43]73.415.830181.6ResMLP-S24 [62]30.06.087179.4ResMLP-B24 [62]129.123.06181.0DeiT-Small/16 [63]22.14.693979.9DeiT-Small/16 [63]86.617.529181.8PVT-Small [69]44.26.751781.2PVT-Medium [69]44.26.751781.2PVT-Medium [69]61.49.835281.7PoolFormer-m48 [83]73.511.634782.5Swin-Tiny [46]28.34.576081.2FocalNet-T (SRF)28.44.474382.1Swin-Small [46]49.68.743583.1FocalNet-B (SRF)88.115.328083.7FocalNet-B (SRF)88.115.328083.7FocalNet-B (LRF)50.38.740683.5FocalNet-S (LRF)50.38.740683.5FocalNet-S (LRF)50.38.740683.5FocalNet-B (LRF)50.38.740683.5FocalNet-B (LRF) </td <td>ResNet-152 [27]</td> <td>60.0</td> <td>11.0</td> <td>522</td> <td>78.3</td>	ResNet-152 [27]	60.0	11.0	522	78.3
ResNet-152-SB [73] 60.0 11.6 522 81.8 DW-Net-T [25] 24.2 3.8 1030 81.2 DW-Net-B [25] 74.3 12.9 370 83.2 Mixer-B/16 [61] 59.9 12.7 455 76.4 gMLP-S [43] 19.5 4.5 785 79.6 gMLP-B [43] 73.4 15.8 301 81.6 ResMLP-S24 [62] 30.0 6.0 871 79.4 ResMLP-B24 [62] 129.1 23.0 61 81.0 DeiT-Small/16 [63] 22.1 4.6 939 79.9 DeiT-Small/16 [63] 22.1 4.6 939 79.9 DeiT-Small/16 [63] 24.5 3.8 794 79.8 PVT-Small [69] 24.5 3.8 794 79.8 PVT-Medium [69] 44.2 6.7 51.7 81.2 PoolFormer-m36 [83] 56.2 8.8 463 82.1 PoolFormer-m48 [83] 73.5 11.6 347 82.5 Swin-Tiny [46] 28.3 4.5 760 81.2 FocalNet-T (SRF) 28.4 4.4 743 82.1 Swin-Small [46] 49.6 8.7 435 83.7 FocalNet-B (SRF) 88.1 15.3 280 83.7 FocalNet-B (SRF) 88.1 15.3 280 83.5 FocalNet-T (LRF) 28.6 4.5 696 82.3 FocalNet-S (LRF) 50.3 8.7 406 83.5 FocalN	ResNet-50-SB [73]	25.0	4.1	1294	79.8
$\begin{array}{c c c c c c c c c c c c c c c c c c c $	ResNet-101-SB [73]	45.0	7.9	745	81.3
$\begin{array}{c ccccccccccccccccccccccccccccccccccc$	ResNet-152-SB [73]	60.0	11.6	522	81.8
Mixer-B/16 [61] gMLP-S [43]59.9 12.712.7 455455 76.4gMLP-S [43] gMLP-B [43]73.415.8301 81.6ResMLP-S24 [62] ResMLP-B24 [62]30.06.0871 871DeiT-Small/16 [63] PVT-Small [69]22.14.6939 93979.9DeiT-Base/16 [63] PVT-Medium [69]24.53.8794 79.8PVT-Medium [69] PVT-Medium [69]44.26.7517 81.2PVT-Large [69] PoolFormer-m48 [83]56.28.8463 82.1PoolFormer-m48 [83] FocalNet-T (SRF)28.44.4743 83.4Swin-Small [46] FocalNet-B (SRF)49.98.6434 83.4FocalNet-B (SRF) FocalNet-B (SRF)88.115.3 28.9280 4.9SocalNet-S (LRF) FocalNet-S (LRF)28.64.5696 82.3FocalNet-S (LRF) FocalNet-S (LRF)50.38.7 406 40683.5FocalNet-S (LRF) FocalNet-B (LRF)50.38.7 406 83.515.4CoalNet-B (LRF) FocalNet-B (LRF)88.7 88.715.4269 83.9	DW-Net-T [25]	24.2	3.8	1030	81.2
gMLP-S [43] 19.5 4.5 785 79.6 gMLP-B [43] 73.4 15.8 301 81.6 ResMLP-S24 [62] 30.0 6.0 871 79.4 ResMLP-B24 [62] 129.1 23.0 61 81.0 DeiT-Small/16 [63] 86.6 17.5 291 81.8 PVT-Small [69] 24.5 3.8 794 79.8 PVT-Small [69] 24.5 3.8 794 79.8 PVT-Medium [69] 44.2 6.7 517 81.2 PVT-Large [69] 61.4 9.8 352 81.7 PoolFormer-m36 [83] 56.2 8.8 463 82.1 PoolFormer-m48 [83] 73.5 11.6 347 82.5 Swin-Tiny [46] 28.3 4.5 760 81.2 FocalNet-T (SRF) 28.4 4.4 743 82.1 Swin-Small [46] 49.6 8.7 435 83.1 FocalNet-S (SRF) 89.9 8.6 434	DW-Net-B [25]	74.3	12.9	370	83.2
gMLP-B [43]73.415.830181.6ResMLP-S24 [62]30.06.087179.4ResMLP-B24 [62]129.123.06181.0DeiT-Small/16 [63]22.14.693979.9DeiT-Base/16 [63]24.53.879478.8PVT-Small [69]24.53.879479.8PVT-Medium [69]44.26.751781.2PVT-Large [69]61.49.835281.7PoolFormer-m36 [83]56.28.846382.1PoolFormer-m48 [83]73.511.634782.5Swin-Tiny [46]28.34.576081.2FocalNet-T (SRF)28.44.474382.1Swin-Small [46]49.68.743583.1FocalNet-S (SRF)49.98.643483.4Swin-Base [46]87.815.429183.5FocalNet-B (SRF)88.115.328083.7FocalNet-T (LRF)28.64.569682.3FocalNet-S (LRF)50.38.740683.5FocalNet-S (LRF)50.38.740683.5FocalNet-B (LRF)89.816.413883.8FocalNet-B (LRF)88.715.426983.9	Mixer-B/16 [61]	59.9	12.7	455	76.4
$\begin{array}{c ccccccccccccccccccccccccccccccccccc$	gMLP-S [43]	19.5	4.5	785	79.6
ResMLP-B24 [62] 129.1 23.0 61 81.0 DeiT-Small/16 [63] 22.1 4.6 939 79.9 DeiT-Base/16 [63] 86.6 17.5 291 81.8 PVT-Small [69] 24.5 3.8 794 79.8 PVT-Small [69] 24.5 3.8 794 79.8 PVT-Medium [69] 44.2 6.7 51.7 81.2 PVT-Large [69] 61.4 9.8 352 81.7 PoolFormer-m36 [83] 56.2 8.8 463 82.1 PoolFormer-m48 [83] 73.5 11.6 347 82.5 Swin-Tiny [46] 28.3 4.5 760 81.2 FocalNet-T (SRF) 28.4 4.4 743 82.1 Swin-Small [46] 49.6 8.7 435 83.1 FocalNet-S (SRF) 49.9 8.6 43.4 83.4 Swin-Base [46] 87.8 15.4 291 83.5 FocalNet-B (SRF) 88.1 15.3 <	gMLP-B [43]	73.4	15.8	301	81.6
DeiT-Small/16 [63] 22.1 4.6 939 79.9 DeiT-Base/16 [63] 86.6 17.5 291 81.8 PVT-Small [69] 24.5 3.8 794 79.8 PVT-Medium [69] 44.2 6.7 517 81.2 PVT-Medium [69] 44.2 6.7 517 81.2 PVT-Large [69] 61.4 9.8 352 81.7 PoolFormer-m36 [83] 56.2 8.8 463 82.1 PoolFormer-m48 [83] 73.5 11.6 347 82.5 Swin-Tiny [46] 28.3 4.5 760 81.2 FocalNet-T (SRF) 28.4 4.4 743 82.1 Swin-Small [46] 49.6 8.7 435 83.1 FocalNet-S (SRF) 49.9 8.6 434 83.4 Swin-Base [46] 87.8 15.4 291 83.5 FocalNet-B (SRF) 88.1 15.3 280 83.7 FocalAtt-Tiny [79] 28.9 4.9	ResMLP-S24 [62]	30.0	6.0	871	79.4
DeiT-Base/16 [63] 86.6 17.5 291 81.8 PVT-Small [69] 24.5 3.8 794 79.8 PVT-Medium [69] 44.2 6.7 51.7 81.2 PVT-Large [69] 61.4 9.8 352 81.7 PoolFormer-m36 [83] 56.2 8.8 463 82.1 PoolFormer-m48 [83] 73.5 11.6 347 82.5 Swin-Tiny [46] 28.3 4.5 760 81.2 FocalNet-T (SRF) 28.4 4.4 743 82.1 Swin-Small [46] 49.6 8.7 435 83.1 FocalNet-S (SRF) 28.4 4.4 743 82.1 Swin-Base [46] 87.8 15.4 291 83.5 FocalNet-S (SRF) 88.1 15.3 280 83.7 FocalNet-B (SRF) 88.1 15.3 280 83.5 FocalNet-T (LRF) 28.6 4.5 696 82.3 FocalNet-T (LRF) 50.3 8.7 <	ResMLP-B24 [62]	129.1	23.0	61	81.0
PVT-Small [69] 24.5 3.8 794 79.8 PVT-Medium [69] 44.2 6.7 517 81.2 PVT-Large [69] 61.4 9.8 352 81.7 PoolFormer-m36 [83] 56.2 8.8 463 82.1 PoolFormer-m48 [83] 73.5 11.6 347 82.5 Swin-Tiny [46] 28.3 4.5 760 81.2 FocalNet-T (SRF) 28.4 4.4 743 82.1 Swin-Small [46] 49.6 8.7 435 83.1 FocalNet-S (SRF) 28.4 4.4 743 82.1 Swin-Small [46] 49.6 8.7 435 83.1 FocalNet-S (SRF) 88.1 15.3 280 83.7 FocalNet-B (SRF) 88.1 15.3 280 83.7 FocalAtt-Tiny [79] 28.9 4.9 319 82.2 FocalAtt-Tiny [79] 28.9 4.9 319 82.2 FocalAtt-Tiny [79] 28.6 4.5 696 82.3 FocalAtt-Small 51.1 9.4 192 </td <td>DeiT-Small/16 [63]</td> <td>22.1</td> <td>4.6</td> <td>939</td> <td>79.9</td>	DeiT-Small/16 [63]	22.1	4.6	939	79.9
PVT-Medium [69] 44.2 6.7 517 81.2 PVT-Large [69] 61.4 9.8 352 81.7 PoolFormer-m36 [83] 56.2 8.8 463 82.1 PoolFormer-m48 [83] 73.5 11.6 347 82.5 Swin-Tiny [46] 28.3 4.5 760 81.2 FocalNet-T (SRF) 28.4 4.4 743 82.1 Swin-Small [46] 49.6 8.7 435 83.1 FocalNet-S (SRF) 49.9 8.6 434 83.4 Swin-Base [46] 87.8 15.4 291 83.5 FocalNet-B (SRF) 88.1 15.3 280 83.7 FocalNet-T (LRF) 28.6 4.5 696 82.3 FocalNet-T (LRF) 28.6 4.5 696 82.3 FocalNet-S (LRF) 50.3 8.7 406 83.5 FocalAtt-Base [79] 89.8 16.4 138 83.8 FocalNet-B (LRF) 88.7 15.4	DeiT-Base/16 [63]	86.6	17.5	291	81.8
PVT-Large [69] 61.4 9.8 352 81.7 PoolFormer-m36 [83] 56.2 8.8 463 82.1 PoolFormer-m48 [83] 73.5 11.6 347 82.5 Swin-Tiny [46] 28.3 4.5 760 81.2 FocalNet-T (SRF) 28.4 4.4 743 82.1 Swin-Small [46] 49.6 8.7 435 83.1 FocalNet-S (SRF) 49.9 8.6 434 83.4 Swin-Base [46] 87.8 15.4 291 83.5 FocalNet-B (SRF) 88.1 15.3 280 83.7 FocalNet-B (SRF) 88.1 15.3 280 83.5 FocalNet-S (SRF) 88.6 4.9 319 82.2 FocalNet-B (SRF) 88.1 15.3 280 83.7 FocalNet-T (LRF) 28.6 4.5 696 82.3 FocalNet-S (LRF) 50.3 8.7 406 83.5 FocalNet-S (LRF) 50.3 8.7	PVT-Small [69]	24.5	3.8	794	79.8
PoolFormer-m36 [83] 56.2 8.8 463 82.1 PoolFormer-m48 [83] 73.5 11.6 347 82.5 Swin-Tiny [46] 28.3 4.5 760 81.2 FocalNet-T (SRF) 28.4 4.4 743 82.1 Swin-Small [46] 49.6 8.7 435 83.1 FocalNet-S (SRF) 49.9 8.6 434 83.4 Swin-Base [46] 87.8 15.4 291 83.5 FocalNet-B (SRF) 88.1 15.3 280 83.7 FocalNet-B (SRF) 88.1 15.3 280 83.5 FocalNet-T (LRF) 28.6 4.5 696 82.3 FocalNet-S (LRF) 50.3 8.7 406 83.5 FocalNet-S (LRF) 50.3 8.7 406 83.5 FocalNet-S (LRF) 50.3 8.7 406 83.5 FocalNet-B (LRF) 88.7 15.4 269 83.9	PVT-Medium [69]	44.2	6.7	517	81.2
PoolFormer-m48 [83] 73.5 11.6 347 82.5 Swin-Tiny [46] 28.3 4.5 760 81.2 FocalNet-T (SRF) 28.4 4.4 743 82.1 Swin-Small [46] 49.6 8.7 435 83.1 FocalNet-S (SRF) 49.9 8.6 434 83.4 Swin-Base [46] 87.8 15.4 291 83.5 FocalNet-B (SRF) 88.1 15.3 280 83.7 FocalNet-B (SRF) 88.1 15.3 280 83.7 FocalNet-T (LRF) 28.6 4.5 696 82.3 FocalNet-T (LRF) 28.6 4.5 696 82.3 FocalAtt-Tiny [79] 28.9 4.9 319 82.2 FocalAtt-Small 51.1 9.4 192 83.5 FocalAtt-Super (LRF) 50.3 8.7 406 83.5 FocalAtt-Base [79] 89.8 16.4 138 83.8 FocalNet-B (LRF)	PVT-Large [69]	61.4	9.8	352	81.7
Swin-Tiny [46] 28.3 4.5 760 81.2 FocalNet-T (SRF) 28.4 4.4 743 82.1 Swin-Small [46] 49.6 8.7 435 83.1 FocalNet-S (SRF) 49.9 8.6 434 83.4 Swin-Base [46] 87.8 15.4 291 83.5 FocalNet-B (SRF) 88.1 15.3 280 83.7 FocalNet-T (LRF) 28.6 4.5 696 82.3 FocalAtt-Tiny [79] 28.6 4.5 696 82.3 FocalAtt-Small 51.1 9.4 192 83.5 FocalAtt-Small 51.1 9.4 192 83.5 FocalAtt-Base [79] 89.8 16.4 138 83.8 FocalNet-B (LRF) 50.3 8.7 406 83.5	PoolFormer-m36 [83]	56.2	8.8	463	82.1
FocalNet-T (SRF) 28.4 4.4 743 82.1 Swin-Small [46] 49.6 8.7 435 83.1 FocalNet-S (SRF) 49.9 8.6 434 83.4 Swin-Base [46] 87.8 15.4 291 83.5 FocalNet-B (SRF) 88.1 15.3 280 83.7 FocalNet-B (SRF) 28.9 4.9 319 82.2 FocalNet-T (LRF) 28.6 4.5 696 82.3 FocalNet-S (LRF) 50.3 8.7 406 83.5 FocalNet-S (LRF) 50.3 8.7 406 83.5 FocalNet-B (LRF) 50.3 8.7 406 83.5 FocalNet-B (LRF) 88.7 15.4 269 83.9	PoolFormer-m48 [83]	73.5	11.6	347	82.5
Swin-Small [46] 49.6 8.7 435 83.1 FocalNet-S (SRF) 49.9 8.6 434 83.4 Swin-Base [46] 87.8 15.4 291 83.5 FocalNet-B (SRF) 88.1 15.3 280 83.7 FocalNet-B (SRF) 88.1 15.3 280 83.7 FocalAtt-Tiny [79] 28.9 4.9 319 82.2 FocalAtt-Small 51.1 9.4 192 83.5 FocalAtt-Small 51.1 9.4 192 83.5 FocalAtt-Base [79] 89.8 16.4 138 83.8 FocalNet-B (LRF) 88.7 15.4 269 83.9	Swin-Tiny [46]	28.3	4.5	760	81.2
FocalNet-S (SRF) 49.9 8.6 434 83.4 Swin-Base [46] 87.8 15.4 291 83.5 FocalNet-B (SRF) 88.1 15.3 280 83.7 FocalAtt-Tiny [79] 28.9 4.9 319 82.2 FocalNet-T (LRF) 28.6 4.5 696 82.3 FocalNet-S (LRF) 50.3 8.7 406 83.5 FocalAtt-Base [79] 89.8 16.4 138 83.8 FocalNet-B (LRF) 88.7 15.4 269 83.9	FocalNet-T (SRF)				
Swin-Base [46] 87.8 15.4 291 83.5 FocalNet-B (SRF) 88.1 15.3 280 83.7 FocalAtt-Tiny [79] 28.9 4.9 319 82.2 FocalNet-T (LRF) 28.6 4.5 696 82.3 FocalAtt-Small 51.1 9.4 192 83.5 FocalAtt-Small 51.1 9.4 192 83.5 FocalAtt-Small 51.1 9.4 192 83.5 FocalAtt-Base [79] 89.8 16.4 138 83.8 FocalNet-B (LRF) 88.7 15.4 269 83.9					
FocalNet-B (SRF) 88.1 15.3 280 83.7 FocalAtt-Tiny [79] 28.9 4.9 319 82.2 FocalNet-T (LRF) 28.6 4.5 696 82.3 FocalAtt-Small 51.1 9.4 192 83.5 FocalAtt-Small 51.1 9.4 192 83.5 FocalAtt-Base [79] 89.8 16.4 138 83.8 FocalNet-B (LRF) 88.7 15.4 269 83.9	FocalNet-S (SRF)				
FocalAtt-Tiny [79] 28.9 4.9 319 82.2 FocalNet-T (LRF) 28.6 4.5 696 82.3 FocalAtt-Small 51.1 9.4 192 83.5 FocalAtt-Small 50.3 8.7 406 83.5 FocalAtt-Base [79] 89.8 16.4 138 83.8 FocalNet-B (LRF) 88.7 15.4 269 83.9					
FocalNet-T (LRF) 28.6 4.5 696 82.3 FocalAtt-Small 51.1 9.4 192 83.5 FocalNet-S (LRF) 50.3 8.7 406 83.5 FocalAtt-Base [79] 89.8 16.4 138 83.8 FocalNet-B (LRF) 88.7 15.4 269 83.9	FocalNet-B (SRF)	88.1	15.3		
FocalAtt-Small51.19.419283.5FocalNet-S (LRF)50.38.740683.5FocalAtt-Base [79]89.816.413883.8FocalNet-B (LRF)88.715.426983.9	FocalAtt-Tiny [79]	28.9		319	
FocalNet-S (LRF) 50.3 8.7 406 83.5 FocalAtt-Base [79] 89.8 16.4 138 83.8 FocalNet-B (LRF) 88.7 15.4 269 83.9	FocalNet-T (LRF)				
FocalAtt-Base [79] 89.8 16.4 138 83.8 FocalNet-B (LRF) 88.7 15.4 269 83.9	FocalAtt-Small				
FocalNet-B (LRF) 88.7 15.4 269 83.9	FocalNet-S (LRF)	50.3	8.7	406	83.5
	· ,			269	83.9

Model	Overlapped PatchEmbed	#Params. (M)	FLOPs (G)	Throughput (imgs/s)	Top-1 (%)
FocalNet-T (SRF)		28.4	4.4	743	82.1
FocalNet-T (SRF)	~	30.4	4.4	730	82.4
FocalNet-S (SRF)		49.9	8.6	434	83.4
FocalNet-S (SRF)	~	51.8	8.6	424	83.4
FocalNet-B (SRF)		88.1	15.3	286	83.7
FocalNet-B (SRF)	√	91.6	15.3	278	84.0

Table 2: Effect of overlapped patch embedding.

Model	Depth	Dim.	#Params.	FLOPs	Throughput	Top-1
FocalNet-T (SRF)	2-2-6-2	96	28.4	4.4	743	82.1
FocalNet-T (SRF)	3-3-16-3	64	25.1	4.0	663	82.7
FocalNet-S (SRF)	2-2-18-2	96	49.9	8.6	434	83.4
FocalNet-S (SRF)	4-4-28-4	64	38.2	6.4	440	83.5
FocalNet-B (SRF)	2-2-18-2	128	88.1	15.3	280	83.7
FocalNet-B (SRF)	4-4-28-4	96	85.1	14.3	247	84.1

Table 3: Effect of deeper and thinner networks.

Model	Img. Size	#Params	FLOPs	Throughput	Top-1
ResNet-101x3 [27]	384 ²	388.0	204.6	-	84.4
ResNet-152x4 [27]	480^{2}	937.0	840.5	-	85.4
ViT-B/16 [19]	384 ²	86.0	55.4	99	84.0
ViT-L/16 [19]	384 ²	307.0	190.7	30	85.2
Swin-Base [46]	224 ² /224 ²	88.0	15.4	291	85.2
FocalNet-B	$224^2/224^2$	88.1	15.3	280	85.6
Swin-Base [46]	384 ² /384 ²	88.0	47.1	91	86.4
FocalNet-B	$224^2/384^2$	88.1	44.8	94	86.5
Swin-Large [46]	$224^2/224^2$	196.5	34.5	155	86.3
FocalNet-L	$224^2/224^2$	197.1	34.2	144	86.5
Swin-Large [46]	384 ² /384 ²	196.5	104.0	49	87.3
FocalNet-L	224 ² /384 ²	197.1	100.6	50	87.3

Table 1: ImageNet-1K classification comparison.

Table 4: ImageNet-1K finetuning results with models pretrained on ImageNet-22K. Numbers before and after "/" are resolutions used for pretraining and finetuning, respectively.

going deeper improves the performance of FocalNets significantly. These results demonstrate that the commonly used model augmentation techniques developed for vision transformers can be easily adopted to improve the performance of FocalNets.

ImageNet-22K pretraining. We investigate the effectiveness of FocalNets when pretrained on ImageNet-22K which contains 14.2M images and 21K categories. Training details are described in the appendix. We report the results in Table 4. Though FocalNet-B/L are both pretrained with 224×224 resolution and directly transferred to target domain with 384×384 image size, we can see that they consistently outperform Swin Transformers.

4.2 Detection and Segmentation

Object detection and instance segmentation. We make comparisons on object detection with COCO 2017 [42]. We choose Mask R-CNN [26] as the detection method and use FocalNet-T/S/B pretrained on ImageNet-1K as the backbones. All models are trained on the 118k training images and evaluated on 5K validation images. We use two standard training recipes, $1 \times$ schedule with 12 epochs and $3 \times$ schedule with 36 epochs. Following [46], we use the same multi-scale training strategy by randomly resizing the shorter side of an image to [480, 800]. Similar to [79], we increase the kernel size k^{ℓ} by 6 for context aggregation at all focal levels to adapt to higher input resolutions. Instead of up-sampling the relative position biases as in [79], FocalNets uses simple zero-padding for the extra kernel parameters. This expanding introduces negligible overhead but helps extract longer range contexts. For training, we use AdamW [48] as the optimizer with initial learning rate 10^{-4} and weight decay 0.05. All models are trained with batch size 16. We set the stochastic drop rates to 0.1, 0.2, 0.3 in $1 \times$ and 0.3, 0.5, 0.5 in $3 \times$ training schedule for FocalNet-T/S/B, respectively.

The results are shown in Table 5. We measure both box and mask mAP, and report the results for both small and large receptive field models. Comparing with Swin Transformer, FocalNets improve the box mAP (AP^b) by 2.2, 1.5 and 1.9 in $1 \times$ schedule for tiny, small and base models, respectively. In $3 \times$ schedule, the improvements are still consistent and significant. Remarkably, the $1 \times$ performance of FocalNet-T/B (45.9/48.8) rivals Swin-T/B (46.0/48.5) trained with $3 \times$ schedule. When comparing with FocalAtt [79], FocalNets with large receptive fields consistently outperform under all settings

Backbone	#Params	FLOPs		Ma	isk R-C	CNN 1x				Ma	isk R-C	CNN 3x		
Duchoone	(M)	(G)	AP^{b}	AP_{50}^b	AP_{75}^b	AP^m	AP_{50}^m	AP_{75}^m	AP^b	AP_{50}^b	AP_{75}^b	AP^m	AP_{50}^m	AP_{75}^m
ResNet50 [27]	44.2	260	38.0	58.6	41.4	34.4	55.1	36.7	41.0	61.7	44.9	37.1	58.4	40.1
PVT-Small[69]	44.1	245	40.4	62.9	43.8	37.8	60.1	40.3	43.0	65.3	46.9	39.9	62.5	42.8
Twins-SVT-S [14]	44.0	228	43.4	66.0	47.3	40.3	63.2	43.4	46.8	69.2	51.2	42.6	66.3	45.8
Swin-Tiny [46]	47.8	- 264 -	43.7	66.6	47.7	39.8	63.3	42.7	46.0	68.1	50.3	41.6	65.1	44.9
FocalNet-T (SRF)	48.6	267	45.9 (+2.2)	68.3	50.1	41.3	65.0	44.3	47.6 (+1.6)	69.5	52.0	42.6	66.5	45.6
FocalAtt-Tiny [79]	48.8	291	44.8	67.7	49.2	41.0	64.7	44.2	47.2	69.4	51.9	42.7	66.5	45.9
FocalNet-T (LRF)	48.9	268	46.1 (+1.3)	68.2	50.6	41.5	65.1	44.5	48.0 (+0.8)	69.7	53.0	42.9	66.5	46.1
ResNet101 [27]	63.2	336	40.4	61.1	44.2	36.4	57.7	38.8	42.8	63.2	47.1	38.5	60.1	41.3
ResNeXt101-32x4d [77]	62.8	340	41.9	62.5	45.9	37.5	59.4	40.2	44.0	64.4	48.0	39.2	61.4	41.9
PVT-Medium [69]	63.9	302	42.0	64.4	45.6	39.0	61.6	42.1	44.2	66.0	48.2	40.5	63.1	43.5
Twins-SVT-B [14]	76.3	340	45.2	67.6	49.3	41.5	64.5	44.8	48.0	69.5	52.7	43.0	66.8	46.6
Swin-Small [46]	69.1	- 354 -	46.5	68.7	51.3	42.1	65.8	45.2	48.5	$7\bar{0}.\bar{2}$	53.5	43.3	67.3	46.6
FocalNet-S (SRF)	70.8	356	48.0 (+1.5)	69.9	52.7	42.7	66.7	45.7	48.9 (+0.4)	70.1	53.7	43.6	67.1	47.1
FocalAtt-Small [79]	71.2	401	47.4	69.8	51.9	42.8	66.6	46.1	48.8	70.5	53.6	43.8	67.7	47.2
FocalNet-S (LRF)	72.3	365	48.3 (+0.9)	70.5	53.1	43.1	67.4	46.2	49.3 (+0.5)	70.7	54.2	43.8	67.9	47.4
ResNeXt101-64x4d [77]	102.0	493	42.8	63.8	47.3	38.4	60.6	41.3	44.4	64.9	48.8	39.7	61.9	42.6
PVT-Large[69]	81.0	364	42.9	65.0	46.6	39.5	61.9	42.5	44.5	66.0	48.3	40.7	63.4	43.7
Twins-SVT-L [14]	119.7	474	45.9	-	-	41.6	-	-	-	-	-	-	-	-
Swin-Base [46]	107.1	- 497 -	46.9	69.2	51.6	42.3	66.0	45.5	48.5	69.8	53.2	43.4	66.8	46.9
FocalNet-B (SRF)	109.4	496	48.8 (+1.9)	70.7	53.5	43.3	67.5	46.5	49.6 (+1.1)	70.6	54.1	44.1	68.0	47.2
FocalAtt-Base [79]	110.0	533	47.8	70.2	52.5	43.2	67.3	46.5	49.0	70.1	53.6	43.7	67.6	47.0
FocalNet-B (LRF)	111.4	507	49.0 (+1.2)	70.9	53.9	43.5	67.9	46.7	49.8 (+0.8)	70.9	54.6	44.1	68.2	47.2

Table 5: COCO object detection and instance segmentation results with Mask R-CNN [26].

Method	Backbone	#Param.	FLOPs	AP^b	AP_{50}^b	AP_{75}^b
	R-50 [27]	82.0	739	46.3	64.3	50.5
	DW-Net-T [25]	82.0	730	49.9	68.6	54.3
C. Mask R-CNN [1]	Swin-T [46]	85.6	742	50.5	69.3	54.9
	FocalNet-T (SRF)	86.4	746	51.5	70.1	55.8
	FocalAtt-T [79]	86.7	770	51.5	70.6	55.9
	FocalNet-T (LRF)	87.1	751	51.5	70.3	56.0
	R-50 [27]	106.1	166	44.5	63.4	48.2
	Swin-T [46]	109.7	172	47.9	67.3	52.3
Sparse R-CNN [55]	FocalNet-T (SRF)	110.5	172	49.6	69.1	54.2
	FocalAtt-T [79]	110.8	196	49.0	69.1	53.2
	FocalNet-T (LRF)	111.2	178	49.9	69.6	54.4
	R-50 [27]	32.1	205	43.5	61.9	47.0
	Swin-T [46]	35.7	212	47.2	66.5	51.3
ATSS [88]	FocalNet-T (SRF)	36.5	215	49.2	68.1	54.2
	FocalAtt-T [79]	36.8	239	49.5	68.8	53.9
	FocalNet-T (LRF)	37.2	220	49.6	68.7	54.5

Backbone	Crop Size	#Param.	FLOPs	mIoU	+MS
ResNet-101 [27]	512	86	1029	44.9	-
Twins-SVT-L [14]	512	133	-	48.8	50.2
DW-Net-T [25]	512	56	928	45.5	-
DW-Net-B [25]	512	132	924	48.3	-
Swin-T [46]	512	60	941	44.5	45.8
FocalNet-T (SRF)	512	61	944	46.5	47.2
FocalAtt-T [79]	512	62	998	45.8	47.0
FocalNet-T (LRF)	512	61	949	46.8	47.8
Swin-S [46]	512	81	1038	47.6	49.5
FocalNet-S (SRF)	512	83	1035	49.3	50.1
FocalAtt-S [79]	512	85	1130	48.0	50.0
FocalNet-S (LRF)	512	84	1044	49.1	50.1
Swin-B [46]	512	121	1188	48.1	49.7
FocalNet-B (SRF)	512	124	1180	50.2	51.1
FocalAtt-B [79]	512	126	1354	49.0	50.5
FocalNet-B (LRF)	512	126	1192	50.5	51.4
Table 7:	Semanti	c seg	gment	ation	01

Table 6: A comparison of models with different object detection methods, trained using the $3 \times$ schedule.

Table 7: Semantic segmentation on ADE20K [95]. All models are trained with UperNet [75]. MS means multi-scale evaluation.

and cost much less FLOPs. For instance segmentation, we observe the similar trend as that of object detection for FocalNets. To further verify the generality of FocalNets, we train three detection models, Cascade Mask R-CNN [1], Sparse RCNN [55] and ATSS [88] with FocalNet-T as the backbone. We train all models with $3\times$ schedule, and report the box mAPs in Table 6. As we can see, FocalNets bring clear gains to all three detection methods over the previous SoTA methods.

Semantic segmentation. We benchmark FocalNets on semantic segmentation, a dense prediction task that requires fine-grained understanding and long-range interactions. We use ADE20K [95] for our experiments and follow [46] to use UperNet [75] as the segmentation method. With FocalNet-T/S/B trained on ImageNet-1K as the backbones, we train UperNet for 160k iterations with input resolution 512×512 and batch size 16. For comparisons, we report both single- and multi-scale (MS) mIoU. Table 7 shows the results with different backbones. FocalNet outperforms Swin and Focal Transformer significantly under all settings. Even for the base models, FocalNet (SRF) exceeds Swin Transformer by 2.1 and 1.4 at single- and multi-scale, respectively. Compared with Focal Transformer, FocalNets outperform Focal Transformer, with a larger gain than that of Swin Transformer, and consume much less FLOPs. These results demonstrate the superiority of FocalNets on the pixel-level dense prediction tasks, in addition to the instance-level object detection task.

Given the superior results for FocalNets on segmentation tasks shown in Table 7, we further investigate its effectiveness while scaling up. Particularly, to fairly compare with Swin-L pretrained on ImageNet-22K with 384×384 , we also pretrain our FocalNet-L on ImageNet-22K with 384×384 with 3 focal levels and kernel sizes [3, 5, 7]. We use Mask2former [12] for semantic segmentation on ADE20K and panoptic segmentation on COCO. As shown in Table 8, FocalNet-L achieves superior performance to

Backbone	Method	#Param	mIoU	+MS
HRNet-w48 [54]	OCRNet [85]	71M	45.7	-
ResNeSt-200 [86]	DLab.v3+ [6]	88M	48.4	-
Swin-B [46]	UperNet [75]	121M	48.1	49.7
Twins-SVT-L [14]	UperNet [75]	133M	48.8	50.2
MiT-B5 [76]	SegFormer [76]	85M	51.0	51.8
ViT-L/16 [†] [19]	SETR [94]	308M	50.3	-
Swin-L [†] [46]	UperNet [75]	234M	52.1	53.5
ViT-L/16 [†] [19]	Segmenter [53]	334M	51.8	53.6
Swin-L [†] [46]	K-Net [89]	-	-	54.3
Swin-L [†] [46]	PatchDiverse [21]	234M	53.1	54.4
VOLO-D5 [84]	UperNet [75]	-	-	54.3
Focal-L [†]	UperNet [75]	240M	54.0	55.4
CSwin-L [†]	UperNet [75]	208M	54.0	55.7
BEIT-L [†]	UperNet [75]	441M	56.7	57.0
Swinv2-G [‡] [45]	UperNet [75]	>3.0B	59.1	-
ViT-Adapter-L [†] [11]	Mask2Former [12]	568M	58.3	59.0
Swin-L [†]	Mask2Former [12]	216M	56.4	57.7
Swin-L-FaPN [†]	Mask2Former [12]	-	56.1	57.3
Swin-L-SeMask [†] [33]	Mask2Former [12]	-	57.0	58.2
FocalNet-L [†] (Ours)	Mask2Former [12]	218M	57.3	58.5

Backbone	Method	#Param.	PQ	AP	mIoU
ResNet-50 [27]	DETR [3]	-	43.4	-	-
ResNet-50 [27]	K-Net [89]	-	47.1	-	-
ResNet-50 [27]	Panoptic SegFormer [40]	47M	50.0	-	-
ResNet-50 [27]	Mask2Former [12]	44M	51.9	41.7	62.4
PVTv2-B5 [70]	Panoptic SegFormer [40]	101M	54.1	-	-
Swin-T [46]	MaskFormer [13]	42M	47.7	33.6	60.4
Swin-B [46]	MaskFormer [13]	102M	51.1	37.8	62.6
Swin-T [46]	Mask2Former [12]	47M	53.2	43.3	63.2
Swin-B [46]	Mask2Former [12]	107M	55.1	45.2	65.1
Swin-L† [46]	MaskFormer [13]	212M	52.7	40.1	64.8
Swin-L† [46]	Panoptic SegFormer [40]	-	55.8	-	-
Swin-L† [46]	Mask2Former [13] (200 queries)	216M	57.8	48.6	67.4
Focal-L [†] (Ours)	Mask2Former [13] (200 queries)	226M	57.9	48.4	67.3

Table 8: Systematic comparisons of semantic segmentation on ADE20K validation set. [†] indicates pretraining with ImageNet-22K and [‡] means using extra data additionally. Table 9: Panoptic segmentation on COCO [42]. † means pretraining with ImageNet-22K. All models evaluated on minival with single-scale. PQ, AP and mIoU are three metrics for measuring the panoptic segmentation, instance segmentation and semantic segmentation, respectively.

Model	Formula	#Param.	FLOPs	Throughput	Top-1
FocalNet-T (LRF)	$oldsymbol{y}_i = q(oldsymbol{x}_i) \odot h(\sum_{\ell=1}^{L+1} oldsymbol{g}_i^\ell \cdot oldsymbol{z}_i^\ell)$	28.6	4.49	696	82.3
\rightarrow Depth-width ConvNet	$\boldsymbol{y}_i = q(GeLU(h(\boldsymbol{z}_i^L)))$	28.6	4.47	738	81.6 (-0.7)
$\begin{array}{l} \rightarrow \mbox{Pooling Aggregator} \\ \rightarrow \mbox{Global Pooling Aggregator} \end{array}$	$\begin{array}{l} \boldsymbol{y}_i = q(\boldsymbol{x}_i) \odot h(\sum_{\ell=1}^{L+1} \boldsymbol{g}_i^\ell \cdot Avg\text{-}Pool(\boldsymbol{z}_i^{\ell-1})) \\ \boldsymbol{y}_i = q(\boldsymbol{x}_i) \odot h(\boldsymbol{g}_i \cdot Avg\text{-}Pool(f_z(X))) \end{array}$	28.3 28.3	4.37 4.36	676 883	80.5 (-1.8) 75.7 (-6.7)
\rightarrow Multi-scale Self-Attention (QKV later)	$\begin{array}{l} \boldsymbol{y}_i = MHSA(\boldsymbol{x}_i, \boldsymbol{z}_i^1,, \boldsymbol{z}_i^{L+1}), f_z, q, h = Identity(\cdot) \\ \boldsymbol{y}_i = MHSA(\boldsymbol{x}_i, \boldsymbol{z}_i^1,, \boldsymbol{z}_i^{L+1}), f_z, q, h = Identity(\cdot) \\ \boldsymbol{y}_i = MHSA(\boldsymbol{x}_i, \mathcal{N}(\boldsymbol{x}_i)), \mathcal{N}(\boldsymbol{x}_i) = 7 \times 7 - 1 \end{array}$	28.6 28.6 28.3	4.61 7.26 4.49	456 448 103	81.5 (-0.8) 80.8 (-1.5) 81.5 (-0.8)

Table 10: Performance for different FocalNet model variants.

Swin-L with similar model size and same pretraining data. We note that the methods in gray font like Swinv2-G and ViT-Adapter-L achieve better performance but use much more parameters and training data. We leave the further scaling-up of our FocalNets as future work. In Table 9, we compare different models for panoptic segmentation on COCO with 133 categories. Our FocalNet-L slightly outperforms Swin-L on PQ, rendering a new state-of-the-art for panoptic segmentation. These results clearly demonstrate the effectiveness of our FocalNets for various segmentation tasks.

4.3 Network Inspection

Model Variants. We compare in Table 10 six different model variants derived from FocalNet.

- **Depth-wise ConvNet.** It feeds the feature vectors at the top level *L* to a two-layer MLP. The resultant model is close to DW-Net [25]. Although it can achieve 81.6%, surpassing Swin (81.3%), it underperforms FocalNet by 0.7%. FocalNet uses depth-wise convolutions as a component but differently for aggregating contexts, which is then used to modulate each individual tokens.
- **Pooling Aggregator.** It replaces the depth-wise convolution module with average pooling, and is similar to MetaFormer [83] in terms of token aggregation. Average pooling has slightly lower complexity but leads to a significant drop of accuracy by 1.8%. Compared with depth-wise convolution, pooling is permutation-invariant and thus incapable of capturing visual structures.
- Global Pooling Aggregator. It removes local aggregations at all levels and only keeps the global one (\mathbf{Z}^{L+1}). This variant resembles SENet [32]. It turns out that global context alone is insufficient for visual modeling, leading to a significant 6.7% drop.
- **Multi-scale Self-Attention.** Given the summarized tokens at different levels, a straightforward way to combine them is performing a SA among all of them. We have developed two SA methods: computing q, k, v before and after aggregation, respectively. Both methods result in visible performance drop and increase the run time latency, compared to FocalNet.
- **Sliding-window Self-Attention.** Finally, we apply a sliding-window SA for each visual token within a window. Since it involves dense interactions for each fine-grained tokens, the time and memory cost explodes, and the performance is worse than FocalNet.

Model	FLOPs	Throughput	Top-1	AP^b	AP^m
FocalNet-T (LRF)	4.48	696	82.3	46.2	41.6
Additive	4.49	670		45.6 (-0.6)	
No global pool Top-only	4.48 4.49	683 698		45.8 (-0.4) 45.7 (-0.5)	
No gating	4.48	707	81.9 (-0.4)	45.6 (-0.6)	41.1 (-0.5)

Levels (Kernels)	Receptive Field	#Param.	FLOPs	Throughput	Top-1
2 (3-5) 3 (3-5-7)	7	28.4 28.6	4.41 4.49	743 696	82.1 82.3
$\frac{3(3-3-7)}{0(n/a)}$	0	28.3	4.49	883	75.7
1 (3)	3	28.3	4.37	815	82.0
4 (3-5-7-9)	21	29.0	4.59	592	82.2
1 (13)	13	28.8	4.59	661	81.9

Table 11: Component analysis for focal modulation. Four separate changes are made to the original FocalNet. Throughput is reported on image classification. All variants have almost the same size (28.6M) as the default model.

Table 12: Model performance with number of focal levels *L*. "Receptive Field" refers to effective receptive field at the top level regardless of the global average pooling.

Component Analysis. Here we ablate FocalNet to study the relative contribution of each component. The result is reported in Table 11, where we investigate the impact of the following model architecture changes on model performance:

- **Replacing Multiplication with Addition**: we change the element-wise multiplication to addition in Eq. (6), which converts the modulator into a bias term. This leads to 0.7% accuracy drop, which indicates that element-wise multiplication is a more powerful way of modulation than addition.
- No Global Aggregation: we remove the top global average pooling in focal modulation. It hurts the performance by 0.3%. Even though the hierarchical aggregation already covers a relatively large receptive field, global information (\mathbf{Z}^{L+1}) is still useful for capturing global context.
- **Top-only Aggregation**: Instead of aggregating the feature maps from all focal levels, we only use the top level map. In this case, the features at lower levels that are more "local" and "fine-grained" are completely discarded. This change leads to 0.4% performance drop, which verifies our hypothesis that features at different levels and spatial scopes compensate each other.
- None-gating Aggregation: We remove the gating mechanism when aggregating the multiple levels of feature maps. This causes 0.4% drop. As we discussed earlier, the dependencies between visual token (query) and its surroundings differ based on the query content. The proposed gating mechanism helps the model to *adaptively* learn where and how much to gather.

In Table 12, we study the effect of varying the focal level (*i.e.* the number of depth-wise convolution layers L). In our experiments reported above, the results show that large receptive field in general achieves better performance (LRF *v.s.* SRF). Here, we investigate by further altering L. In additional to setting L = 2 and 3, we also try L = 0, L = 1, and L = 4. Accordingly, increasing L brings slight improvement and finally reaches a plateau. Surprisingly, a single level with kernel size 3 can already obtain a decent performance. When we increase the single-level kernel size from 3 to 13, there is a slight 0.1% drop, and a 0.4% gap to the one with three levels but same size of receptive field (second row). This indicates that simply increasing the receptive field does not necessarily improve the performance, and a hierarchical aggregation for both fine- and coarse-grained contexts is crucial.

At last, we study whether our focal modulation can fit the monolithic architectures like ViTs. We replace all SA modules in ViTs with focal modulation to construct monolithic FocalNet-T/S/B. We use patch size 16 and three focal levels with kernel sizes 3,5 and 7, so that the effective receptive field is close to the global SA in ViT. As shown in Table 13, FocalNets consistently outperform ViTs, with comparable FLOPs and inference speed.

Model	Dim	#Param.	FLOPs	Th. (imgs/s)	Top-1
ViT-T/16	192	5.7	1.3	2834	72.2
FocalNet-T/16	192	5.9	1.1	2334	74.1 (+1.9)
ViT-S/16	384	22.1	4.6	1060	79.9
FocalNet-S/16	384	22.4	4.3	920	80.9 (+1.0)
ViT-B/16	768	86.6	17.6	330	81.8
FocalNet-B/16	768	87.2	16.9	300	82.4 (+0.6)

Table 13: Comparisons between FocalNet and ViT both with monolithic architectures.

5 Conclusion

We have proposed *focal modulation*, a new mechanism that enables input-dependent token interactions for visual modeling. It consists of a hierarchical contextualization to gather for each query token its contexts from short- to long-ranges, a gated aggregation to adaptively gather contexts based on the query content, followed by a simple modulation. With *focal modulation*, we built a series of simple attention-free Focal Modulation Networks (FocalNets). Extensive experiments show that FocalNets significantly outperform the SoTA SA counterparts (*e.g.*, Swin and Focal Transformer) with similar time-/memory-cost on the tasks of image classification, object detection and semantic segmentation.

References

- Zhaowei Cai and Nuno Vasconcelos. Cascade r-cnn: Delving into high quality object detection. In Proceedings of the IEEE conference on computer vision and pattern recognition, pages 6154–6162, 2018.
- [2] Yue Cao, Jiarui Xu, Stephen Lin, Fangyun Wei, and Han Hu. Gcnet: Non-local networks meet squeezeexcitation networks and beyond. In *Proceedings of the IEEE/CVF International Conference on Computer Vision Workshops*, pages 0–0, 2019.
- [3] Nicolas Carion, Francisco Massa, Gabriel Synnaeve, Nicolas Usunier, Alexander Kirillov, and Sergey Zagoruyko. End-to-end object detection with transformers. In *European Conference on Computer Vision*, pages 213–229. Springer, 2020.
- [4] Shuning Chang, Pichao Wang, Fan Wang, Hao Li, and Jiashi Feng. Augmented transformer with adaptive graph for temporal action proposal generation. *arXiv preprint arXiv:2103.16024*, 2021.
- [5] Chun-Fu Chen, Quanfu Fan, and Rameswar Panda. Crossvit: Cross-attention multi-scale vision transformer for image classification, 2021.
- [6] Liang-Chieh Chen, Yukun Zhu, George Papandreou, Florian Schroff, and Hartwig Adam. Encoder-decoder with atrous separable convolution for semantic image segmentation. In *Proceedings of the European conference on computer vision (ECCV)*, pages 801–818, 2018.
- [7] Qiang Chen, Qiman Wu, Jian Wang, Qinghao Hu, Tao Hu, Errui Ding, Jian Cheng, and Jingdong Wang. Mixformer: Mixing features across windows and dimensions. In *Proceedings of the IEEE/CVF Conference* on Computer Vision and Pattern Recognition, pages 5249–5259, 2022.
- [8] Shoufa Chen, Enze Xie, Chongjian Ge, Ding Liang, and Ping Luo. CycleMLP: A mlp-like architecture for dense prediction. *arXiv preprint arXiv:2107.10224*, 2021.
- [9] Xin Chen, Bin Yan, Jiawen Zhu, Dong Wang, Xiaoyun Yang, and Huchuan Lu. Transformer tracking. arXiv preprint arXiv:2103.15436, 2021.
- [10] Yinpeng Chen, Xiyang Dai, Mengchen Liu, Dongdong Chen, Lu Yuan, and Zicheng Liu. Dynamic convolution: Attention over convolution kernels. In *Proceedings of the IEEE/CVF Conference on Computer Vision and Pattern Recognition*, pages 11030–11039, 2020.
- [11] Zhe Chen, Yuchen Duan, Wenhai Wang, Junjun He, Tong Lu, Jifeng Dai, and Yu Qiao. Vision transformer adapter for dense predictions. *arXiv preprint arXiv:2205.08534*, 2022.
- [12] Bowen Cheng, Ishan Misra, Alexander G Schwing, Alexander Kirillov, and Rohit Girdhar. Maskedattention mask transformer for universal image segmentation. *arXiv preprint arXiv:2112.01527*, 2021.
- [13] Bowen Cheng, Alex Schwing, and Alexander Kirillov. Per-pixel classification is not all you need for semantic segmentation. *Advances in Neural Information Processing Systems*, 34, 2021.
- [14] Xiangxiang Chu, Zhi Tian, Yuqing Wang, Bo Zhang, Haibing Ren, Xiaolin Wei, Huaxia Xia, and Chunhua Shen. Twins: Revisiting spatial attention design in vision transformers. arXiv preprint arXiv:2104.13840, 2021.
- [15] Zhigang Dai, Bolun Cai, Yugeng Lin, and Junying Chen. Up-detr: Unsupervised pre-training for object detection with transformers. *arXiv preprint arXiv:2011.09094*, 2020.
- [16] Jia Deng, Wei Dong, Richard Socher, Li-Jia Li, Kai Li, and Li Fei-Fei. Imagenet: A large-scale hierarchical image database. In 2009 IEEE conference on computer vision and pattern recognition, pages 248–255. Ieee, 2009.
- [17] Mingyu Ding, Bin Xiao, Noel Codella, Ping Luo, Jingdong Wang, and Lu Yuan. Davit: Dual attention vision transformers. *arXiv preprint arXiv:2204.03645*, 2022.
- [18] Xiaoyi Dong, Jianmin Bao, Dongdong Chen, Weiming Zhang, Nenghai Yu, Lu Yuan, Dong Chen, and Baining Guo. Cswin transformer: A general vision transformer backbone with cross-shaped windows. arXiv preprint arXiv:2107.00652, 2021.
- [19] Alexey Dosovitskiy, Lucas Beyer, Alexander Kolesnikov, Dirk Weissenborn, Xiaohua Zhai, Thomas Unterthiner, Mostafa Dehghani, Matthias Minderer, Georg Heigold, Sylvain Gelly, et al. An image is worth 16x16 words: Transformers for image recognition at scale. arXiv preprint arXiv:2010.11929, 2020.
- [20] Peng Gao, Jiasen Lu, Hongsheng Li, Roozbeh Mottaghi, and Aniruddha Kembhavi. Container: Context aggregation network. *arXiv preprint arXiv:2106.01401*, 2021.

- [21] Chengyue Gong, Dilin Wang, Meng Li, Vikas Chandra, and Qiang Liu. Vision transformers with patch diversification, 2021.
- [22] Jianyuan Guo, Kai Han, Han Wu, Chang Xu, Yehui Tang, Chunjing Xu, and Yunhe Wang. Cmt: Convolutional neural networks meet vision transformers. arXiv preprint arXiv:2107.06263, 2021.
- [23] Jianyuan Guo, Yehui Tang, Kai Han, Xinghao Chen, Han Wu, Chao Xu, Chang Xu, and Yunhe Wang. Hire-mlp: Vision mlp via hierarchical rearrangement. *arXiv preprint arXiv:2108.13341*, 2021.
- [24] Kai Han, Yunhe Wang, Hanting Chen, Xinghao Chen, Jianyuan Guo, Zhenhua Liu, Yehui Tang, An Xiao, Chunjing Xu, Yixing Xu, et al. A survey on visual transformer. arXiv preprint arXiv:2012.12556, 2020.
- [25] Qi Han, Zejia Fan, Qi Dai, Lei Sun, Ming-Ming Cheng, Jiaying Liu, and Jingdong Wang. Demystifying local vision transformer: Sparse connectivity, weight sharing, and dynamic weight. *arXiv preprint arXiv:2106.04263*, 2021.
- [26] Kaiming He, Georgia Gkioxari, Piotr Dollár, and Ross Girshick. Mask r-cnn. In Proceedings of the IEEE international conference on computer vision, pages 2961–2969, 2017.
- [27] Kaiming He, Xiangyu Zhang, Shaoqing Ren, and Jian Sun. Deep residual learning for image recognition. In Proceedings of the IEEE conference on computer vision and pattern recognition, pages 770–778, 2016.
- [28] Dan Hendrycks and Kevin Gimpel. Gaussian error linear units (gelus). arXiv preprint arXiv:1606.08415, 2016.
- [29] Qibin Hou, Zihang Jiang, Li Yuan, Ming-Ming Cheng, Shuicheng Yan, and Jiashi Feng. Vision permutator: A permutable mlp-like architecture for visual recognition. *arXiv preprint arXiv:2106.12368*, 2021.
- [30] Andrew G Howard, Menglong Zhu, Bo Chen, Dmitry Kalenichenko, Weijun Wang, Tobias Weyand, Marco Andreetto, and Hartwig Adam. Mobilenets: Efficient convolutional neural networks for mobile vision applications. arXiv preprint arXiv:1704.04861, 2017.
- [31] Han Hu, Zheng Zhang, Zhenda Xie, and Stephen Lin. Local relation networks for image recognition. In Proceedings of the IEEE/CVF International Conference on Computer Vision, pages 3464–3473, 2019.
- [32] Jie Hu, Li Shen, and Gang Sun. Squeeze-and-excitation networks. In Proceedings of the IEEE conference on computer vision and pattern recognition, pages 7132–7141, 2018.
- [33] Jitesh Jain, Anukriti Singh, Nikita Orlov, Zilong Huang, Jiachen Li, Steven Walton, and Humphrey Shi. Semask: Semantically masked transformers for semantic segmentation. arXiv preprint arXiv:2112.12782, 2021.
- [34] Salman Khan, Muzammal Naseer, Munawar Hayat, Syed Waqas Zamir, Fahad Shahbaz Khan, and Mubarak Shah. Transformers in vision: A survey. *arXiv preprint arXiv:2101.01169*, 2021.
- [35] Youngwan Lee, Jonghee Kim, Jeffrey Willette, and Sung Ju Hwang. Mpvit: Multi-path vision transformer for dense prediction. In *Proceedings of the IEEE/CVF Conference on Computer Vision and Pattern Recognition*, pages 7287–7296, 2022.
- [36] Bing Li, Cheng Zheng, Silvio Giancola, and Bernard Ghanem. Sctn: Sparse convolution-transformer network for scene flow estimation. *arXiv preprint arXiv:2105.04447*, 2021.
- [37] Duo Li, Jie Hu, Changhu Wang, Xiangtai Li, Qi She, Lei Zhu, Tong Zhang, and Qifeng Chen. Involution: Inverting the inherence of convolution for visual recognition. In *Proceedings of the IEEE/CVF Conference* on Computer Vision and Pattern Recognition, pages 12321–12330, 2021.
- [38] Xiangyu Li, Yonghong Hou, Pichao Wang, Zhimin Gao, Mingliang Xu, and Wanqing Li. Trear: Transformer-based rgb-d egocentric action recognition. *arXiv preprint arXiv:2101.03904*, 2021.
- [39] Yawei Li, Kai Zhang, Jiezhang Cao, Radu Timofte, and Luc Van Gool. Localvit: Bringing locality to vision transformers. *arXiv preprint arXiv:2104.05707*, 2021.
- [40] Zhiqi Li, Wenhai Wang, Enze Xie, Zhiding Yu, Anima Anandkumar, Jose M. Alvarez, Tong Lu, and Ping Luo. Panoptic segformer: Delving deeper into panoptic segmentation with transformers, 2021.
- [41] Dongze Lian, Zehao Yu, Xing Sun, and Shenghua Gao. As-mlp: An axial shifted mlp architecture for vision. *arXiv preprint arXiv:2107.08391*, 2021.
- [42] Tsung-Yi Lin, Michael Maire, Serge Belongie, James Hays, Pietro Perona, Deva Ramanan, Piotr Dollár, and C Lawrence Zitnick. Microsoft COCO: Common objects in context. In *ECCV*, 2014.

- [43] Hanxiao Liu, Zihang Dai, David So, and Quoc Le. Pay attention to mlps. Advances in Neural Information Processing Systems, 34, 2021.
- [44] Hanxiao Liu, Zihang Dai, David R So, and Quoc V Le. Pay attention to MLPs. *arXiv preprint arXiv:2105.08050*, 2021.
- [45] Ze Liu, Han Hu, Yutong Lin, Zhuliang Yao, Zhenda Xie, Yixuan Wei, Jia Ning, Yue Cao, Zheng Zhang, Li Dong, et al. Swin transformer v2: Scaling up capacity and resolution. arXiv preprint arXiv:2111.09883, 2021.
- [46] Ze Liu, Yutong Lin, Yue Cao, Han Hu, Yixuan Wei, Zheng Zhang, Stephen Lin, and Baining Guo. Swin transformer: Hierarchical vision transformer using shifted windows. arXiv preprint arXiv:2103.14030, 2021.
- [47] Zhuang Liu, Hanzi Mao, Chao-Yuan Wu, Christoph Feichtenhofer, Trevor Darrell, and Saining Xie. A convnet for the 2020s. arXiv preprint arXiv:2201.03545, 2022.
- [48] Ilya Loshchilov and Frank Hutter. Decoupled weight decay regularization. *arXiv preprint arXiv:1711.05101*, 2017.
- [49] Yuxuan Lou, Fuzhao Xue, Zangwei Zheng, and Yang You. Sparse-mlp: A fully-mlp architecture with conditional computation. arXiv preprint arXiv:2109.02008, 2021.
- [50] Lingchen Meng, Hengduo Li, Bor-Chun Chen, Shiyi Lan, Zuxuan Wu, Yu-Gang Jiang, and Ser-Nam Lim. Adavit: Adaptive vision transformers for efficient image recognition. In *Proceedings of the IEEE/CVF Conference on Computer Vision and Pattern Recognition*, pages 12309–12318, 2022.
- [51] Yongming Rao, Wenliang Zhao, Benlin Liu, Jiwen Lu, Jie Zhou, and Cho-Jui Hsieh. Dynamicvit: Efficient vision transformers with dynamic token sparsification. Advances in neural information processing systems, 34:13937–13949, 2021.
- [52] Karen Simonyan and Andrew Zisserman. Very deep convolutional networks for large-scale image recognition. arXiv preprint arXiv:1409.1556, 2014.
- [53] Robin Strudel, Ricardo Garcia, Ivan Laptev, and Cordelia Schmid. Segmenter: Transformer for semantic segmentation. *arXiv preprint arXiv:2105.05633*, 2021.
- [54] Ke Sun, Bin Xiao, Dong Liu, and Jingdong Wang. Deep high-resolution representation learning for human pose estimation. In CVPR, 2019.
- [55] Peize Sun, Rufeng Zhang, Yi Jiang, Tao Kong, Chenfeng Xu, Wei Zhan, Masayoshi Tomizuka, Lei Li, Zehuan Yuan, Changhu Wang, et al. Sparse r-cnn: End-to-end object detection with learnable proposals. arXiv preprint arXiv:2011.12450, 2020.
- [56] Christian Szegedy, Wei Liu, Yangqing Jia, Pierre Sermanet, Scott Reed, Dragomir Anguelov, Dumitru Erhan, Vincent Vanhoucke, and Andrew Rabinovich. Going deeper with convolutions. In *Proceedings of the IEEE conference on computer vision and pattern recognition*, pages 1–9, 2015.
- [57] Mingxing Tan and Quoc Le. Efficientnet: Rethinking model scaling for convolutional neural networks. In International Conference on Machine Learning, pages 6105–6114. PMLR, 2019.
- [58] Chuanxin Tang, Yucheng Zhao, Guangting Wang, Chong Luo, Wenxuan Xie, and Wenjun Zeng. Sparse mlp for image recognition: Is self-attention really necessary? arXiv preprint arXiv:2109.05422, 2021.
- [59] Yehui Tang, Kai Han, Jianyuan Guo, Chang Xu, Yanxi Li, Chao Xu, and Yunhe Wang. An image patch is a wave: Phase-aware vision mlp. arXiv preprint arXiv:2111.12294, 2021.
- [60] Ilya Tolstikhin, Neil Houlsby, Alexander Kolesnikov, Lucas Beyer, Xiaohua Zhai, Thomas Unterthiner, Jessica Yung, Daniel Keysers, Jakob Uszkoreit, Mario Lucic, et al. MLP-mixer: An all-mlp architecture for vision. arXiv preprint arXiv:2105.01601, 2021.
- [61] Ilya O Tolstikhin, Neil Houlsby, Alexander Kolesnikov, Lucas Beyer, Xiaohua Zhai, Thomas Unterthiner, Jessica Yung, Andreas Steiner, Daniel Keysers, Jakob Uszkoreit, et al. Mlp-mixer: An all-mlp architecture for vision. Advances in Neural Information Processing Systems, 34, 2021.
- [62] Hugo Touvron, Piotr Bojanowski, Mathilde Caron, Matthieu Cord, Alaaeldin El-Nouby, Edouard Grave, Armand Joulin, Gabriel Synnaeve, Jakob Verbeek, and Hervé Jégou. ResMLP: Feedforward networks for image classification with data-efficient training. arXiv preprint arXiv:2105.03404, 2021.

- [63] Hugo Touvron, Matthieu Cord, Matthijs Douze, Francisco Massa, Alexandre Sablayrolles, and Hervé Jégou. Training data-efficient image transformers & distillation through attention. arXiv preprint arXiv:2012.12877, 2020.
- [64] Hugo Touvron, Matthieu Cord, Alaaeldin El-Nouby, Piotr Bojanowski, Armand Joulin, Gabriel Synnaeve, and Hervé Jégou. Augmenting convolutional networks with attention-based aggregation. arXiv preprint arXiv:2112.13692, 2021.
- [65] Ashish Vaswani, Prajit Ramachandran, Aravind Srinivas, Niki Parmar, Blake Hechtman, and Jonathon Shlens. Scaling local self-attention for parameter efficient visual backbones. In *Proceedings of the IEEE/CVF Conference on Computer Vision and Pattern Recognition*, pages 12894–12904, 2021.
- [66] Ashish Vaswani, Noam Shazeer, Niki Parmar, Jakob Uszkoreit, Llion Jones, Aidan N Gomez, Łukasz Kaiser, and Illia Polosukhin. Attention is all you need. In *NeurIPS*, 2017.
- [67] Huiyu Wang, Yukun Zhu, Hartwig Adam, Alan Yuille, and Liang-Chieh Chen. Max-deeplab: End-to-end panoptic segmentation with mask transformers. *arXiv preprint arXiv:2012.00759*, 2020.
- [68] Ning Wang, Wengang Zhou, Jie Wang, and Houqaing Li. Transformer meets tracker: Exploiting temporal context for robust visual tracking. *arXiv preprint arXiv:2103.11681*, 2021.
- [69] Wenhai Wang, Enze Xie, Xiang Li, Deng-Ping Fan, Kaitao Song, Ding Liang, Tong Lu, Ping Luo, and Ling Shao. Pyramid vision transformer: A versatile backbone for dense prediction without convolutions. arXiv preprint arXiv:2102.12122, 2021.
- [70] Wenhai Wang, Enze Xie, Xiang Li, Deng-Ping Fan, Kaitao Song, Ding Liang, Tong Lu, Ping Luo, and Ling Shao. Pvt v2: Improved baselines with pyramid vision transformer. *Computational Visual Media*, 8(3):415–424, 2022.
- [71] Xiaolong Wang, Ross Girshick, Abhinav Gupta, and Kaiming He. Non-local neural networks. In Proceedings of the IEEE conference on computer vision and pattern recognition, pages 7794–7803, 2018.
- [72] Yuqing Wang, Zhaoliang Xu, Xinlong Wang, Chunhua Shen, Baoshan Cheng, Hao Shen, and Huaxia Xia. End-to-end video instance segmentation with transformers. *arXiv preprint arXiv:2011.14503*, 2020.
- [73] Ross Wightman, Hugo Touvron, and Hervé Jégou. Resnet strikes back: An improved training procedure in timm. arXiv preprint arXiv:2110.00476, 2021.
- [74] Haiping Wu, Bin Xiao, Noel Codella, Mengchen Liu, Xiyang Dai, Lu Yuan, and Lei Zhang. Cvt: Introducing convolutions to vision transformers. arXiv preprint arXiv:2103.15808, 2021.
- [75] Tete Xiao, Yingcheng Liu, Bolei Zhou, Yuning Jiang, and Jian Sun. Unified perceptual parsing for scene understanding. In *Proceedings of the European Conference on Computer Vision (ECCV)*, pages 418–434, 2018.
- [76] Enze Xie, Wenhai Wang, Zhiding Yu, Anima Anandkumar, Jose M. Alvarez, and Ping Luo. Segformer: Simple and efficient design for semantic segmentation with transformers, 2021.
- [77] Saining Xie, Ross Girshick, Piotr Dollár, Zhuowen Tu, and Kaiming He. Aggregated residual transformations for deep neural networks. In *Proceedings of the IEEE conference on computer vision and pattern recognition*, pages 1492–1500, 2017.
- [78] Weijian Xu, Yifan Xu, Tyler Chang, and Zhuowen Tu. Co-scale conv-attentional image transformers. In Proceedings of the IEEE/CVF International Conference on Computer Vision, pages 9981–9990, 2021.
- [79] Jianwei Yang, Chunyuan Li, Pengchuan Zhang, Xiyang Dai, Bin Xiao, Lu Yuan, and Jianfeng Gao. Focal self-attention for local-global interactions in vision transformers. arXiv preprint arXiv:2107.00641, 2021.
- [80] Jianwei Yang, Zhile Ren, Chuang Gan, Hongyuan Zhu, and Devi Parikh. Cross-channel communication networks. In Proceedings of the 33rd International Conference on Neural Information Processing Systems, pages 1297–1306, 2019.
- [81] Hongxu Yin, Arash Vahdat, Jose M Alvarez, Arun Mallya, Jan Kautz, and Pavlo Molchanov. A-vit: Adaptive tokens for efficient vision transformer. In *Proceedings of the IEEE/CVF Conference on Computer Vision and Pattern Recognition*, pages 10809–10818, 2022.
- [82] Tan Yu, Xu Li, Yunfeng Cai, Mingming Sun, and Ping Li. S²-MLPv2: Improved spatial-shift mlp architecture for vision. arXiv preprint arXiv:2108.01072, 2021.

- [83] Weihao Yu, Mi Luo, Pan Zhou, Chenyang Si, Yichen Zhou, Xinchao Wang, Jiashi Feng, and Shuicheng Yan. Metaformer is actually what you need for vision. arXiv preprint arXiv:2111.11418, 2021.
- [84] Li Yuan, Qibin Hou, Zihang Jiang, Jiashi Feng, and Shuicheng Yan. Volo: Vision outlooker for visual recognition. arXiv preprint arXiv:2106.13112, 2021.
- [85] Yuhui Yuan, Xilin Chen, and Jingdong Wang. Object-contextual representations for semantic segmentation. arXiv preprint arXiv:1909.11065, 2019.
- [86] Hang Zhang, Chongruo Wu, Zhongyue Zhang, Yi Zhu, Haibin Lin, Zhi Zhang, Yue Sun, Tong He, Jonas Mueller, R Manmatha, et al. Resnest: Split-attention networks. arXiv preprint arXiv:2004.08955, 2020.
- [87] Pengchuan Zhang, Xiyang Dai, Jianwei Yang, Bin Xiao, Lu Yuan, Lei Zhang, and Jianfeng Gao. Multiscale vision longformer: A new vision transformer for high-resolution image encoding. *arXiv preprint arXiv:2103.15358*, 2021.
- [88] Shifeng Zhang, Cheng Chi, Yongqiang Yao, Zhen Lei, and Stan Z Li. Bridging the gap between anchorbased and anchor-free detection via adaptive training sample selection. In *Proceedings of the IEEE/CVF Conference on Computer Vision and Pattern Recognition*, pages 9759–9768, 2020.
- [89] Wenwei Zhang, Jiangmiao Pang, Kai Chen, and Chen Change Loy. K-net: Towards unified image segmentation, 2021.
- [90] Xiangyu Zhang, Xinyu Zhou, Mengxiao Lin, and Jian Sun. Shufflenet: An extremely efficient convolutional neural network for mobile devices. In *Proceedings of the IEEE conference on computer vision and pattern* recognition, pages 6848–6856, 2018.
- [91] Jiaojiao Zhao, Xinyu Li, Chunhui Liu, Shuai Bing, Hao Chen, Cees GM Snoek, and Joseph Tighe. Tuber: Tube-transformer for action detection. arXiv preprint arXiv:2104.00969, 2021.
- [92] Huangjie Zheng, Pengcheng He, Weizhu Chen, and Mingyuan Zhou. Mixing and shifting: Exploiting global and local dependencies in vision mlps. *arXiv preprint arXiv:2202.06510*, 2022.
- [93] Minghang Zheng, Peng Gao, Xiaogang Wang, Hongsheng Li, and Hao Dong. End-to-end object detection with adaptive clustering transformer. *arXiv preprint arXiv:2011.09315*, 2020.
- [94] Sixiao Zheng, Jiachen Lu, Hengshuang Zhao, Xiatian Zhu, Zekun Luo, Yabiao Wang, Yanwei Fu, Jianfeng Feng, Tao Xiang, Philip HS Torr, et al. Rethinking semantic segmentation from a sequence-to-sequence perspective with transformers. arXiv preprint arXiv:2012.15840, 2020.
- [95] Bolei Zhou, Hang Zhao, Xavier Puig, Sanja Fidler, Adela Barriuso, and Antonio Torralba. Scene parsing through ade20k dataset. In *Proceedings of the IEEE conference on computer vision and pattern recognition*, pages 633–641, 2017.
- [96] Daquan Zhou, Yujun Shi, Bingyi Kang, Weihao Yu, Zihang Jiang, Yuan Li, Xiaojie Jin, Qibin Hou, and Jiashi Feng. Refiner: Refining self-attention for vision transformers. arXiv preprint arXiv:2106.03714, 2021.
- [97] Xizhou Zhu, Weijie Su, Lewei Lu, Bin Li, Xiaogang Wang, and Jifeng Dai. Deformable detr: Deformable transformers for end-to-end object detection. *arXiv preprint arXiv:2010.04159*, 2020.