FinRL-Meta: Market Environments and Benchmarks for Data-Driven Financial Reinforcement Learning

 Xiao-Yang Liu^{1*}, Ziyi Xia^{1*}, Jingyang Rui², Jiechao Gao³, Hongyang Yang¹, Ming Zhu⁴, Christina Dan Wang^{5†}, Zhaoran Wang⁶, Jian Guo^{7†}
¹Columbia University; ²The University of Hongkong; ³University of Virginia; ⁴SIAT CAS; ⁵New York University (Shanghai); ⁶Northwestern University; ⁷IDEA Research, International Digital Economy Academy
{x12427, zx2325, hy2500}@columbia.edu, christina.wang@nyu.edu, zhaoranwang@northwestern.edu, guojian@idea.edu.cn

Abstract

Finance is a particularly challenging playground for deep reinforcement learning. However, establishing high-quality market environments and benchmarks for financial reinforcement learning is challenging due to three major factors, namely, low signal-to-noise ratio of financial data, survivorship bias of historical data, and backtesting overfitting. In this paper, we present an openly accessible FinRL-Meta library that has been actively maintained by the AI4Finance community. First, following a DataOps paradigm, we will provide hundreds of market environments through an automatic data curation pipeline that processes dynamic datasets from real-world markets into gym-style market environments. Second, we reproduce popular papers as stepping stones for users to design new trading strategies. We also deploy the library on cloud platforms so that users can visualize their own results and assess the relative performance via community-wise competitions. Third, FinRL-Meta provides tens of Jupyter/Python demos organized into a curriculum and a documentation website to serve the rapidly growing community. FinRL-Meta is available at: https://github.com/AI4Finance-Foundation/FinRL-Meta

1 Introduction

Finance is a particularly challenging playground for deep reinforcement learning (DRL) [1, 2], including investigating market fragility [3], designing profitable strategies [4, 5], [6], and assessing portfolio risk [7], [8]. However, establishing near-real market environments and benchmarks on financial reinforcement learning are difficult due to three major factors, namely, low signal-to-noise ratio (SNR) of financial data, survivorship bias of historical data, and backtesting overfitting. Such a *simulation-to-reality gap* [9, 10] degrades the performance of DRL strategies in real markets. Therefore, high-quality market environments and benchmarks are crucial for the research and industrialization of data-driven financial reinforcement learning.

Existing works have applied various DRL algorithms in financial applications [7, 11, 12, 13]. Many of them have reported better trading performance in terms of cumulative return and Sharpe ratio. Several recent works [7, 14, 12, 15] showed the great potential of DRL-based market simulators. However, these works are difficult to reproduce. The FinRL library [16, 11] provided an open-source framework for financial reinforcement learning. However, it focused on the reproducibility of backtesting performance by providing several market environments. A workshop version of

36th Conference on Neural Information Processing Systems (NeurIPS 2022).

^{*}Equal contribution.

[†]Corresponding authors.

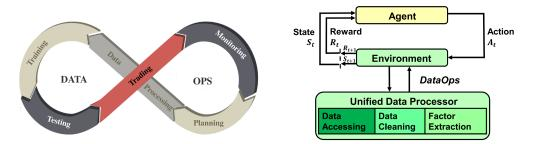


Figure 1: DataOps paradigm (left) and data-driven financial reinforcement learning (right).

FinRL-Meta [17] provided data processors to access and clean unstructured market data, but it did not provide benchmarks back then.

The DataOps paradigm [18, 19, 20] refers to a set of practices, processes, and technologies that combines automated data engineering and agile development [20]. It helps reduce the cycle time of data engineering and improve data quality. To deal with financial big data (usually unstructured), we follow the DataOps paradigm and implement an automatic pipeline in Fig. 1(left): task planning, data processing, training-testing-trading, and monitoring agents' performance. Through this pipeline, we are able to continuously produce DRL benchmarks on dynamic market datasets.

In this paper, we present an openly accessible FinRL-Meta library that has been actively maintained by the AI4Finance community. We aim to create an infrastructure to enable real-time paper trading and facilitate the real-world adoption of financial reinforcement learning. This is relevant to the broader RL research community since it provides a rare case of a task that can be tested against real-world performance without major investment, while robotics requires simulation or expensive equipment and games are available in simulations.

Fig. [](right) shows an overview of data-driven financial reinforcement learning. First, following a DataOps paradigm [18, [19, 20]], we provide hundreds of market environments through an automatic data curation pipeline that collects dynamic datasets from real-world markets and processes them into standard gym-style market environments. Second, we reproduce popular papers as benchmarks, including high-frequency stock trading, cryptocurrency trading and stock portfolio allocation, serving as stepping stones for users to design new strategies. With the help of the data curation pipeline, we hold our benchmarks on cloud platforms so that users can visualize their own results and assess the relative performance via community-wise competitions. Third, FinRL-Meta provides dozens of Jupyter/Python demos as educational materials, organized in a curriculum, and a documentation website to serve the rapidly growing community.

The remainder of this paper is organized as follows. Section 2 reviews existing works. Section 3 describes challenges and presents an overview of our FinRL-Meta framework. Section 4 describes how we process data into market environments. In Section 5, we benchmark popular DRL papers. Finally, we conclude this paper in Section 6.

2 Related Works

We review DataOps practices and existing works on data-driven reinforcement learning.

DataOps practices: DataOps [20, 19, 18] applies the ideas of lean development and DevOps to the data science field. DataOps practices have been developed in companies and organizations to improve the quality and efficiency of data analytics [19]. These implementations consolidate various data sources, unify and automate the pipeline of data analytics, including data accessing, cleaning, analysis, and visualization.

However, the DataOps methodology has not been applied to financial reinforcement learning researches. Most researchers access data, clean data, and extract technical indicators (features) in a case-by-case manner, which involves heavy manual work and may not guarantee the data quality.

Data-driven reinforcement learning: Environments are crucial for training DRL agents []].

Key components	Attributes			
	Balance $b_t \in \mathbb{R}_+$; Shares $\boldsymbol{h}_t \in \mathbb{Z}_+^n$			
State	Opening/high/low/close price $oldsymbol{o}_t, oldsymbol{h}_t, oldsymbol{l}_t, oldsymbol{p}_t \in \mathbb{R}^n_+$			
	Trading volume $\boldsymbol{v}_t \in \mathbb{R}^n_+$			
	Fundamental indicators; Technical indicators			
	Social data; Sentiment data			
	Alpha and beta signals; Smart beta indexes, etc.			
Action	Buy/Sell/Hold			
	Short/Long			
	Portfolio weights			
Reward	Change of portfolio value			
	Portfolio log-return			
	Sharpe ratio			
Environments	Dow-30, S&P-500, NASDAQ-100			
	Cryptocurrencies			
	Foreign currency and exchange			
	Futures; Options; ETFs; Forex			
	CN securities; US securities			
	Paper trading; Live Trading			

Table 1: List of state space, action space, and reward function.

- **OpenAI gym** [21] provides standardized environments for a collection of benchmark problems that expose a common interface, which is widely supported by many libraries [22, 23, 24]. Three trading environments, TradingEnv, ForexEnv, and StocksEnv, are included to support stock and FOREX markets. However, it has not been updated for years.
- **D4RL** [25] introduces the idea of *datasets for deep data-driven reinforcement learning* (D4RL). It provides benchmarks in offline RL. However, D4RL does not provide financial environments.
- **FinRL** [16, 11] is an open-source library that builds a full pipeline for financial reinforcement learning. It contains three market environments, i.e., stock trading, portfolio allocation, crypto trading, and two data sources, i.e., Yahoo Finance and WRDS. However, those market environments of FinRL cannot meet the community's growing demands.
- NeoRL [26] collected offline RL environments for four areas, CityLearn [27], FinRL [16, 11], Industrial Benchmark [28], and MuJoCo [29], where each area contains several gym-style environments. Regarding financial aspects, it directly imports market environments from FinRL.

Benchmarks of financial reinforcement learning: Many researches applied DRL algorithms in quantitative finance [4, 5, 6, 30, 14, 31] by building their own market environments. Despite the abovementioned open-source libraries that provide some useful environments, there are no established benchmarks yet. On the other hand, the data accessing, cleaning and factor extraction processes are usually limited to data sources like Yahoo Finance and Wharton Research Data Services (WRDS).

3 Financial Reinforcement Learning and FinRL-Meta Framework

We describe financial reinforcement learning and its challenges, then provide an overview of our FinRL-Meta framework.

3.1 Financial Reinforcement Learning and Challenges

Assuming full observability, we model a trading task as a Markov Decision Process (MDP) with five tuples [I] ($S, A, \mathbb{P}, r, \gamma$), where S and A denote the state space and action space, respectively, $\mathbb{P}(s'|s, a)$ is the transition probability of an unknown environment, r(s, a, s') is a reward function, and $\gamma \in (0, 1]$ is a discount factor. A trading agent learns a policy $\pi(s_t|a_t)$ that maximizes the discounted cumulative return $R = \sum_{t=0}^{T} \gamma^t r(s_t, a_t, s_{t+1})$ over a trading period t = 0, 1, ..., T. Detailed modelling can be found in [4]

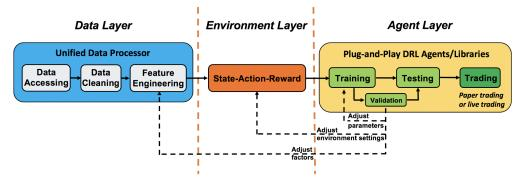


Figure 2: Overview of FinRL-Meta framework.

The historical dataset before time t = 0 is used to train the trading agent. Note that we process the dataset into a market environment, following the *de facto* standard of OpenAI gym [21]. In Table [1, we list the state space, action space, and reward function.

- State $s \in S$: A state represents an agent's perception of a market situation, which may include balance, shares, OHLCV values, technical indicators, social data, sentiment data, etc.
- Action *a* ∈ *A*: An action is taken from the allowed action set at a state. Actions may vary for different trading tasks, e.g., for stock trading, the actions are the number of shares to buy/sell for each stock, while for portfolio allocation, the actions are the allocation weights of the capital.
- **Reward** r(s, a, s'): Reward is an incentive mechanism for an agent to learn a better policy. Several common reward functions are provided: 1). Change of portfolio value r(s, a, s') = v' v, where v' and v are portfolio values at state s' and s, respectively; 2). Portfolio log return $r(s, a, s') = \log(v'/v)$; and 3). Sharpe ratio [32] defined in Section [5.1]

The above full observability assumption can be extended to partial observation (the underlying states cannot be directly observed), i.e., partially observable Markov Decision Process (POMDP). A POMDP model utilizes a Hidden Markov Model (HMM) [33] to model a time series that is caused by a sequence of unobservable states. Considering the noisy financial data, it is natural to assume that a trading agent cannot directly observe market states. Studies suggested that the POMDP model can be solved by using recurrent neural networks, e.g., an off-policy Recurrent Deterministic Policy Gradient (RDPG) algorithm [34], and a long short-term memory (LSTM) network that encodes partial observations into a state of a reinforcement learning algorithm [35].

Training and testing environments based on historical data may not simulate real markets accurately due to the *simulation-to-reality gap* [9, 10], and thus a trained agent cannot be directly deployed in real-world markets. We summarize three major factors for the *simulation-to-reality gap* in financial reinforcement learning as follows:

- Low signal-to-noise ratio (SNR) of financial data: Data from different sources may contain large noise [36] such as random noise, outliers, etc. It is challenging to identify alpha signals or build smart beta indexes using noisy datasets.
- Survivorship bias of historical market data: Survivorship bias is caused by a tendency to focusing on existing stocks and funds without consideration of those that are delisted [37]. It could lead to an overestimation of stocks and funds, which will mislead the agent.
- **Backtesting overfitting**: Existing research mainly report backtesting results. It is highly possible that authors are tempted to tune hyper-parameters and retrain the agent multiple times ³ to obtain better backtesting results, resulting in model overfitting [38, 39].

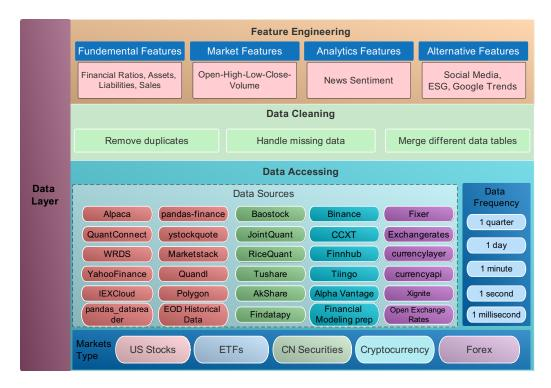


Figure 3: Data layer of FinRL-Meta.

3.2 Overview of FinRL-Meta

FinRL-Meta builds a universe of market environments for data-driven financial reinforcement learning. FinRL-Meta follows the *de facto* standard of OpenAI Gym [21] and the *lean principle* of software development. It has the following unique features.

Layer structure and extensibility: As shown in Fig. 2, we adopt a layered structure that consists of three layers, data layer, environment layer, and agent layer. Layers interact through end-to-end interfaces, achieving high extensibility. For updates and substitutes inside a layer, this structure minimizes the impact on the whole system. Moreover, the layer structure allows easy extension of user-defined functions and fast updating of algorithms with high performance.

Training-testing-trading pipeline: We employ a training-testing-trading pipeline that the DRL approach follows a standard end-to-end pipeline. The DRL agent is first trained in a training environment and then fined-tuned (adjusting hyperparameters) in a validation environment. Then the validated agent is tested on historical datasets (backtesting). Finally, the tested agent will be deployed in paper trading or live trading markets. Refer to Appx **E** for more details.

Plug-and-play mode: In the above training-testing-trading pipeline, a DRL agent can be directly plugged in, then trained and tested. The following DRL libraries are supported:

- ElegantRL [24]: Lightweight, efficient and stable algorithms using PyTorch.
- Stable-Baselines3 [22]: Improved DRL algorithms based on OpenAI Baselines.
- **RLlib [23]**: An open-source DRL library that offers high scalability and unified APIs.

4 Financial Big Data and Data Curation Pipeline for Dynamic Datasets

Financial big data is usually unstructured in format. We process four types of data [39] into market environments, including fundamental data (e.g., earning reports), market data (e.g., OHLCV data), analytics (e.g., news sentiment), and alternative data (e.g., social media data, ESG data).

³There is information leakage.

4.1 Data Layer for Unstructured Financial Big Data

Data curation for data-driven financial reinforcement learning: We follow the DataOps paradigm [20, [19], [18] in the data layer. As shown in Fig. [3], we establish a standard pipeline for financial data engineering, which processes data from different sources into a unified market environment following the *de facto* standard of OpenAI gym [21]. We automate this pipeline with a data processor that implements the following functionalities:

- **Data accessing**: Users can connect data APIs of different market platforms via our common interfaces. Users can access data agilely by specifying the start date, end date, stock list, time interval, and other parameters. FinRL-Meta has supported more than 30 data sources, covering stocks, cryptocurrencies, ETFs, forex, etc.
- **Data cleaning**: Raw data retrieved from different data sources are usually of various formats and with erroneous or missing data to different extents. It makes data cleaning highly time-consuming. With a data processor, we automate the data cleaning process. In addition, we use stock ticker name and data frequency as unique identifiers to merge all types of data into a unified data table.
- Feature engineering: In feature engineering, FinRL-Meta aggregates effective features which can help improve model predictive performance. We provide various types of features, including but not limited to fundamental, market, analytics, and alternative features. Users can quickly add features using open-source libraries or add user-defined features. Users can add new features in two ways: 1) Write a user-defined feature extraction function directly. The returned features are added to a feature array. 2) Store the features in a file, and put it in a default folder. Then, an agent can read these features from the file.

Automated feature engineering: FinRL-Meta currently supports four types of features:

- Fundamental features: Fundamental features are processed based on the earnings data in SEC filings queried from WRDS. The data frequency is low, typical quarterly, e.g., four data points in a year. To avoid information leakage, we use a two-month lag beyond the standard quarter end date, e.g., Apple released its earnings report on 2022/07/28 for the third quarter (2022/06/25) of year 2022. Thus for the quarter between 04/01 and 06/30, our trade date is adjusted to 09/01 (same method for other three quarters). We also provide functions in our data processor for calculating financial ratios based on earnings data such as earnings per share (EPS), return on asset (ROA), price to earnings (P/E) ratio, net profit margin, quick ratio, etc.
- Market features: Open-high-low-close price and volume data are the typical market data we can directly get from querying the data API. They have various data frequencies, such as daily prices from YahooFinance, TAQ (Millisecond Trade and Quote) from WRDS. In addition, we automate the calculation of technical indicators based on OHLCV data by connecting the Stockstats⁴ or TA-lib library⁵ in our data processor, such as Moving Average Convergence Divergence (MACD), Average Directional Index (ADX), Commodity Channel Index (CCI), etc.
- Analytics features: We provide news sentiment for analytics features. First, we get the news headline and content from WRDS [40]. Next, we use NLTK.Vader to calculate sentiment based on the sentiment compound score of a span of text by normalizing the emotion intensity (positive, negative, neutral) of each word. For the time alignment with market data, we use the exact enter time, i.e., when the news enters the database and becomes available, to match the trade time. For example, if the trade time is every ten minutes, we collect the previous ten minutes' news based on the enter time; if no news is detected, then we fill the sentiment with 0.
- Alternative features: Alternative features are useful, but hard-to-obtain from different data sources [39], such as ESG data, social media data, Google trend searches, etc. ESG (Environmental, social, governance) data are widely used to measure the sustainability and societal impacts of an investment. The ESG data we provide is from the Microsoft Academic Graph database, which is an open resource database with records of scholar publications. We have functions in our data processor to extract AI publication and patent data, such as paper citations, publication counts, patent counts, etc. We believe these features reflect companies' research and development capacity for AI technologies [41] [42]. It is a good reflection of ESG research commitment.

⁴Github repo: https://github.com/jealous/stockstats

⁵Github repo: https://github.com/mrjbq7/ta-lib

⁶Github repo: https://github.com/nltk/nltk

4.2 Environment Layer for Creating Dynamic Market Environments

FinRL-Meta follows the OpenAI gym-style [21] to create market environments using the cleaned data from the data layer. It provides hundreds of environments with a common interface. Users can build their environments using FinRL-Meta's interfaces, share their results and compare a strategy's trading performance. Following the gym-style [21], each environment has three functions as follows:

- reset() function resets the environment back to the initial state s_0
- step() function takes an action a_t from the agent and updates state from s_t to s_{t+1} .
- reward() function computes the reward value transforming from s_t to s_{t+1} by action a_t .

Detailed descriptions can be found in [5] [38].

We plan to add more environments for users' convenience. For example, we are actively building market simulators using limit-order-book data (refer to Appx C.7), where we simulate the market from the playback of historical limit-order-book-level data and an order matching mechanism. We foresee the flexibility and potential of using a Hidden Markov Model (HMM) [33] or a generative adversarial net (GAN) [43] to generate market scenarios [31].

Incorporating trading constraints to model market frictions: To better simulate real-world markets, we incorporate common market frictions (e.g., transaction costs and investor risk aversion) and portfolio restrictions (e.g., non-negative balance).

- Flexible account settings: Users can choose whether to allow buying on margin or short-selling.
- **Transaction cost**: We incorporate the transaction cost to reflect market friction, e.g., 0.1% of each buy or sell trade.
- **Risk-control for market crash**: In FinRL [16, 11], a turbulence index [44] is used to control risk during market crash situations. However, calculating the turbulence index is time-consuming. It may take minutes, which is not suitable for paper trading and live trading. We replace the financial turbulence index with the volatility index (VIX) [45] that can be accessed immediately.

Multiprocessing training via vector environment: We utilize GPUs for multiprocessing training, namely, the vector environment technique of Isaac Gym [46], which significantly accelerates the training process. In each CUDA core, a trading agent interacts with a market environment to produce transitions in the form of {state, action, reward, next state}. Then, all the transitions are stored in a replay buffer and later used to update a learner. By adopting this technique in our market simulator, we successfully achieve the multiprocessing simulation of hundreds of market environments to improve the performance of DRL trading agents on large datasets.

4.3 Advantages

Our data curation pipeline is automatic, which gives us the following three advantages.

Curriculum for newcomers: We provide an educational curriculum, as shown in Fig. 4, for community newcomers with different levels of proficiency and learning goals. Users can grow programming skills by gradually changing the data/environment layer following instructions on our website.

Benchmarks on cloud: We provide demos on a cloud platform, Weights & Biases [], to demonstrate the training process. We define the hyperparameter sweep, training function, and initialize an agent to train and tune hyperparameters. On the cloud platform Weights & Biases, users are able to visualize their results and assess the relative performance via community-wise competitions.

Curriculum learning for agents: Based on FinRL-Meta (a universe of market environments, say ≥ 100), one is able to construct an environment by sampling data samples from multiple market datasets, similar to XLand [47]. In this way, one can apply the curriculum learning method [47] to train a generally capable agent for several financial tasks.

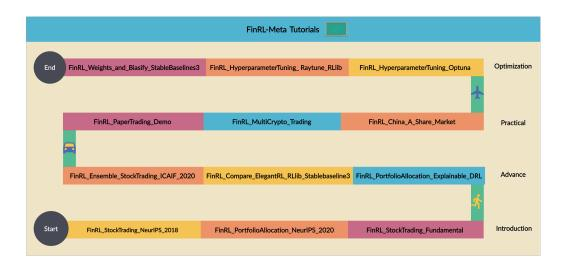


Figure 4: Demos of FinRL-Meta, organized in a curriculum structure.

5 Tutorials and Benchmarks of Financial Reinforcement Learning

We provide dozens of tutorial notebooks to serve as stepping stones for newcomers and reproduce popular papers as benchmarks for follow-up research.

5.1 Metrics and Baselines for Evaluating Performance

We provide the following metrics to measure the trading performance:

- Cumulative return $R = \frac{v v_0}{v_0}$, where v is the final portfolio value, and v_0 is the original capital.
- Annualized return $r = (1+R)^{\frac{365}{t}} 1$, where t is the number of trading days.
- Annualized volatility $\sigma_a = \sqrt{\frac{\sum_{i=1}^n (r_i \bar{r})^2}{n-1}}$, where r_i is the annualized return in year i, \bar{r} is the average annualized return, and n is the number of years.
- Sharpe ratio [32] $S_T = \frac{\operatorname{mean}(R_t) r_f}{\operatorname{std}(R_t)}$, where $R_t = \frac{v_t v_{t-1}}{v_{t-1}}$, r_f is the risk-free rate, and t = 1, ..., T.
- Max. drawdown: The maximal percentage loss in portfolio value.

The following baseline trading strategies are provided for comparisons:

- **Passive trading strategy** [48] is a well-known long-term strategy. The investors just buy and hold selected stocks or indexes without further activities.
- Mean-variance and min-variance strategy [49] are two widely used strategies that look for a balance between risks and profits. They select a diversified portfolio in order to achieve higher profits at a lower risk.
- Equally weighted strategy is a portfolio allocation strategy that gives equal weights to different assets, avoiding allocating overly high weights on particular stocks.

5.2 Tutorials and Demos in Jupyter Notebooks

For educational purposes, we provide Jupyter notebooks as tutorials⁸ to help newcomers get familiar with the whole pipeline.

• Stock trading [4]: We apply popular DRL algorithms to trade multiple stocks.

⁷Website: https://wandb.ai/site

⁸https://github.com/AI4Finance-Foundation/FinRL-Tutorials

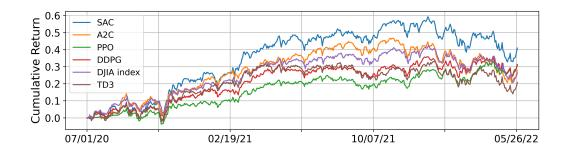


Figure 5: Reproducing stock trading of [4].

- Portfolio allocation [16]: We use DRL agents to optimize asset allocation in a set of stocks.
- Cryptocurrency trading [16]: We reproduce the experiment [16] on 10 popular cryptocurrencies.
- Multi-agent RL for liquidation strategy analysis [8]: We reproduce the experiment in [8]. The multi-agent optimizes the shortfalls in the liquidation task, which is to sell given shares of one stock sequentially within a given period, considering the costs arising from the market impact and the risk aversion.
- Ensemble strategy for stock trading [5]: We reproduce the experiment in [5] that employed an ensemble strategy of several DRL algorithms on the stock trading task.
- **Paper trading demo**: We provide a demo for paper trading. Users could combine their own strategies or trained agents in paper trading.
- China A-share demo: We provide a demo based on the China A-share market data.
- **Hyperparameter tuning**: We provide several demos for hyperparameter tuning using Optuna [50] or Ray Tune [51], since hyperparameter tuning is critical for better performance.

5.3 Reproducing Prior Papers as Benchmarks

We have reproduced experiments in several papers as benchmarks. Users can study our codes for research purpose or use them as stepping stones for deploying trading strategies in live markets. In this subsection, we describe three home-grown examples specifically. For more benchmarks, please refer to Appx C

Stock trading task [4]: We access Yahoo! Finance database and select the 30 constituent stocks (accessed at 07/01/2020) in Dow Jones Industrial Average (DJIA). We use data from 01/01/2009 to 06/30/2020 for training and data from 07/01/2020 to 05/31/2022 for testing. We use technical indicators in our state space, e.g., Moving Average Convergence Divergence (MACD), Relative Strength Index (RSI), Commodity Channel Index (CCI), Average Directional Index (ADX), etc.

As shown in Fig. 5 we train five popular DRL algorithms to trade and compare their results with the DJIA index. We show a detailed walkthrough of how DRL works in the stock trading task, on which many subsequent works are based 4. This benchmark is beneficial for getting into the field of financial reinforcement learning.

Podracer on the cloud [52]. We reproduce cloud solutions of population-based training, e.g., generational evolution **[52]** and tournament-based evolution **[53]**. If GPUs are abundant, users can take advantage of this benchmark to work on high-frequency trading tasks. Detailed instructions are provided on our website.

Ensemble strategy [5]: The ensemble method combines different agents to obtain an adaptive one, which inherits the best features of agents and performs remarkably well in practice. We consider three component algorithms, Proximal Policy Optimization (PPO), Advantage Actor-Critic (A2C), and Deep Deterministic Policy Gradient (DDPG), which have different strengths and weaknesses. For instance, A2C is good at dealing with a bearish trend market. PPO is good at following trends and acts well in generating more returns in a bullish market. DDPG can be used as a complementary strategy to PPO in a bullish trend. Using a rolling window, an ensemble agent automatically selects

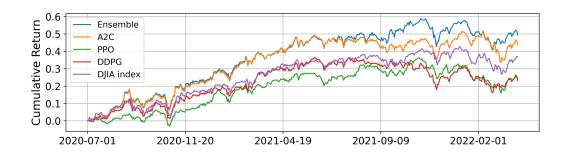


Figure 6: Reproducing the ensemble strategy of [5]: cumulative return.20/07/01-2022/03/31)Ensemble [5]A2CPPODDPGDJIA in

(2020/07/01-2022/03/31)	Ensemble 5	A2C	PPO	DDPG	DJIA index
Annual Return	25.9%	23.3%	13.1%	12.7%	19.7%
Annual Volatility	15.9%	16.2%	13.4%	15.0%	14.4%
Sharpe Ratio	1.53	1.37	0.99	0.88	1.32
Calmar Ratio	2.27	1.97	0.88	0.85	1.74
Max Drawdown	-11.4%	-11.8%	-14.9%	-14.9%	-11.3%

Table 2: Reproducing the ensemble strategy of 5.

the best model for each test period. Again on the 30 constituent stocks of the DJIA index, we use data from 04/01/2009 to 06/30/2019 for training, and data from 07/01/2020 to 03/31/2022 for validation and testing through a quarterly rolling window.

From Fig. 6 and Table 2 we observe that the ensemble agent outperforms other agents. In the experiment, the ensemble agent has the highest Sharpe ratio of 1.53, which means it performs the best in balancing risks and profits. This benchmark demonstrates that the ensemble strategy is effective in constructing a more reliable agent based on several component DRL agents.

6 Conclusion

In this paper, we obeyed the DataOps paradigm and developed a FinRL-Meta library that provides openly accessible dynamic financial datasets and reproducible benchmarks. For future work, FinRL-Meta aims to build a universe of financial market environments, like the XL and environment [47]. To improve the performance for large-scale markets, we are exploiting GPU-based massive parallel simulation such as Isaac Gym [46] and deployed it into projects such as RL for market simulator. Moreover, it will be interesting to explore the evolutionary perspectives [54, 55, 52, 53] to simulate the markets. We believe that FinRL-Meta will provide insights into complex market phenomena and offer guidance for financial regulations.

Acknowledgement

We thank Mr. Tao Liu (IDEA Research, International Digital Economy Academy) for technical support of computing platform on this research project. Ming Zhu was supported by National Natural Science Foundations of China (Grant No. 61902387). Christina Dan Wang is supported in part by National Natural Science Foundation of China (NNSFC) grant 11901395 and Shanghai Pujiang Program, China 19PJ1408200.

References

- [1] Richard S Sutton and Andrew G Barto. *Reinforcement learning: An introduction*. MIT press, 2018.
- [2] Ben Hambly, Renyuan Xu, and Huining Yang. Recent advances in reinforcement learning in finance. *arXiv preprint arXiv:2112.04553*, 2021.
- [3] Marco Raberto, Silvano Cincotti, Sergio M Focardi, and Michele Marchesi. Agent-based simulation of a financial market. *Physica A: Statistical Mechanics and its Applications*, 299(1-2):319–327, 2001.
- [4] Xiao-Yang Liu, Zhuoran Xiong, Shan Zhong, Hongyang Yang, and Anwar Walid. Practical deep reinforcement learning approach for stock trading. *Workshop on Challenges and Opportunities* for AI in Financial Services, NeurIPS, 2018.
- [5] Hongyang Yang, Xiao-Yang Liu, Shan Zhong, and Anwar Walid. Deep reinforcement learning for automated stock trading: An ensemble strategy. ACM International Conference on AI in Finance, 2020.
- [6] Zihao Zhang, Stefan Zohren, and Stephen Roberts. Deep reinforcement learning for trading. *The Journal of Financial Data Science*, 2(2):25–40, 2020.
- [7] Johann Lussange, Ivan Lazarevich, Sacha Bourgeois-Gironde, Stefano Palminteri, and Boris Gutkin. Modelling stock markets by multi-agent reinforcement learning. *Computational Economics*, 57(1):113–147, 2021.
- [8] Wenhang Bao and Xiao-Yang Liu. Multi-agent deep reinforcement learning for liquidation strategy analysis. *ICML Workshop on Applications and Infrastructure for Multi-Agent Learning*, 2019.
- [9] Gabriel Dulac-Arnold, Nir Levine, Daniel J Mankowitz, Jerry Li, Cosmin Paduraru, Sven Gowal, and Todd Hester. An empirical investigation of the challenges of real-world reinforcement learning. ArXiv abs/2003.11881, 2020.
- [10] Gabriel Dulac-Arnold, Daniel Mankowitz, and Todd Hester. Challenges of real-world reinforcement learning. *ICML Workshop on Reinforcement Learning for Real Life*, 2019.
- [11] Xiao-Yang Liu, Hongyang Yang, Jiechao Gao, and Christina Dan Wang. FinRL: Deep reinforcement learning framework to automate trading in quantitative finance. ACM International Conference on AI in Finance (ICAIF), 2021.
- [12] Michaël Karpe, Jin Fang, Zhongyao Ma, and Chen Wang. Multi-agent reinforcement learning in a realistic limit order book market simulation. *ACM International Conference on AI in Finance*, 2020.
- [13] Tidor-Vlad Pricope. Deep reinforcement learning in quantitative algorithmic trading: A review. *arXiv preprint arXiv:2106.00123*, 2021.
- [14] Selim Amrouni, Aymeric Moulin, Jared Vann, Svitlana Vyetrenko, Tucker Balch, and Manuela Veloso. ABIDES-Gym: Gym environments for multi-agent discrete event simulation and application to financial markets. *ACM International Conference on AI in Finance (ICAIF)*, 2021.
- [15] Jiashu Han, Ziyi Xia, Xiao-Yang Liu, Chuheng Zhang, Zhaoran Wang, and jian Guo. Massively parallel market simulator for financial reinforcement learning. AI in Finance Bridge, AAAI, 2023.
- [16] Xiao-Yang Liu, Hongyang Yang, Qian Chen, Runjia Zhang, Liuqing Yang, Bowen Xiao, and Christina Dan Wang. FinRL: A deep reinforcement learning library for automated stock trading in quantitative finance. *Deep RL Workshop, NeurIPS*, 2020.
- [17] Xiao-Yang Liu, Jingyang Rui, Jiechao Gao, Liuqing Yang, Hongyang Yang, Zhaoran Wang, Christina Dan Wang, and Guo Jian. FinRL-Meta: Data-driven deep reinforcementlearning in quantitative finance. *Data-Centric AI Workshop, NeurIPS*, 2021.

- [18] Crystal Valentine and William Merchan. DataOps: An agile methodology for data-driven organizations. https://www.oracle.com/a/ocom/docs/oracle-ds-data-ops-map-r. pdf, 2018.
- [19] Harvinder Atwal. Practical DataOps: Delivering agile data science at scale. Springer, 2019.
- [20] Julian Ereth. DataOps: Towards a definition. LWDA, 2191:104–112, 2018.
- [21] Greg Brockman, Vicki Cheung, Ludwig Pettersson, Jonas Schneider, John Schulman, Jie Tang, and Wojciech Zaremba. OpenAI Gym. arXiv preprint arXiv:1606.01540, 2016.
- [22] Antonin Raffin, Ashley Hill, Adam Gleave, Anssi Kanervisto, Maximilian Ernestus, and Noah Dormann. Stable-baselines3: Reliable reinforcement learning implementations. *Journal of Machine Learning Research*, 2021.
- [23] Eric Liang, Richard Liaw, Robert Nishihara, Philipp Moritz, Roy Fox, Ken Goldberg, Joseph Gonzalez, Michael Jordan, and Ion Stoica. RLlib: Abstractions for distributed reinforcement learning. In *Proceedings of the 35th International Conference on Machine Learning*, volume 80, pages 3053–3062. PMLR, 2018.
- [24] Xiao-Yang Liu, Zechu Li, Zhaoran Wang, and Jiahao Zheng. ElegantRL: A lightweight and stable deep reinforcement learning library. <u>https://github.com/AI4Finance-Foundation/</u> ElegantRL, 2021.
- [25] Justin Fu, Aviral Kumar, Ofir Nachum, George Tucker, and Sergey Levine. D4RL: Datasets for deep data-driven reinforcement learning. arXiv preprint arXiv:2004.07219, 2020.
- [26] Rongjun Qin, Songyi Gao, Xingyuan Zhang, Zhen Xu, Shengkai Huang, Zewen Li, Weinan Zhang, and Yang Yu. NeoRL: A near real-world benchmark for offline reinforcement learning. *NeurIPS Datasets and Benchmarks*, 2022.
- [27] José R Vázquez-Canteli, Jérôme Kämpf, Gregor Henze, and Zoltan Nagy. CityLearn v1.0: An OpenAI gym environment for demand response with deep reinforcement learning. ACM International Conference on Systems for Energy-Efficient Buildings, Cities, and Transportation, 2019.
- [28] Daniel Hein, Stefan Depeweg, Michel Tokic, Steffen Udluft, Alexander Hentschel, Thomas A Runkler, and Volkmar Sterzing. A benchmark environment motivated by industrial control problems. In *IEEE Symposium Series on Computational Intelligence (SSCI)*, pages 1–8. IEEE, 2017.
- [29] Emanuel Todorov, Tom Erez, and Yuval Tassa. MuJoCo: A physics engine for model-based control. In *IEEE/RSJ International Conference on Intelligent Robots and Systems*, pages 5026–5033. IEEE, 2012.
- [30] Leo Ardon, Nelson Vadori, Thomas Spooner, Mengda Xu, Jared Vann, and Sumitra Ganesh. Towards a fully RL-based market simulator. ACM International Conference on AI in Finance (ICAIF), 2021.
- [31] Andrea Coletta, Matteo Prata, Michele Conti, Emanuele Mercanti, Novella Bartolini, Aymeric Moulin, Svitlana Vyetrenko, and Tucker Balch. Towards realistic market simulations: a generative adversarial networks approach. ACM International Conference on AI in Finance (ICAIF), 2021.
- [32] William F Sharpe. The Sharpe Ratio. Journal of Portfolio Management, 01 1994.
- [33] Rogemar S Mamon and Robert James Elliott. *Hidden Markov models in finance*, volume 4. Springer, 2007.
- [34] Yang Liu, Qi Liu, Hongke Zhao, Zhen Pan, and Chuanren Liu. Adaptive quantitative trading: An imitative deep reinforcement learning approach. In *Proceedings of the AAAI Conference on Artificial Intelligence*), volume 34, pages 2128–2135, 2020.
- [35] Francesco Rundo. Deep LSTM with reinforcement learning layer for financial trend prediction in fx high frequency trading systems. *Applied Sciences*, 9(20):4460, 2019.

- [36] Markus Wilkman et al. Feasibility of a reinforcement learning based stock trader. *Aaltodoc*, 2020.
- [37] Stephen J Brown, William Goetzmann, Roger G Ibbotson, and Stephen A Ross. Survivorship bias in performance studies. *The Review of Financial Studies*, 5(4):553–580, 1992.
- [38] Berend Gort, Xiao-Yang Liu, Xinghang Sun, Jiechao Gao, Shuaiyu Chen, and Christina Dan Wang. Deep reinforcement learning for cryptocurrency trading: Practical approach to address backtest overfitting. AI in Finance Bridge, AAAI, 2023.
- [39] Marcos Lopez De Prado. Advances in financial machine learning. John Wiley & Sons, 2018.
- [40] Xinyi Li, Yinchuan Li, Hongyang Yang, Liuqing Yang, and Xiao-Yang Liu. DP-LSTM: Differential privacy-inspired lstm for stock prediction using financial news. 33rd Conference on Neural Information Processing Systems Workshop on Robust AI in Financial Services: Data, Fairness, Explainability, Trustworthiness, and Privacy, December 2019, 12 2019.
- [41] Yunzhe Fang, Xiao-Yang Liu, and Hongyang Yang. Practical machine learning approach to capture the scholar data driven Alpha in AI industry. In *IEEE International Conference on Big Data (Big Data)*, pages 2230–2239. IEEE, 2019.
- [42] Qian Chen and Xiao-Yang Liu. Quantifying ESG alpha using scholar big data: an automated machine learning approach. In *Proceedings of the First ACM International Conference on AI in Finance*, pages 1–8, 2020.
- [43] Ian Goodfellow, Jean Pouget-Abadie, Mehdi Mirza, Bing Xu, David Warde-Farley, Sherjil Ozair, Aaron Courville, and Yoshua Bengio. Generative adversarial nets. Advances in Neural Information Processing Systems, 27, 2014.
- [44] Mark Kritzman and Yuanzhen Li. Skulls, financial turbulence, and risk management. *Financial Analysts Journal*, 66(5):30–41, 2010.
- [45] Robert E Whaley. Understanding the VIX. The Journal of Portfolio Management, 35(3):98–105, 2009.
- [46] Viktor Makoviychuk, Lukasz Wawrzyniak, Yunrong Guo, Michelle Lu, Kier Storey, Miles Macklin, David Hoeller, Nikita Rudin, Arthur Allshire, Ankur Handa, and Gavriel State. Isaac Gym: High performance GPU-based physics simulation for robot learning. *Datasets and Benchmarks Track, NeurIPS*, 2021.
- [47] Open Ended Learning Team, Adam Stooke, Anuj Mahajan, Catarina Barros, Charlie Deck, Jakob Bauer, Jakub Sygnowski, Maja Trebacz, Max Jaderberg, Michael Mathieu, et al. Openended learning leads to generally capable agents. arXiv preprint arXiv:2107.12808, 2021.
- [48] Burton G Malkiel. Passive investment strategies and efficient markets. *European Financial Management*, 9(1):1–10, 2003.
- [49] Andrew Ang. Mean-variance investing. Columbia Business School Research Paper No. 12/49, 2012.
- [50] Takuya Akiba, Shotaro Sano, Toshihiko Yanase, Takeru Ohta, and Masanori Koyama. Optuna: A next-generation hyperparameter optimization framework. ACM SIGKDD International Conference on Knowledge Discovery & Data Mining, 2019.
- [51] Richard Liaw, Eric Liang, Robert Nishihara, Philipp Moritz, Joseph E Gonzalez, and Ion Stoica. Tune: A research platform for distributed model selection and training. *ICML AutoML Workshop*, 2018.
- [52] Zechu Li, Xiao-Yang Liu, Jiahao Zheng, Zhaoran Wang, Anwar Walid, and Jian Guo. FinRL-Podracer: High-performance and scalable deep reinforcement learning for quantitative finance. *ACM International Conference on AI in Finance (ICAIF)*, 2021.
- [53] Xiao-Yang Liu, Zechu Li, Zhuoran Yang, Jiahao Zheng, Zhaoran Wang, Anwar Walid, Jian Guo, and Michael Jordan. ElegantRL-Podracer: Scalable and elastic library for cloud-native deep reinforcement learning. *Deep Reinforcement Learning Workshop at NeurIPS*, 2021.

- [54] Agrim Gupta, Silvio Savarese, Surya Ganguli, and Li Fei-Fei. Embodied intelligence via learning and evolution. *Nature Communications*, 2021.
- [55] Maarten P Scholl, Anisoara Calinescu, and J Doyne Farmer. How market ecology explains market malfunction. *Proceedings of the National Academy of Sciences*, 118(26), 2021.
- [56] Richard S Sutton. The quest for a common model of the intelligent decision maker. *arXiv* preprint arXiv:2202.13252, 2022.
- [57] Volodymyr Mnih, Koray Kavukcuoglu, David Silver, Andrei Rusu, Joel Veness, Marc Bellemare, Alex Graves, Martin Riedmiller, Andreas Fidjeland, Georg Ostrovski, Stig Petersen, Charles Beattie, Amir Sadik, Ioannis Antonoglou, Helen King, Dharshan Kumaran, Daan Wierstra, Shane Legg, and Demis Hassabis. Human-level control through deep reinforcement learning. *Nature*, 518:529–33, 02 2015.
- [58] Timothy Lillicrap, Jonathan Hunt, Alexander Pritzel, Nicolas Heess, Tom Erez, Yuval Tassa, David Silver, and Daan Wierstra. Continuous control with deep reinforcement learning. *International Conference on Learning Representations (ICLR) 2016*, 09 2015.
- [59] John Schulman, Filip Wolski, Prafulla Dhariwal, Alec Radford, and Oleg Klimov. Proximal policy optimization algorithms. arXiv:1707.06347, 07 2017.
- [60] Philip Treleaven, Michal Galas, and Vidhi Lalchand. Algorithmic trading review. Communications of the ACM, 56:76–85, 2013.
- [61] Giuseppe Nuti, Mahnoosh Mirghaemi, Philip Treleaven, and Chaiyakorn Yingsaeree. Algorithmic trading. *Computer*, 44:61–69, 2011.
- [62] David Silver, Aja Huang, Chris J Maddison, Arthur Guez, Laurent Sifre, George Van Den Driessche, Julian Schrittwieser, Ioannis Antonoglou, Veda Panneershelvam, Marc Lanctot, et al. Mastering the game of Go with deep neural networks and tree search. *Nature*, 529(7587):484–489, 2016.
- [63] David Silver, Julian Schrittwieser, Karen Simonyan, Ioannis Antonoglou, Aja Huang, Arthur Guez, Thomas Hubert, Lucas Baker, Matthew Lai, Adrian Bolton, et al. Mastering the game of Go without human knowledge. *Nature*, 550(7676):354–359, 2017.
- [64] Sridhar Alla and Suman Kalyan Adari. What is MLOps? In *Beginning MLOps with MLFlow*, pages 79–124. Springer, 2021.
- [65] Zhengyao Jiang and Jinjun Liang. Cryptocurrency portfolio management with deep reinforcement learning. In *Intelligent Systems Conference*, 09 2017.
- [66] Mao Guan and Xiao-Yang Liu. Explainable deep reinforcement learning for portfolio management: An empirical approach. ACM International Conference on AI in Finance (ICAIF), 2021.
- [67] Xiao-Yang Liu, Zhuoran Xiong, Shan Zhong, Hongyang Yang, and A. Elwalid. Practical deep reinforcement learning approach for stock trading. *NeurIPS Workshop on Challenges and Opportunities for AI in Financial Services: the Impact of Fairness, Explainability, Accuracy, and Privacy, 2018.*, 2018.
- [68] David Byrd and Antigoni Polychroniadou. Differentially private secure multi-party computation for federated learning in financial applications. In *Proceedings of the First ACM International Conference on AI in Finance*, pages 1–9, 2020.
- [69] Yang Liu, Tao Fan, Tianjian Chen, Qian Xu, and Qiang Yang. Fate: An industrial grade platform for collaborative learning with data protection. *Journal of Machine Learning Research*, 22(226):1–6, 2021.
- [70] Peter Kairouz, H Brendan McMahan, Brendan Avent, Aurélien Bellet, Mehdi Bennis, Arjun Nitin Bhagoji, Kallista Bonawitz, Zachary Charles, Graham Cormode, Rachel Cummings, et al. Advances and open problems in federated learning. *Foundations and Trends® in Machine Learning*, 14(1–2):1–210, 2021.

Checklist

- 1. For all authors...
 - (a) Do the main claims made in the abstract and introduction accurately reflect the paper's contributions and scope? [Yes]
 - (b) Did you describe the limitations of your work? [Yes] More computational cost.
 - (c) Did you discuss any potential negative societal impacts of your work? [Yes] May lead to future works with higher computational cost.
 - (d) Have you read the ethics review guidelines and ensured that your paper conforms to them? [Yes]
- 2. If you are including theoretical results...
 - (a) Did you state the full set of assumptions of all theoretical results? [N/A]
 - (b) Did you include complete proofs of all theoretical results? [N/A]
- 3. If you ran experiments...
 - (a) Did you include the code, data, and instructions needed to reproduce the main experimental results (either in the supplemental material or as a URL)? [Yes]
 - (b) Did you specify all the training details (e.g., data splits, hyperparameters, how they were chosen)? [Yes]
 - (c) Did you report error bars (e.g., with respect to the random seed after running experiments multiple times)? [Yes]
 - (d) Did you include the total amount of compute and the type of resources used (e.g., type of GPUs, internal cluster, or cloud provider)? [N/A]
- 4. If you are using existing assets (e.g., code, data, models) or curating/releasing new assets...
 - (a) If your work uses existing assets, did you cite the creators? [Yes]
 - (b) Did you mention the license of the assets? [Yes]
 - (c) Did you include any new assets either in the supplemental material or as a URL? [Yes]
 - (d) Did you discuss whether and how consent was obtained from people whose data you're using/curating? [Yes]
 - (e) Did you discuss whether the data you are using/curating contains personally identifiable information or offensive content? [Yes]
- 5. If you used crowdsourcing or conducted research with human subjects...
 - (a) Did you include the full text of instructions given to participants and screenshots, if applicable? [N/A]
 - (b) Did you describe any potential participant risks, with links to Institutional Review Board (IRB) approvals, if applicable? [N/A]
 - (c) Did you include the estimated hourly wage paid to participants and the total amount spent on participant compensation? $[\rm N/A]$