StableRep: Synthetic Images from Text-to-Image Models Make Strong Visual Representation Learners

Yonglong Tian^{1,*} Lijie Fan^{1,2,*} Phillip Isola² Huiwen Chang¹ Dilip Krishnan¹

¹Google Research, ²MIT CSAIL, *equal contribution Code: https://github.com/google-research/syn-rep-learn

Abstract

We investigate the potential of learning visual representations using synthetic images generated by text-to-image models. This is a natural question in the light of the excellent performance of such models in generating high-quality images. We consider specifically the *Stable Diffusion*, one of the leading open source text-to-image models. We show that (1) when the generative model is configured with proper classifier-free guidance scale, training self-supervised methods on synthetic images can match or beat the real image counterpart; (2) by treating the multiple images generated from the same text prompt as positives for each other, we develop a multi-positive contrastive learning method, which we call StableRep. With *solely synthetic* images, the representations learned by StableRep surpass the performance of representations learned by SimCLR and CLIP using the same set of text prompts and corresponding *real* images, on large scale datasets. When we further add language supervision, StableRep trained with 20M *synthetic* images achieves better accuracy than CLIP trained with 50M *real* images.

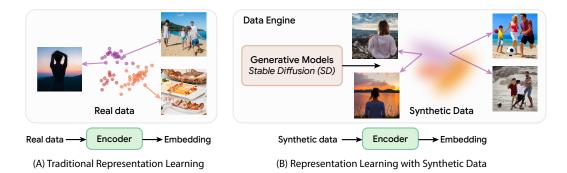


Figure 1: Left: traditional visual representation learning relies on a dataset of real images to train an image embedding function. **Right:** we view generative models as datasets that allow us to sample images from the data distribution. In our study, we leverage text-to-image models (Stable Diffusion [61]) and treat multiple images synthesized from the same prompt as positives for contrastive representation learning.

1 Introduction

Data has assumed a paramount role as the key component for the success of modern machine learning systems. Such systems, especially foundation models in various domains, heavily rely on vast and diverse datasets to acquire knowledge, make accurate predictions, and generate content. The quality, quantity, and diversity of the data significantly impacts the performance and effectiveness of these

37th Conference on Neural Information Processing Systems (NeurIPS 2023).

models, as they learn from the collective information encapsulated within the data. In this data-centric era, a central question is: how can we collect such large amounts of varied data to train AI models?

As an example, suppose we are trying to solve a new computer vision problem, and need to collect data (images) for it. An ideal situation is to place a camera anywhere in the wold and capture whatever we need. But in reality, collecting data is historically not easy. In the 1990s, researchers needed to take photos by themselves to create datasets for objects [52] and faces [68, 24]. To collect data in the 2000s, people crawled the Internet [15]. Noisy, uncurated data collected in such a manner can exhibit domain gaps with the real world problem and reflect imbalances due to societal bias. Removing or reducing such imperfection in data of high volume by human labeling is costly and can be prohibitive.

However, what if data collection could be simplified to the utterance of a natural language command, specifying what you want? What if, for hardly any cost, you could take a photo every few milliseconds? This sounds fanciful, but modern text-to-image generative models are approaching this vision. It has long been a dream that someday we could use these as our data sources, rather than taking photos [75, 30, 35]. In this paper, we study if this is now a practical option in the context of large scale visual representation learning.

To achieve this, we choose to work with Stable Diffusion [61], one of the leading open source text-to-image models. We synthesize images by prompting Stable Diffusion with text from large scale image-text datasets, such as CC12M [9] and RedCaps [16]. Surprisingly, our investigation reveals that when the classifier-free guidance scale is properly configured for Stable Diffusion, it is able to synthesize images on which training self-supervised methods can perform *at par with or better than* training on real images of the same sample size. Inspired by the idea of contrastive self-supervised learning, which promotes intra-image invariance, we develop a representation learning approach that promotes intra-caption invariance. We achieve this by treating the multiple images generated from the same text prompt as positives for each other and use them in a multi-positive contrastive loss (see Figure 1). Despite training with solely synthetic images, this approach, called StableRep, even outperforms state-of-the-art methods such as CLIP [58] using the same text set, but with corresponding real images, on various representation evaluation benchmarks.

Intuitively, one reason that synthetic data can be better than real data is because we are able to achieve a greater degree of control in the sampling, such as via the guidance scale in Stable Diffusion, or via text prompts and latent noise variables. Furthermore, generative models have the potential to generalize beyond their training data and therefore provide a richer (synthetic) training set than the corresponding real data alone. Our key contributions are:

- 1. We discover that training modern self-supervised methods on synthetic images from Stable Diffusion can be surprisingly effective. The learned representations are often better than representations learned from real images of the same sample size.
- 2. We develop StableRep, a novel representation learning approach by capturing invariance between images generated from the same text prompt, and propose a multi-positive contrastive loss.
- 3. With StableRep, we are able to achieve 76.7% linear accuracy on ImageNet with ViT-B/16, using solely synthetic images.
- 4. When coupled with language supervision, our StableRep trained with 20M *synthetic* images (10M captions) achieves better accuracy than CLIP trained with 50M *real* images (50M captions).

2 Standard Self-supervised Learning on Synthetic Images

A typical visual representation learning algorithm takes an image *dataset* $\{\mathbf{x}_i\}_{i=1}^N$ as input, and yields an image encoder $F : \mathbf{x} \to \mathbf{e}$, which embeds an image \mathbf{x} into a vector \mathbf{e} . In this paper, we instead try to produce a good F by using a *generative model* G rather than a real image *dataset*. Specifically, we focus on text-to-image generative models $G : (\mathbf{t}, \mathbf{z}) \to \mathbf{x}$, which maps a pair of text \mathbf{t} and latent noise \mathbf{z} to an image \mathbf{x} . While there are several top performing text-to-image models [59, 67, 88, 7, 36, 3], we conduct our exploration with the Stable Diffusion [61] since it is publicly available and widely used. The version we used is v1-5.

2.1 Synthetic images from Stable diffusion

Stable diffusion [61] is a denoising diffusion probabilistic model [73, 31] that runs the diffusion process in the latent space of an autoencoder. It improves the sample quality and text-image alignment

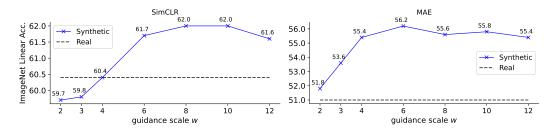


Figure 2: Performance of linear probes on ImageNet as a function of the guidance scale of Stable Diffusion generation. Left: using SimCLR as pre-training; **Right**: using MAE as pre-training. In both cases, we see pre-training on synthetic images that are generated by Stable Diffusion with a guidance scale between 6 and 8, gives a significant boost over training only on real images. We used the CC3M dataset for these experiments.

via classifier-free guidance [32], which linearly combines conditional score estimate $\epsilon(\mathbf{t}, \mathbf{z}_{\lambda})$ and unconditional estimate $\epsilon(\mathbf{z}_{\lambda})$ with the guidance scale w at each step λ :

$$\tilde{\boldsymbol{\epsilon}}(\mathbf{t}, \mathbf{z}_{\lambda}) = w\boldsymbol{\epsilon}(\mathbf{t}, \mathbf{z}_{\lambda}) + (1 - w)\boldsymbol{\epsilon}(\mathbf{z}_{\lambda}) \tag{1}$$

The Stable Diffusion model G_{sd} relies on text sources to generate images. Instead of collecting a corpus of captions from scratch, we use the text part of existing *uncurated* image-text pair datasets, such as CC3M [71] and CC12M [9]. Formally, given an image caption dataset $\{\mathbf{t}_i\}_{i=1}^N$, we generate one image per caption, forming a synthetic image dataset of the same size.

2.2 Self-supervised learning on synthetic images

Recent representative self-supervised learning algorithms are mostly from two families: (1) contrastive learning which encourages invariance between embeddings of different augmentations of the same image; (2) masked image modeling where model uses unmasked patches to predict masked patches (although there are other methods that fall into neither category, such as BYOL [25] and DINO [6]). For our study, we choose SimCLR [10] from the former family and MAE [26] from the latter due to their simplicity and strong performance. We focus on the Vision Transformer architecture [18], and use captions from CC3M [71] except when noted.

SimCLR [10]. We directly train SimCLR with ViT-B/16 on the synthetic image dataset, and measure the representation quality by linear probing evaluation on ImageNet [15]¹. One factor to consider is the classifier-free guidance scale w, as it trades off between diversity and quality of the synthesized images and thus can affect the learned representations. To study this, for each w in the set $\{2, 3, 4, 6, 8, 10, 12\}$, we generate a copy of size N (one image per caption) to train SimCLR. Figure 2(left) visualizes the influence of w. The optimal w is around 8 (both 8 and 10 give an accuracy of 62.0%). This is different from the FID metric where w = 2 is the optimal.

The captions $\{\mathbf{t}_i\}_{i=1}^N$ used to generate synthetic images are also paired with N real images. We train a SimCLR model with these real images. This model achieves 60.4% accuracy, experiencing a 13% drop in linear accuracy compared to pre-training on ImageNet. Such gap has been generally observed for uncurated pre-training data [77]. However, both interestingly and surprisingly, synthetic images with w = 8 have 1.6% higher accuracy than real images (62.0% v.s. 60.4%).

MAE [26]. Following the default hyperparameters in MAE [26], we train a ViT-B/16 model for each guidance scale w. Figure 2(right) reports the linear probing results. The accuracy of synthetic images increases quickly with w after 2, and gradually drops when w is large, e.g., $w \ge 10$. The optimal guidance scale for MAE is 6, and this is different from SimCLR where the accuracy peaks at 8 or 10. This suggests that different methods may require different w. With w = 6, synthetic images have a 4.2% better accuracy than real images.

While the linear probing accuracy of MAE is lower than that of contrastive methods, its effectiveness often comes with fine-tuning. When fine-tuning pre-trained MAE models on ImageNet, we found synthetic images are still able to outperform real images. For instance, synthetic images with w = 6 is 0.3% higher than real images (82.9% v.s. 82.6%).

¹We verify our SimCLR implementation by pre-training on ImageNet. It achieves 74.3% linear probing accuracy. As a comparison, SimCLR in [11] with the same architecture and epochs achieved 73.9%.

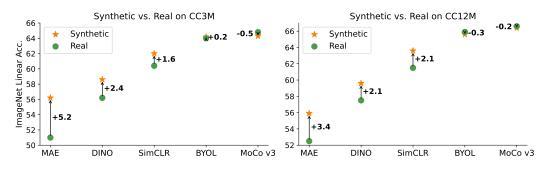


Figure 3: Training self-supervised methods on synthetic images can be better than, or on par with, real images of the same sample size. Left: CC3M dataset; **Right**: CC12M dataset

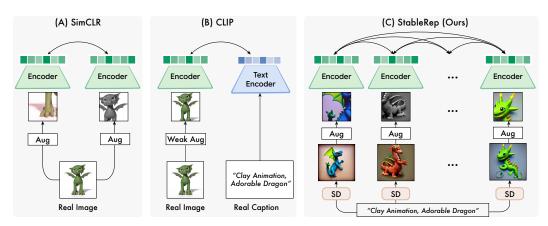


Figure 4: We compare our pipeline (C) to that of (A) SimCLR; (B) CLIP. In SimCLR, the real image is augmented to give two views which are contrasted against each other through the same encoder. For CLIP, a real image and corresponding real caption are passed into image and text encoder, the image is augmented (usually more weakly than for SimCLR) followed by a contrastive loss. In our pipeline, each real caption is passed into Stable Diffusion (SD) to generate a number of synthetic images. These synthetic images are then augmented as in SimCLR, and treated as positives for each other in a multi-positive contrastive loss.

Other SSL methods. To test if synthetic images can be generically applied to different self-supervised learning methods, we try three more representative approaches: BYOL [25], MoCo-v3 [11], and DINO [6]. We do not tune w for each method, and instead apply the optimal w (= 8) discovered for SimCLR. The results on CC3M and CC12M are visualized in Figure 3. Synthetic images significantly improve over real for MAE, DINO, and SimCLR, and performs on par with real for BYOL, and slightly worse for MoCo-v3 (which could be attributed to not tuning the guidance scale w).

3 Multi-Positive Contrastive Learning with Synthetic Images

Text-to-image generative models offer a new way to compose positive samples for contrastive learning. Given an image caption, we can create multiple diverse samples by starting the reverse diffusion process with different latent noise z. Since these images are produced using the same prompt, they possess similar visual semantics, making them suitable for use as multiple positive samples for each other in contrastive learning. This property is unique to generative models, since collecting multiple images for each caption in large scale is infeasible. Figure 4 compares our StableRep pipeline with that of SimCLR and CLIP.

Multi-positive contrastive loss. We describe multi-positive contrastive learning as a matching problem. Consider an encoded anchor sample a, and a set of encoded candidates $\{b_1, b_2, ..., b_K\}$.

We compute a contrastive categorical distribution \mathbf{q} that describes how likely \mathbf{a} is to match each \mathbf{b} :

$$\mathbf{q}_{i} = \frac{\exp(\boldsymbol{a} \cdot \boldsymbol{b}_{i}/\tau)}{\sum_{i=1}^{K} \exp(\boldsymbol{a} \cdot \boldsymbol{b}_{i}/\tau)}$$
(2)

where $\tau \in \mathcal{R}_+$ is the scalar temperature hyper-parameter, and a and all b have been ℓ_2 normalized. Intuitively, this is a *K*-way softmax classification distribution over all encoded candidates. Assume there is at least one candidate that the anchor a matches. Then we know the ground-truth categorical distribution \mathbf{p} is:

$$\mathbf{p}_{i} = \frac{\mathbb{I}_{\text{match}(\boldsymbol{a},\boldsymbol{b}_{i})}}{\sum_{j=1}^{K} \mathbb{I}_{\text{match}(\boldsymbol{a},\boldsymbol{b}_{j})}}$$
(3)

where the indicator function $\mathbb{1}_{match(\cdot,\cdot)}$ indicates whether the anchor and candiate match. Then the multi-positive contrastive loss is the cross-entropy between the ground-truth distribution \mathbf{p} and the contrastive distribution \mathbf{q} :

$$\mathcal{L} = H(\mathbf{p}, \mathbf{q}) = -\sum_{i=1}^{K} \mathbf{p}_i \log \mathbf{q}_i$$
(4)

This is a generalized form of the widelyused single-positive contrastive loss [54], where **p** reduces to a one-hot vector. This loss is closely related to that in [39], but a key distinction here is that we have no image class labels, and only assume images generated from the same caption are matched.

The PyTorch-like pseudocode of the batched multi-positive contrastive learning algorithm is described in Algo. 1. Each batch consists of n * m images, meaning that we sample m images for each of the n captions. Here we still apply data augmentation, even though images from the same caption are different. This is to reduce overfitting since we perform many epochs of training over pregenerated synthetic images. However, if in the future the image generator is capable of producing images fast enough, then we can draw batches online and data augmentation may not be necessary. The

Algorithm 1 Multi-Pos CL: PyTorch-like Pseudocode

```
f: encoder: backbone + proj mlp
# tau: temperature
# minibatch x: [n, m, 3, h, w]
# n captions, m images per caption
for x in loader:
  x = augment(x)
x = cat(unbind(x, dim=1)) # [n*m, 3, h, w]
   h = f(x)
   # compute ground-truth distribution p
   label = range(n * m) % n
p = (label.view(-1, 1) == label.view(1, -1))
p.fill_diagonal(0) # self masking
   p /= p.sum(1)
   # compute contrastive distribution q
   logits = h @ h.T / tau
   logits.fill_diagonal(-1e9) # self masking
   q = softmax(logits, dim=1)
   H(p, q).backward()
def H(p, q): # cross-entropy
   return - (p * log(q)).sum(1).mean()
```

Notes: h. T is h's transpose. The ℓ_2 normalization operator is included in the encoder f.

multi-positive contrastive learning algorithm is also generic such that SimCLR can also be described by it – we begin by randomly selecting a set of n images and subsequently apply m (set as 2) crops to each of the chosen images. However, in our StableRep we only utilize a single crop from each image.

4 **Experiments**

We perform StableRep pre-training on synthetic images synthesized from texts in the CC3M (2.7 million samples) [71], CC12M (10 million) [9], or RedCaps datasets (11.6 million) [16]. We then evaluate the frozen representations by (1) linear probing on ImageNet-1k and other smaller scale image classification benchmark, and (2) few-shot image recognition that measures the generalization ability of the representations.

Backbone. We use ViT models [18] as the backbone for our approach StableRep. On top of the CLS token, we apply a 3-layer MLP projection head with hidden layers of 4096 dimensions and an output of 256 dimensions. Batch Normalization [33] is used in this projection head.

Training. In most of our experiments, we adopt a batch size of 8192 images (i.e. m * n = 8192). This way the computation of each batch is equivalent to SimCLR with a batch size of 4096, because each image in SimCLR has two crops. We use AdamW optimizer [46] with a learning rate of 0.0032 and weight decay of 0.1, and set β_1 , β_2 as 0.9, 0.98 respectively. We pre-generate 10 images for each text prompt. In each iteration, we randomly sample 6 out of the 10 for each sampled caption to form the training batch, i.e., m = 6 in Algo. 1. Recall that for SimCLR m = 2. As a result, one epoch training of StableRep is computationally equivalent to 3 epochs of SimCLR. To provide easy comparison, we report SimCLR-equivalent epochs for StableRep in all of our analysis.

4.1 Main results on CC12M and RedCaps

In this section, we perform StableRep on images synthesized by either CC12M or RedCaps. For StableRep, we first removed duplicate captions from each dataset, resulting in a reduced number of captions: from 10.0M to 8.3M for CC12M and from 11.7M to 10.5M for RedCaps. We compared StableRep to SimCLR, which was trained on either synthetic or original real images. We also included CLIP with a synthetic and a real version ². For SimCLR and CLIP, we did not perform de-duplication for either real or synthetic setting. We train for 35 epochs for all methods using ViT-B/16 (for StableRep, this refers to 35 SimCLR-equivalent epochs). We observed that CLIP started to overfit around 30 epochs. But StableRep did not overfit with this schedule (see Table 6c for results with longer training). For StableRep, we additionally apply random downsample augmentation (see Appendix A.1 for details and how such downsample affects different methods).

ImageNet. Table 1 presents the results of linear probing on ImageNet. For StableRep, we prepend a BatchNorm layer without affine transformation to the linear classifier (see Appendix A.5 for more details). We observed that training SimCLR on synthetic images yields an improvement of 2.2% top-1 accuracy on CC12M and 1.0% on RedCaps when compared to real images. However, the accuracy of CLIP drops by 2.6% on CC12M and 2.7% on RedCaps when trained on synthetic images (see Section 5 for more discussion). On the other hand, our method StableRep outperforms CLIP trained on real images, with improvements of 3.2% and 2.6% for CC12M and RedCaps, respectively.

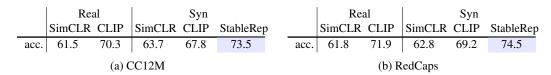


Table 1: Comparison under the linear probing protocol on ImageNet [15]; measuring top-1 accuracy on a frozen pre-trained backbone. We compare our StableRep with SimCLR [10] and CLIP [58] with either synthetic or real images, on CC12M [9] and RedCaps [16]. All models are pre-trained with 35 epochs using ViT-B/16 [18].

Linear classification on more datasets. We followed the approach of SimCLR [10] and BYOL [25] to assess the generality of our learned representations across different image domains. Specifically, we performed linear classification on 11 image classification datasets introduced by [40]. The results are reported in Table 2, and the relative performance is consistent with that on ImageNet. Notably, our proposed method, StableRep, achieves the highest accuracy on all of the 11 datasets.

		CIFAR-10	CIFAR-100	Aircraft	Cars	DID	Flowers	Pers	SULASO1	Calleoltr10	Food-101	VOC2001	Average
Real	SimCLR CLIP	88.3 94.0	70.3 79.0	47.1 53.2		76.2 75.7		70.1 86.7	65.4 72.5	83.8 92.7	75.0 81.6	81.2 86.1	72.3 81.2
Syn	SimCLR CLIP StableRep	87.3	65.2 69.5 84.1	53.5	79.5	75.8	95.4	85.8	69.2	81.7 90.9 94.6	78.3	81.8 84.5 87.2	72.7 79.1 83.7

Table 2: Linear probing experiments on image datasets from various domains. Pre-training is conduceted on CC12M, with either synthetic or real images. Best results for each dataset are highlighted with **bold**.

²We verified our CLIP implementation by comparing to prior work [51] on CC12M. With ViT-B/16, our CLIP achieved 40.2% zero-shot and 70.3% linear accuracy on ImageNet (*v.s.* 36.0% and 69.0% in [51]).

		CIFAR-10	CIFAR-100	Aircraft	Cass	DID	Flowers	Pets	SULASI	Cateotr-101	FootilOl	Average
Real	SimCLR	64.0	70.4	40.7	50.9	82.2	92.1	74.4	94.0	90.4	70.4	73.0
	CLIP	77.5	82.1	62.0	90.9	83.3	97.6	91.1	97.2	98.2	87.0	86.7
Syn	SimCLR	50.0	58.9	45.2	54.2	79.8	92.0	74.6	92.9	89.1	71.0	70.8
	CLIP	63.1	73.5	61.3	92.5	81.7	96.9	91.5	96.7	96.8	82.5	83.7
	StableRep	92.3	91.8	62.6	91.8	86.4	98.2	91.7	97.3	98.8	87.3	89.8

Table 3: Few-shot experiments. We report 5-way, 5-shot classification performance. Best results for each dataset are highlighted with **bold**.

Few-shot image classification. Prior work [80, 83, 17] has shown that representation learning is the key for few-shot image classification. A simple classifier on top of frozen representation is sufficient to achieve strong results. We perform 5-way, 5-shot classification following the setup in [83, 19]. As shown in Table 3, StableRep stands out on 9 out of the 10 datasets.

	MAE		Stab	oleRep	
	IN1k, Real	cc12m, 35ep	cc12m, 105ep	redcaps, 35ep	redcaps, 105ep
mIoU	48.1	48.8	49.4	47.3	48.4

Table 4: ADE20k semantic segmentation (mIoU) using UperNet. StableRep models are trained by 35 or 105 SimCLR-equivalent epochs.

Semantic segmentation. We fine-tune pre-trained StableRep models on ADE20k [91] using Uper-Net [86]. For this evaluation, StableRep is pre-trained for 35 or 105 epochs. Table 4 shows that StableRep trained on synthetic data is able to outperform MAE trained on the real ImageNet images, despite StableRep has no masked image modeling which benefits dense prediction tasks.

4.2 Ablation analysis

For simplicity, ablation studies in this section do not use the random downsample augmentation in pre-training or prepend an extra BatchNorm layer to the linear classifier.

The design choice of m (number of synthetic images per caption) is one of the key design choices for our approach. Therefore we study the following two factors relevant to m on CC3M captions (2.7 million after de-duplication).

l	1	2	4	6	8	10	m	1	2	4	6	8	10
acc.	61.2	64.2	65.6	66.0	66.2	66.2	acc.	60.5	68.7	69.6	69.6	69.8	69.5

(a) Given a generation budget T, we use T/l captions and generate l images per caption. When l = 1, we train a SimCLR model.

(b) Given a batch size of C, we form each batch by sampling C/m captions and m images per caption. We "abuse" m = 1 to represent SimCLR.

Table 5: Ablation experiments on CC3M. ImageNet linear probing results with design choices relevant to data generation parameter l, and batch sampling parameter m.

Fixed generation budget. We first study the question: given a fixed value for the number of total synthetic images generated (T), should we generate more images per caption (l), and therefore use fewer captions (T/l) or the reverse. We assume an image budget of T = 2.7 million. During training, we use the same total batch size (8192) for all l, and set the sampling parameter m as l. Table 5a presents the results. There is a clear benefit of generating more than 1 image per caption, e.g., l = 8 improves over l = 1 by 4.8%. But this benefit saturates around l = 10. We thus generate 10 images per caption for our final experiments.

How to form the batch. Suppose we have generated 10 images for each of the 2.7 million captions. Now given a fixed batch size, i.e., n * m = C (recall that n is the number of captions, m is the number of images per caption, inside each batch), a larger m encourages stronger invariance of images from the same caption, while larger n incorporates more negatives and thus encourages better separability

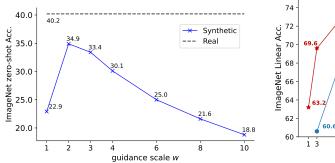
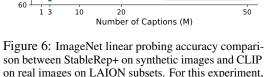


Figure 5: ImageNet zero-shot accuracy with different Stable Diffusion generation guidance scale *w*, using CLIP as pre-training.



only 2 images are generated for each caption.

5x Less

StableRep+

Real CLIP

71,

of representations. To study this trade-off, we vary the sampling parameter m from 2 to 10 while keeping n = C/m. As shown in Table 5b, The linear probing accuracy are similar between m = 4 and m = 10 (peak at m = 8 with 69.8% accuracy), showing the robustness of StableRep w.r.t. m. We choose m = 6 as our default setup. We "abuse" m = 1 to represent SimCLR.

After the above study, we continue to ablate the following factors on CC12M and RedCaps.

Case	IN	avg.	Size	IN	avg.	Epochs	CC12M	RedCaps
small	72.8	82.2	ViT-B/16	72.8	82.2	35	72.8	73.7
large	70.8	80.4	ViT-L/16	74.7	82.9	70	75.0	76.3
mixed	71.9	81.5				105	75.7	76.7

(a) **Guidance scale** w. Smaller w (b) **Model size.** Our approach (c) **Training epochs.** Longer trainyields better linear accuracy. scales up with model size. ing further improves accuracy.

Table 6: Ablation experiments by pre-training on CC12M or RedCaps. We report linear probing accuracy on ImageNet (IN) and/or average accuracy over the 11 fine-grained classification datasets (avg.). The colored cell indicates the default setup on each dataset: ViT-B/16 trained for 35 epochs with small guidance scale w.

Guidance score for training. We consider three configurations for the classifier free guidance scale w: (1) large scale $-w \in \{8, 10\}$; (2) small scale $-w \in \{2, 3\}$; (3) mixed scale $-w \in \{2, 3, 4, 5, 6, 8, 10, 12\}$. As shown in Table 6a, small scale gives the best linear transfer accuracy on ImageNet and fine-grained classification datasets. This is possibly because smaller w leads to larger intra-caption variation between generated images, which enforces StableRep to learn stronger invariance. This is different from SimCLR which requires larger w (recall Section 2.1), as SimCLR only models intra-image invariance and thus higher image quality (larger w) helps more.

Model scale. We switch the backbone architecture to ViT-L/16. Table 6b presents the results. The accuracy improves by 1.9% on ImageNet linear probing and 0.7% on the average over fine-grained classification datasets. We found that pre-training with ViT-L was unstable. The loss kept exploding to NaN, and we resumed from the checkpoint before NaN. But this led to a higher convergent loss than ViT-B (ViT-L loss is lower before exploding). This may partly be due to the usage of BatchNorm.

Longer training. To investigate the scaling behavior of StableRep w.r.t. training compute, we further increase the pre-training computation budget to 2x and 3x epochs, and report the linear probing accuracy on ImageNet in Table 6c. The results indicate that StableRep scales well with longer training, e.g., improving by 2.2 for 2x and 2.9 for 3x on CC12M pre-training, and by 2.6 for 2x and 3.0 for 3x on RedCaps pre-training.

5 Adding Language Supervision

How would training CLIP using synthetic images work? We study this question by generating a copy (one image per caption) for each guidance scale w in $\{1, 2, 3, 4, 6, 8, 10\}$ and training CLIP using



Figure 7: Examples of misalignment between input text and synthesized image, which can lead to suboptimal performance for CLIP trained on synthetic images. **Upper:** require headhammer shark but Stable Diffusion often generates sharks without headhammer; **Lower:** "Andrex Puppies" is a brand of toilet rolls.

each copy. Figure 5 plots the zero-shot ImageNet accuracy. Contrary to SSL methods, CLIP favors lower w. With the optimal w = 2, CLIP achieves 34.9% zero-shot accuracy. This is 5.4% lower than training on real images (40.2%). Such gap may be explained by misalignment between the generated images and the input text, shown in Figure 7. This is especially true for fine-grained classes.

We can add language supervision to StableRep by adding $0.5 * (\mathcal{L}_{i2t} + \mathcal{L}_{t2i})$ to StableRep loss, where \mathcal{L}_{i2t} , \mathcal{L}_{t2i} are image-to-text and text-to-image contrastive losses described by Eq. 4. Adding supervision improves StableRep from 72.8% to 74.4% on CC12M and from 73.7% to 75.4% on RedCaps for ImageNet linear probing. We term it as StableRep+. We then further scale StableRep+ to a randomly selected 50M subset of LAION-400M [70]. For this experiment, we only generate 2 images per caption with w = 2, and train CLIP with *real* images and StableRep+ with *synthetic* images using different scales of random subsets of the 50M data. We plot the results in Figure 6. StableRep+ consistently achieves better accuracy than CLIP. Noteably, StableRep+ with 10M captions outperforms CLIP with 50M captions, yielding a 5x time caption efficiency (2.5x image efficiency).

5.1 Fairness and compositionality

We further study the fairness and compositional understanding of the learned models on FairFace [37] and ARO [89] benchmarks, respectively. The results are presented in Table 7.

				FairFace		ARO
		pre-train data	mean acc.	best-class acc.	worst-class acc.	relation acc.
m	CLIP	Real	28.2	60.2	0.3	46.4
cc12m		Syn	30.4	64.0	3.1	50.0
5	StableRep+	Syn	37.2	74.9	10.0	47.3
sdı	CLIP	Real	9.3	31.1	0.4	59.0
redcaps		Syn	22.3	52.4	1.0	56.0
re	StableRep+	Syn	27.3	64.4	2.1	52.3

Table 7: Results of fairness and compositionality evaluation.

Fairness. We perform zero-shot classificaton on FairFace. We jointly classify both races and genders, e.g., treating *Black male*, *Black female*, *Indian female*, and so on as different classes at the same time. For cc12m models, CLIP with real data only achieved 0.3% accuracy with *Southeast Asian male* class, and CLIP wth synthetic data improves this class to 3.1%, while our StableRep+ furthers it to 27.2%. For redcaps models, real CLIP only has 0.4% accuracy for *East Asian Male*, while StableRep+ improves this class to 22.8%. In summary, training with synthetic data is able to improve the worst class accuracy. However, a obvious geographic bias still exists in all models.

Compositionality. The results of compositionality evaluation are less clear. While training with synthetic data on cc12m slightly improves the relational understanding, an accuracy drop is observed in models trained with synthetic data on redcaps. An in-depth investigation may be further needed.

6 Related Work

Text-to-Image generative models. Text-to-image models trained on large image and text pairs have recently enabled the creation of rich and diverse images encompassing many genres and themes [7, 61, 67, 88]. The resulting creations have become a sensation, with Stable Diffusion having

millions of downloads and many tools for image manipulation built on top [66, 38, 90]. Most of these models are built on denoising diffusion models [31, 73] with some notable exceptions [8, 7]. In this paper, we leverage this latest generation of diffusion-based pre-trained generative models for the task of representation learning.

Visual representation learning. Early approaches for visual representation learning often relied on pretext tasks such as inpainting [56] to train image encoders. More recent advancements have shown that mask image modeling, a form of self-supervised training, can be highly effective. In particular, Masked Autoencoder (MAE) [26] has demonstrated significant improvements in downstream fine-tuning performance. Another line of research focuses on contrastive learning, which aims to learn visual representations by maximizing agreement between two augmented views of the same image while distinguishing it from negative examples [10, 78, 54, 84, 27, 79]. Meanwhile CLIP [58] and its subsequent works [51] leverage contrastive learning to train image representations using language supervision, leading to impressive transferability across various tasks.

Learning from synthetic data. It has been common to train machine learning models with synthetic data in different domains [72, 81, 14, 63, 44, 64, 50, 43, 76, 87, 29, 49]. In computer vision, synthetic images have been used as a source for training models, such as optical flow [48, 23], autonomous driving [1], semantic segmentation [12, 62], object detection [65, 57], human pose estimation [82, 34] or classification [2, 69, 28]. The closest set of work are the ones that conduct representation learning on synthetic images [60, 45, 4, 35]. In [60], a model is trained to perform multi-task learning on synthetic images. The main method in [45, 4, 35] is to manipulate the latent variable of deep generative models [45, 4, 35] or image generation procedures [4], to form meaningful synthetic images for their representation learning methods. Our method falls into this category, but we use text-to-image diffusion models, which have also been explored by [2, 28, 69]. The key difference is that they conducted supervised learning while we use synthetic data for pre-training representations.

7 Conclusion, Limitations and Broader Impact

We have shown that solely synthetic data generated from state of the art text-to-image models can be used to train powerful visual representations. By harnessing the stochastic nature of Stable Diffusion in combination with a multi-positive contrastive loss, our approach yields a representation that surpasses the performance achieved through training on real data alone. Through a series of experiments, we establish that pre-training with synthetic datasets of varying scales yields impressive results across different downstream tasks, including linear probing and few-shot classification. Interestingly, we discover that even vanilla self-supervised methods trained on synthetic data can either outperform or achieve comparable results to those trained on real data.

Despite demonstrating the potential of training with synthetic data, this paper acknowledges its limitations. Firstly, we have yet to comprehend the reasons behind the effectiveness of training self-supervised methods on synthetic images compared to an equal amount of real images. It is possible that this observation is confined to our particular evaluation methodology. Furthermore, the current image generation process remains slow, with approximately 0.8s per image on a A100 GPU or 2.2s per image on a V100 GPU while xFormers is enabled. Consequently, we are not able to train StableRep models with non-repetitive images synthesized online. Additionally, we have not addressed the issue of semantic mismatch between the input prompts and the generated images, which may impact the quality and usefulness of the synthetic data. Moreover, synthetic data has the potential to exacerbate biases due to mode collapse and a predisposition to output "prototypical" images. Lastly, image attribution becomes a challenge when working with synthetic data.

Broader impacts. This paper focuses on the fundamentals of visual representation learning, and we believe it will be beneficial to the practice of this field. Our method presents an immediate application by reducing the reliance on collecting a vast amount of real images for learning representations. This approach brings potential benefits in terms of cost-effectiveness and minimizing biases introduced through human collection and curation processes. However, it is important to acknowledge that our method relies on text-to-image generative models trained on large-scale, uncurated web data. Such data may conceal social biases and errors that would have been exposed through human curation. Additionally, we must recognize that the text prompts we employed are not completely bias-free; the selection of prompts influences the synthesized images. Thus, the choice of prompts assumes a role similar to the selection of real images for self-supervised visual representation learning.

Acknowledgements

We would like to thank anonymous reviewers and Shumeet Baluja for reviewing our manuscript and providing many helpful comments and suggestions. We also appreciate the helpful discussions and the general supports from the VisCam teammates in Google Research.

References

- Hassan Abu Alhaija, Siva Karthik Mustikovela, Lars Mescheder, Andreas Geiger, and Carsten Rother. Augmented reality meets computer vision: Efficient data generation for urban driving scenes. *IJCV*, 2018. 10
- [2] Shekoofeh Azizi, Simon Kornblith, Chitwan Saharia, Mohammad Norouzi, and David J Fleet. Synthetic data from diffusion models improves imagenet classification. arXiv preprint arXiv:2304.08466, 2023. 10
- [3] Yogesh Balaji, Seungjun Nah, Xun Huang, Arash Vahdat, Jiaming Song, Karsten Kreis, Miika Aittala, Timo Aila, Samuli Laine, Bryan Catanzaro, et al. ediffi: Text-to-image diffusion models with an ensemble of expert denoisers. *arXiv preprint arXiv:2211.01324*, 2022. 2
- [4] Manel Baradad Jurjo, Jonas Wulff, Tongzhou Wang, Phillip Isola, and Antonio Torralba. Learning to see by looking at noise. In *NeurIPS*, 2021. 10
- [5] Lukas Bossard, Matthieu Guillaumin, and Luc Van Gool. Food-101–mining discriminative components with random forests. In *ECCV*, 2014. 19
- [6] Mathilde Caron, Hugo Touvron, Ishan Misra, Hervé Jégou, Julien Mairal, Piotr Bojanowski, and Armand Joulin. Emerging properties in self-supervised vision transformers. In *ICCV*, 2021. 3, 4, 16, 18
- [7] Huiwen Chang, Han Zhang, Jarred Barber, AJ Maschinot, Jose Lezama, Lu Jiang, Ming-Hsuan Yang, Kevin Murphy, William T Freeman, Michael Rubinstein, et al. Muse: Text-to-image generation via masked generative transformers. *arXiv preprint arXiv:2301.00704*, 2023. 2, 9, 10
- [8] Huiwen Chang, Han Zhang, Lu Jiang, Ce Liu, and William T Freeman. Maskgit: Masked generative image transformer. In *CVPR*, 2022. 10
- [9] Soravit Changpinyo, Piyush Sharma, Nan Ding, and Radu Soricut. Conceptual 12m: Pushing web-scale image-text pre-training to recognize long-tail visual concepts. In *CVPR*, 2021. 2, 3, 5, 6
- [10] Ting Chen, Simon Kornblith, Mohammad Norouzi, and Geoffrey Hinton. A simple framework for contrastive learning of visual representations. In *ICML*, 2020. 3, 6, 10, 16, 17, 18
- [11] Xinlei Chen, Saining Xie, and Kaiming He. An empirical study of training self-supervised vision transformers. In *ICCV*, 2021. 3, 4, 16, 18
- [12] Yuhua Chen, Wen Li, Xiaoran Chen, and Luc Van Gool. Learning semantic segmentation from synthetic data: A geometrically guided input-output adaptation approach. In CVPR, 2019. 10
- [13] Mircea Cimpoi, Subhransu Maji, Iasonas Kokkinos, Sammy Mohamed, and Andrea Vedaldi. Describing textures in the wild. In CVPR, 2014. 19
- [14] Yabo Dan, Yong Zhao, Xiang Li, Shaobo Li, Ming Hu, and Jianjun Hu. Generative adversarial networks (gan) based efficient sampling of chemical composition space for inverse design of inorganic materials. *NPJ Computational Materials*, 2020. 10
- [15] Jia Deng, Wei Dong, Richard Socher, Li-Jia Li, Kai Li, and Li Fei-Fei. Imagenet: A large-scale hierarchical image database. In CVPR, 2009. 2, 3, 6
- [16] Karan Desai, Gaurav Kaul, Zubin Aysola, and Justin Johnson. Redcaps: Web-curated image-text data created by the people, for the people. *arXiv preprint arXiv:2111.11431*, 2021. 2, 5, 6

- [17] Guneet S Dhillon, Pratik Chaudhari, Avinash Ravichandran, and Stefano Soatto. A baseline for few-shot image classification. arXiv preprint arXiv:1909.02729, 2019. 7
- [18] Alexey Dosovitskiy, Lucas Beyer, Alexander Kolesnikov, Dirk Weissenborn, Xiaohua Zhai, Thomas Unterthiner, Mostafa Dehghani, Matthias Minderer, Georg Heigold, Sylvain Gelly, et al. An image is worth 16x16 words: Transformers for image recognition at scale. *arXiv preprint arXiv:2010.11929*, 2020. 3, 5, 6
- [19] Mohamed El Banani, Karan Desai, and Justin Johnson. Learning visual representations via language-guided sampling. In CVPR, 2023. 7, 18
- [20] Linus Ericsson, Henry Gouk, and Timothy M Hospedales. How well do self-supervised models transfer? In CVPR, 2021. 18
- [21] Mark Everingham, Luc Van Gool, Christopher KI Williams, John Winn, and Andrew Zisserman. The pascal visual object classes (voc) challenge. *IJCV*, 2010. 19
- [22] Li Fei-Fei, Robert Fergus, and Pietro Perona. One-shot learning of object categories. TPAMI, 2006. 19
- [23] Philipp Fischer, Alexey Dosovitskiy, Eddy Ilg, Philip Häusser, Caner Hazırbaş, Vladimir Golkov, Patrick Van der Smagt, Daniel Cremers, and Thomas Brox. Flownet: Learning optical flow with convolutional networks. arXiv preprint arXiv:1504.06852, 2015. 10
- [24] Athinodoros S Georghiades, David J Kriegman, and PN Belhurneur. Illumination cones for recognition under variable lighting: Faces. In CVPR, 1998. 2
- [25] Jean-Bastien Grill, Florian Strub, Florent Altché, Corentin Tallec, Pierre Richemond, Elena Buchatskaya, Carl Doersch, Bernardo Avila Pires, Zhaohan Guo, Mohammad Gheshlaghi Azar, et al. Bootstrap your own latent-a new approach to self-supervised learning. In *NeurIPS*, 2020. 3, 4, 6, 16, 17, 18
- [26] Kaiming He, Xinlei Chen, Saining Xie, Yanghao Li, Piotr Dollár, and Ross Girshick. Masked autoencoders are scalable vision learners. In *CVPR*, 2022. 3, 10
- [27] Kaiming He, Haoqi Fan, Yuxin Wu, Saining Xie, and Ross Girshick. Momentum contrast for unsupervised visual representation learning. arXiv:1911.05722, 2019. 10
- [28] Ruifei He, Shuyang Sun, Xin Yu, Chuhui Xue, Wenqing Zhang, Philip Torr, Song Bai, and Xiaojuan Qi. Is synthetic data from generative models ready for image recognition? arXiv preprint arXiv:2210.07574, 2022. 10
- [29] Xuanli He, Islam Nassar, Jamie Kiros, Gholamreza Haffari, and Mohammad Norouzi. Generate, annotate, and learn: Nlp with synthetic text. *TACL*, 2022. 10
- [30] Geoffrey E Hinton, Peter Dayan, Brendan J Frey, and Radford M Neal. The "wake-sleep" algorithm for unsupervised neural networks. *Science*, 1995. 2
- [31] Jonathan Ho, Ajay Jain, and Pieter Abbeel. Denoising diffusion probabilistic models. In *NeurIPS*, 2020. 2, 10
- [32] Jonathan Ho and Tim Salimans. Classifier-free diffusion guidance. *arXiv preprint arXiv:2207.12598*, 2022. 3
- [33] Sergey Ioffe and Christian Szegedy. Batch normalization: Accelerating deep network training by reducing internal covariate shift. In *ICML*, 2015. 5
- [34] Catalin Ionescu, Dragos Papava, Vlad Olaru, and Cristian Sminchisescu. Human3. 6m: Large scale datasets and predictive methods for 3d human sensing in natural environments. *TPAMI*, 2013. 10
- [35] Ali Jahanian, Xavier Puig, Yonglong Tian, and Phillip Isola. Generative models as a data source for multiview representation learning. arXiv preprint arXiv:2106.05258, 2021. 2, 10

- [36] Minguk Kang, Jun-Yan Zhu, Richard Zhang, Jaesik Park, Eli Shechtman, Sylvain Paris, and Taesung Park. Scaling up gans for text-to-image synthesis. arXiv preprint arXiv:2303.05511, 2023. 2
- [37] Kimmo Kärkkäinen and Jungseock Joo. Fairface: Face attribute dataset for balanced race, gender, and age. arXiv preprint arXiv:1908.04913, 2019. 9
- [38] Bahjat Kawar, Shiran Zada, Oran Lang, Omer Tov, Huiwen Chang, Tali Dekel, Inbar Mosseri, and Michal Irani. Imagic: Text-based real image editing with diffusion models. arXiv preprint arXiv:2210.09276, 2022. 10
- [39] Prannay Khosla, Piotr Teterwak, Chen Wang, Aaron Sarna, Yonglong Tian, Phillip Isola, Aaron Maschinot, Ce Liu, and Dilip Krishnan. Supervised contrastive learning. arXiv:2004.11362, 2020. 5
- [40] Simon Kornblith, Jonathon Shlens, and Quoc V Le. Do better imagenet models transfer better? In CVPR, 2019. 6
- [41] Jonathan Krause, Michael Stark, Jia Deng, and Li Fei-Fei. 3d object representations for fine-grained categorization. In *ICCV workshop*, 2013. 19
- [42] Alex Krizhevsky and Geoffrey Hinton. Learning multiple layers of features from tiny images. *Tech Report*, 2009. 19
- [43] Varun Kumar, Ashutosh Choudhary, and Eunah Cho. Data augmentation using pre-trained transformer models. *arXiv preprint arXiv:2003.02245*, 2020. 10
- [44] Jason Li, Ravi Gadde, Boris Ginsburg, and Vitaly Lavrukhin. Training neural speech recognition systems with synthetic speech augmentation. arXiv preprint arXiv:1811.00707, 2018. 10
- [45] Hao Liu, Tom Zahavy, Volodymyr Mnih, and Satinder Singh. Palm up: Playing in the latent manifold for unsupervised pretraining. arXiv preprint arXiv:2210.10913, 2022. 10
- [46] Ilya Loshchilov and Frank Hutter. Decoupled weight decay regularization. *arXiv preprint arXiv:1711.05101*, 2017. 6
- [47] Subhransu Maji, Esa Rahtu, Juho Kannala, Matthew Blaschko, and Andrea Vedaldi. Finegrained visual classification of aircraft. arXiv preprint arXiv:1306.5151, 2013. 19
- [48] Nikolaus Mayer, Eddy Ilg, Philip Hausser, Philipp Fischer, Daniel Cremers, Alexey Dosovitskiy, and Thomas Brox. A large dataset to train convolutional networks for disparity, optical flow, and scene flow estimation. In *CVPR*, 2016. 10
- [49] Yu Meng, Jiaxin Huang, Yu Zhang, and Jiawei Han. Generating training data with language models: Towards zero-shot language understanding. arXiv preprint arXiv:2202.04538, 2022. 10
- [50] Masato Mimura, Sei Ueno, Hirofumi Inaguma, Shinsuke Sakai, and Tatsuya Kawahara. Leveraging sequence-to-sequence speech synthesis for enhancing acoustic-to-word speech recognition. In SLT, 2018. 10
- [51] Norman Mu, Alexander Kirillov, David Wagner, and Saining Xie. Slip: Self-supervision meets language-image pre-training. In ECCV, 2022. 6, 10, 18
- [52] Sameer A Nene, Shree K Nayar, Hiroshi Murase, et al. Columbia object image library (coil-20). Tech Report, 1996. 2
- [53] Maria-Elena Nilsback and Andrew Zisserman. Automated flower classification over a large number of classes. In *Indian Conference on Computer Vision, Graphics & Image Processing*, 2008. 19
- [54] Aaron van den Oord, Yazhe Li, and Oriol Vinyals. Representation learning with contrastive predictive coding. *arXiv preprint arXiv:1807.03748*, 2018. 5, 10

- [55] Omkar M Parkhi, Andrea Vedaldi, Andrew Zisserman, and CV Jawahar. Cats and dogs. In CVPR, 2012. 19
- [56] Deepak Pathak, Philipp Krahenbuhl, Jeff Donahue, Trevor Darrell, and Alexei A Efros. Context encoders: Feature learning by inpainting. In *CVPR*, 2016. 10
- [57] Xingchao Peng, Baochen Sun, Karim Ali, and Kate Saenko. Learning deep object detectors from 3d models. In CVPR, 2015. 10
- [58] Alec Radford, Jong Wook Kim, Chris Hallacy, Aditya Ramesh, Gabriel Goh, Sandhini Agarwal, Girish Sastry, Amanda Askell, Pamela Mishkin, Jack Clark, et al. Learning transferable visual models from natural language supervision. In *ICML*, 2021. 2, 6, 10, 18, 19
- [59] Aditya Ramesh, Prafulla Dhariwal, Alex Nichol, Casey Chu, and Mark Chen. Hierarchical text-conditional image generation with clip latents. arXiv preprint arXiv:2204.06125, 2022. 2
- [60] Zhongzheng Ren and Yong Jae Lee. Cross-domain self-supervised multi-task feature learning using synthetic imagery. In CVPR, 2018. 10
- [61] Robin Rombach, Andreas Blattmann, Dominik Lorenz, Patrick Esser, and Björn Ommer. High-resolution image synthesis with latent diffusion models. In *CVPR*, 2022. 1, 2, 9, 20
- [62] German Ros, Laura Sellart, Joanna Materzynska, David Vazquez, and Antonio M Lopez. The synthia dataset: A large collection of synthetic images for semantic segmentation of urban scenes. In CVPR, 2016. 10
- [63] Andrew Rosenberg, Yu Zhang, Bhuvana Ramabhadran, Ye Jia, Pedro Moreno, Yonghui Wu, and Zelin Wu. Speech recognition with augmented synthesized speech. In *ASRU*, 2019. 10
- [64] Nick Rossenbach, Albert Zeyer, Ralf Schlüter, and Hermann Ney. Generating synthetic audio data for attention-based speech recognition systems. In *ICASSP*, 2020. 10
- [65] Artem Rozantsev, Vincent Lepetit, and Pascal Fua. On rendering synthetic images for training an object detector. *Computer Vision and Image Understanding*, 2015. 10
- [66] Nataniel Ruiz, Yuanzhen Li, Varun Jampani, Yael Pritch, Michael Rubinstein, and Kfir Aberman. Dreambooth: Fine tuning text-to-image diffusion models for subject-driven generation. arXiv preprint arXiv:2208.12242, 2022. 10
- [67] Chitwan Saharia, William Chan, Saurabh Saxena, Lala Li, Jay Whang, Emily L Denton, Kamyar Ghasemipour, Raphael Gontijo Lopes, Burcu Karagol Ayan, Tim Salimans, et al. Photorealistic text-to-image diffusion models with deep language understanding. In *NeurIPS*, 2022. 2, 9
- [68] Ferdinando S Samaria and Andy C Harter. Parameterisation of a stochastic model for human face identification. In *IEEE workshop on applications of computer vision*, 1994. 2
- [69] Mert Bulent Sariyildiz, Karteek Alahari, Diane Larlus, and Yannis Kalantidis. Fake it till you make it: Learning transferable representations from synthetic imagenet clones. In CVPR, 2023. 10
- [70] Christoph Schuhmann, Richard Vencu, Romain Beaumont, Robert Kaczmarczyk, Clayton Mullis, Aarush Katta, Theo Coombes, Jenia Jitsev, and Aran Komatsuzaki. Laion-400m: Open dataset of clip-filtered 400 million image-text pairs. arXiv preprint arXiv:2111.02114, 2021. 9
- [71] Piyush Sharma, Nan Ding, Sebastian Goodman, and Radu Soricut. Conceptual captions: A cleaned, hypernymed, image alt-text dataset for automatic image captioning. In *ACL*, 2018. 3, 5
- [72] David Silver, Julian Schrittwieser, Karen Simonyan, Ioannis Antonoglou, Aja Huang, Arthur Guez, Thomas Hubert, Lucas Baker, Matthew Lai, Adrian Bolton, et al. Mastering the game of go without human knowledge. *Nature*, 2017. 10
- [73] Jascha Sohl-Dickstein, Eric Weiss, Niru Maheswaranathan, and Surya Ganguli. Deep unsupervised learning using nonequilibrium thermodynamics. In *ICML*, 2015. 2, 10

- [74] Jiaming Song, Chenlin Meng, and Stefano Ermon. Denoising diffusion implicit models. arXiv preprint arXiv:2010.02502, 2020. 20
- [75] Richard S Sutton. Dyna, an integrated architecture for learning, planning, and reacting. ACM Sigart Bulletin, 1991. 2
- [76] Rohan Taori, Ishaan Gulrajani, Tianyi Zhang, Yann Dubois, Xuechen Li, Carlos Guestrin, Percy Liang, and Tatsunori B Hashimoto. Alpaca: A strong, replicable instruction-following model. *Stanford Center for Research on Foundation Models.*, 2023. 10
- [77] Yonglong Tian, Olivier J Henaff, and Aäron van den Oord. Divide and contrast: Self-supervised learning from uncurated data. In *ICCV*, 2021. 3
- [78] Yonglong Tian, Dilip Krishnan, and Phillip Isola. Contrastive multiview coding. arXiv:1906.05849, 2019. 10, 18
- [79] Yonglong Tian, Chen Sun, Ben Poole, Dilip Krishnan, Cordelia Schmid, and Phillip Isola. What makes for good views for contrastive learning? In *NeurIPS*, 2020. 10
- [80] Yonglong Tian, Yue Wang, Dilip Krishnan, Joshua B Tenenbaum, and Phillip Isola. Rethinking few-shot image classification: a good embedding is all you need? In ECCV, 2020. 7
- [81] Allan Tucker, Zhenchen Wang, Ylenia Rotalinti, and Puja Myles. Generating high-fidelity synthetic patient data for assessing machine learning healthcare software. NPJ digital medicine, 2020. 10
- [82] Gul Varol, Javier Romero, Xavier Martin, Naureen Mahmood, Michael J Black, Ivan Laptev, and Cordelia Schmid. Learning from synthetic humans. In CVPR, 2017. 10
- [83] Yan Wang, Wei-Lun Chao, Kilian Q Weinberger, and Laurens van der Maaten. Simpleshot: Revisiting nearest-neighbor classification for few-shot learning. arXiv preprint arXiv:1911.04623, 2019. 7
- [84] Zhirong Wu, Yuanjun Xiong, Stella X Yu, and Dahua Lin. Unsupervised feature learning via non-parametric instance discrimination. In CVPR, 2018. 10
- [85] Jianxiong Xiao, James Hays, Krista A Ehinger, Aude Oliva, and Antonio Torralba. Sun database: Large-scale scene recognition from abbey to zoo. In CVPR, 2010. 19
- [86] Tete Xiao, Yingcheng Liu, Bolei Zhou, Yuning Jiang, and Jian Sun. Unified perceptual parsing for scene understanding. In ECCV, 2018. 7
- [87] Yiben Yang, Chaitanya Malaviya, Jared Fernandez, Swabha Swayamdipta, Ronan Le Bras, Ji-Ping Wang, Chandra Bhagavatula, Yejin Choi, and Doug Downey. Generative data augmentation for commonsense reasoning. arXiv preprint arXiv:2004.11546, 2020. 10
- [88] Jiahui Yu, Yuanzhong Xu, Jing Yu Koh, Thang Luong, Gunjan Baid, Zirui Wang, Vijay Vasudevan, Alexander Ku, Yinfei Yang, Burcu Karagol Ayan, et al. Scaling autoregressive models for content-rich text-to-image generation. arXiv preprint arXiv:2206.10789, 2022. 2, 9
- [89] Mert Yuksekgonul, Federico Bianchi, Pratyusha Kalluri, Dan Jurafsky, and James Zou. When and why vision-language models behave like bags-of-words, and what to do about it? In *ICLR*, 2022. 9
- [90] Lvmin Zhang and Maneesh Agrawala. Adding conditional control to text-to-image diffusion models. arXiv preprint arXiv:2302.05543, 2023. 10
- [91] Bolei Zhou, Hang Zhao, Xavier Puig, Tete Xiao, Sanja Fidler, Adela Barriuso, and Antonio Torralba. Semantic understanding of scenes through the ade20k dataset. *IJCV*, 2019. 7

A Implementation Details

A.1 Downsample augmentation

Synthetic images have constant high resolutions (e.g., 512×512 for Stable Diffusion). We find this leads to a domain gap when transferring to situations involving low resolution images, such as CIFAR-10 or CIFAR-100. To address this issue, we introduce Random Downsample augmentation, which randomly resizes images to a resolution of 64 or 128 (equally probable) and then resizes them back to 224. During pre-training, we apply this augmentation with a probability of 0.05 and prepend it to other augmentations.

In Table 8, we ablate the effects of applying this random downsample augmentation to different pretraining methods. This augmentation brings significant improvements on CIFAR-10 and CIFAR-100 datasets, while maintaining the performance on other datasets. On average this augmentation is more beneficial for pre-training with synthetic images than real ones.

		Downsample	CIFAR-10	CIFAR-100	Aircraft	Cars	DTD	Flowers	Pets	SUN397	Caltech-101	Food-101	VOC2007	Average
	SimCLR		88.3	70.3	47.1	45.5	76.2	92.5	70.1	65.4	83.8	75.0	81.2	72.3
Real	SimCLR	\checkmark	92.3	75.4	47.8	44.4	77.1	91.8	69.2	65.1	84.7	74.9	81.2	73.1 (+0.8)
А	CLIP		94.0	79.0	53.2	75.8	75.7	96.0	86.7	72.5	92.7	81.6	86.1	81.2
	CLIP	\checkmark	95.8	82.9	51.5	76.5	74.7	95.3	87.2	72.5	92.7	81.7	86.2	81.5 (+0.3)
	SimCLR		84.8	65.2	51.0	53.2	74.5	93.3	74.2	65.0	81.7	74.8	81.8	72.7
	SimCLR	\checkmark	92.6	76.2	50.4	53.2	74.7	93.3	74.7	64.8	86.0	74.7	81.2	74.7 (+2.0)
Syn	CLIP		87.3	69.5	53.5	79.5	75.8	95.4	85.8	69.2	90.9	78.3	84.5	79.1
S	CLIP	\checkmark	93.4	78.8	52.4	79.6	75.1	95.0	85.0	69.5	90.9	78.4	84.7	80.3 (+1.2)
	StableRep		90.7	74.4	57.6	80.3	79.0	96.7	87.1	73.2	94.0	83.5	87.2	82.2
	StableRep	\checkmark	96.2	84.1	58.3	80.9	78.1	97.2	87.5	73.0	94.6	83.6	87.2	83.7 (+1.5)

Table 8: We ablate the effects of Random Downsample augmentation on linear probing benchmarks from various domains. This augmentation brings significant improvements on CIFAR-10 and CIFAR-100 datasets, while maintaining the performance on other datasets.

A.2 Standard self-supervised learning

We follow the default settings for standard self-supervised learning algorithms, and present the training details in Table 9 and Table 10. We use the linear lr scaling rule: $lr = base_lr \times bsz/256$. For BYOL [25], we did not follow the hyperparameters (blr = 1.0e-4, wd = 0.03) in [11], as we found our setting here yielded better accuracy. For DINO [6], we did not use the multi-crop strategy and only pre-trained the model with two 224×224 crops.

config	MAE	SimCLR
optimizer	AdamW	AdamW
base learning rate	1.5e-4	2.0e-4
weight decay	0.05	0.1
optimizer momentum	$\beta_1, \beta_2 = 0.9, 0.95$	$\beta_1, \beta_2 = 0.9, 0.98$
batch size	4096	4096
learning rate schedule	cosine decay	cosine decay
epochs	300 (cc3m) / 80 (cc12m)	100 (cc3m) / 35 (cc12m)
warmup epochs	10 (cc3m) / 4 (cc12m)	5 (cc3m) / 1 (cc12m)
augmentation	RandomResizedCrop, Flip	SimCLR Aug. [10]

Table 9: Self-supervised pre-training settings. MAE and SimCLR.

config	DINO	BYOL/MoCo-v3
optimizer	AdamW	AdamW
base learning rate	5.0e-4	1.5e-4
weight decay	0.04 to 0.4, cosine	0.1
optimizer momentum	$\beta_1, \beta_2 = 0.9, 0.999$	$\beta_1, \beta_2 = 0.9, 0.95$
batch size	4096	4096
learning rate schedule	cosine decay	cosine decay
epochs	100 (cc3m) / 35 (cc12m)	100 (cc3m) / 35 (cc12m)
warmup epochs	5 (cc3m) / 2 (cc12m)	5 (cc3m) / 2 (cc12m)
momentum update λ	0.996 to 1, cosine	0.996 to 1, cosine
augmentation	BYOL Aug. [25]	BYOL Aug. [25]
teacher temp. τ_t	0.04 to 0.07 in warmup	
student temp. τ_s	0.1	

Table 10: Self-supervised pre-training settings. DINO, BYOL and MoCo v3.

A.3 StableRep pre-training

The hyperparameterss for StableRep is presented in Table 11. Indeed, they are the same as that in SimCLR. The difference is that the *base_lr* in StableRep is for 512 images while in SimCLR it is for 256 images, because each image in StableRep only has one single crop. We ended up using a batch size of 8256 images, since we trained our model with 32 GPUs and 8192 is not divisible over 32×6 . The computation for StableRep has been converted to SimCLR-equivalent epochs.

config	StableRep
batch size	8256 ($m = 6, n = 1376$)
optimizer	AdamW
base learning rate	2.0e-4
peak learning rate	$base_{lr} \times bsz/512$
weight decay	0.1
optimizer momentum	$\beta_1, \beta_2 = 0.9, 0.98$
learning rate schedule	cosine decay
epochs	35 / 70 / 105
warmup epochs	1.2 / 2.3 / 3.5
augmentation	Downsample Aug. + SimCLR Aug. [10]

Table 11: StableRep pre-training settings	Table 11:	StableRep	pre-training	settings.
---	-----------	-----------	--------------	-----------

A.4 CLIP training

config	CLIP
batch size	8192
optimizer	AdamW
peak learning rate	1e-3
weight decay	0.5
optimizer momentum	$\beta_1, \beta_2 = 0.9, 0.98$
learning rate schedule	cosine decay
epochs	35
warmup epochs	1
augmentation	RandomResizedCrop(scale=(0.5, 1.0))

Table 12: CLIP training settings.

	Model				Vision Transformer							
		size	resolution	dimension	Layers	Width	Heads	Layers	Width	Heads	size	length
	ViT-B/16	16	224	512	12	768	12	12	512	8	49,408	77

Table 13: CLIP encoder details.

We follow the hyperparameter setting used in [51] since it is better than that from the original CLIP [58] paper. Table 12 summarizes the training details, and Table 13 presents the architecture of CLIP encoders. With this training setup, we are able to produce 40.2% ImageNet zero-shot accuracy when training CLIP on CC12M dataset. As a comparison, [51] reports 36.0% using the same architecutre.

A.5 ImageNet linear probing

We follow prior work [11, 6] to train the linear classifier. It has been generally observed that regularization such as weight decay hurts the performance [78]. Following [78, 11], we set weight decay as 0, and only use RandomResizedCrop and RandomHorizontalFlip as data augmentation. We sweep the *base_lr* over $\{0.1, 0.2, 0.5, 1, 2, 5, 10, 20, 50\} \times 10^{-2}$.

config	value
batch size	1024
optimizer	SGD
base learning rate	sweep
weight decay	0
optimizer momentum	0.9
learning rate schedule	cosine decay
epochs	90
augmentation	RandomResizedCrop, Flip

Table 14: ImageNet linear probing settings.

For StableRep trained with 35 epochs, we find that adding an extra BatchNorm layer without affine transformation improves and stablizes the linear probing results. However, this additional BatchNorm does not help when StableRep is trained with a longer schedule, e.g., 105 epochs. We conjecture that BatchNorm is helpful when StableRep is not convergent, and present the comparison in Table 15.

	w/ BN	w/o BN
StableRep, 35 epochs	73.5	71.4
StableRep, 105 epochs	75.2	75.4

Table 15: ImageNet linear probing results w/ or w/o extra BatchNorm layer for the linear classifier.

A.6 Fine-grained linear classification

Following [10, 25, 20], we fit a regularized multinomial logistic regression model on top of the frozen CLS token. In training and testing, we do not perform any data augmentation; images are resized to 224 pixels along the shorter side using bicubic resampling, followed by a center crop of 224×224. We minimize the cross-entropy objective using L-BFGS with ℓ_2 -regularization. We select this ℓ_2 -regularization constant on the validation set over 45 logarithmically spaced values between 10^{-6} and 10^5 . The maximum number of L-BFGS iterations is set to 500.

The details about the fine-grained classification datasets are presented in Table 16.

A.7 Few-shot image classification

Following the settings in [20, 19], we evaluate the 5-way 5-shot performance on 10 different datasets. We do not use data augmentation; images are resized to 224 pixels along the shorter side using

Dataset	Metric	Categories	Train Size	Test Size
CIFAR-10 [42]	Accuracy	10	50,000	10,000
CIFAR-100 [42]	Accuracy	100	50,000	10,000
Aircraft [47]	Mean per class	100	6,667	3,333
Cars [41]	Accuracy	196	8,144	8,041
DTD [13]	Accuracy	47	3,760	1,880
Flowers [53]	Mean per class	102	2,040	6,149
Pets [55]	Mean per class	37	3,680	3,669
SUN397 [<mark>85</mark>]	Accuracy	397	19,850	19,850
Caltech-101 [22]	Mean per class	102	3,060	6,085
Food-101 [5]	Accuracy	101	75,750	25,250
VOC2007 [21]	Mean per class	20	5,011	4,952

Table 16: Details of the fine-grained linear classification datasets.

bicubic resampling, followed by a center crop of 224×224 . We report the mean accuracy of 600 randomly sampled tasks (also known as episodes). For each task, images are randomly sampled from the combination of training, validation and testing sets. We sample 15 query images for each class in every task for evaluation purpose.

B Additional Results

B.1 Fine-grained classification

		CIFAR-10	OFAR-100	Aircraft	Cars	DID	Flowers	Rels	SURSOI	catech-10	Food-101	VOCION	Average
				Pre-	training	g on Red	lcaps for	: 35 epo	chs				
Real	SimCLR	90.2	72.0	46.8	42.8	77.9	94.6	83.0	61.2	82.7	81.3	80.9	73.9
R	CLIP	94.2	78.9	52.9	74.9	73.9	97.8	91.6	66.2	91.6	89.2	85.4	81.5
_	SimCLR	85.1	65.4	48.7	53.7	74.6	95.0	79.6	61.8	84.5	79.7	80.4	73.5
Syn	CLIP	88.7	71.4	53.7	77.3	76.0	96.9	88.2	67.3	90.3	83.7	84.5	79.8
	StableRep	96.7	84.6	57.2	78.8	79.0	98.4	90.9	70.7	94.9	88.1	86.6	84.2
_					Longer	training	g for Sta	bleRep					
2m	35 epochs	96.2	84.1	58.3	80.9	78.1	97.2	87.5	73.0	94.6	83.6	87.2	83.7
cc12m	105 epochs	96.7	84.7	59.2	83.5	80.1	97.3	88.3	74.3	94.7	85.1	87.9	84.7
	35 epochs	96.7	84.6	57.2	78.8	79.0	98.4	90.9	70.7	94.9	88.1	86.6	84.2
redcaps	105 epochs	96.9	85.6	60.2	83.9	80.0	98.5	91.7	72.5	94.8	89.4	87.8	85.6
		0	penAI's	CLIP tr	ained or	n WIT-4	00M (ni	umbers	copied f	from [58])		
	WIT- 400M	96.2	83.1	59.5	86.7	79.2	98.1	93.1	78.4	94.7	92.8	89.2	86.5

Table 17: Linear transfer results on fine-grained datasets. All results are with ViT-B/16. Results of StableRep are marked. **Upper:** different methods pre-trained on RedCaps. **Middle:** StableRep with different training schedules. **Lower:** OpenAI's CLIP trained on WIT-400M dataset. Our StableRep trained with *synthetic* images only is approaching the performance of CLIP trained with 400 millions of real images.

In Table 17, we further present the fine-grained linear classification results by models from RedCaps or models that are trained longer (2x or 3x longer). When pre-training on RedCaps, StableRep achieves the best average accuracy. Longer training of StableRep further improves transferability. Notably, our StableRep trained with *synthetic* images only is approaching the performance of OpenAI's CLIP trained with 400 millions of real images.

B.2 Few-shot image classification

We further summarizes the few-shot image classification results in Table 18. The 95% confidence interval is provided. StableRep stands out on the majority of the evaluated datasets.

		OFAR-10	CIFAR-100	Aircraft	Cars	DID	Flowers	Pots	5111297	Calleon 101	Food-101	Average
					Pre-tra	ining on	cc12m					
Real	SimCLR CLIP									90.4±0.5 98.2±0.2		73.0 86.7
Syn	SimCLR CLIP StableRep	63.1±0.6	73.5±0.7	61.3±1.0	92.5±0.4	81.7±0.6	96.9±0.3	91.5±0.5	96.7±0.2	89.1±0.6 96.8±0.3 98.8±0.2	82.5±0.6	70.8 83.7 89.8
					Pre-trai	ining on	redcaps					
Real	SimCLR CLIP									88.5±0.6 97.8±0.2		74.5 87.3
Syn	SimCLR CLIP StableRep	65.7±0.6	75.7±0.7	55.2±1.0	90.1±0.5	82.6±0.6	98.2±0.2	92.0±0.5	96.3±0.3	88.9±0.5 96.9±0.3 98.9±0.2	88.1±0.5	71.7 84.1 90.0

Table 18: Few-shot image classification results with 95% confidence interval provided. All models here are trained for 35 epochs. **Upper:** pre-training on CC12M dataset. **Upper:** pre-training on RedCaps dataset.

C Image Generation

C.1 Implementation details

We use Stable Diffusion [61] v1.5. During sampling, we generate images by 50 DDIM [74] steps. To accelerate the generation process, we leverage xFormers library for efficient attention computation, which brings down the sampling time to \sim 0.8s per image on a single A100 GPU and \sim 2.3s per image on a V100 GPU.

Image resolution. The image resolution may affect the quality of representations learned by selfsupervised learning algorithms. We try to make a relative fair comparison by storing all synthetic and real images in similar resolutions. The synthetic images generated by Stable Diffusion are 512×512 ; we resized them to 256×256 before storing them on the disk. The real images have various sizes, ranging from less than a hundred of pixels in shorter side to thousands of pixels; we resize the shorter side of all real images to 256.

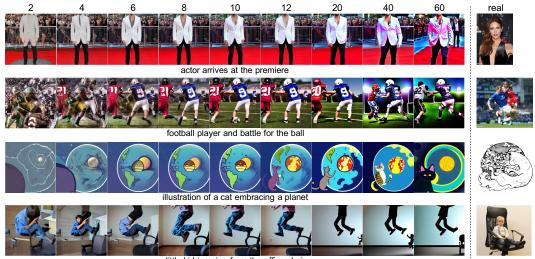
C.2 Generation examples

Some examples of synthetic images are visualized in Figure 8.

D Computation

Synthesis. The slowest part of the StableRep pipeline is the image generation. We use 512 V100 GPUs to synthesize images, which takes \sim 13 hours for every ten million images.

Pre-training. Each of our StableRep models with ViT-B/16 is trained on 4 nodes, each of which has 8 A100 GPUs and 96 CPU cores. It takes \sim 20 hours to complete 35 SimCLR-equivalent epochs of training on CC12M and \sim 23 hours on RedCaps. For ViT-L/16, we use 64 A100 80GB GPUs spread over 8 nodes.



little kid jumping from the office chair

Figure 8: Examples of synthetic images. We show examples for 4 different text prompts. For each prompt, we provide examples synthesized with different guidance scale w, as well as the original real image.