LLMs for Semi-Automated Data Science: Introducing CAAFE for Context-Aware Automated Feature Engineering

Anonymous Author(s) Affiliation Address email

Abstract

As the field of automated machine learning (AutoML) advances, it becomes in-1 creasingly important to incorporate domain knowledge into these systems. We 2 present an approach for doing so by harnessing the power of large language models 3 (LLMs). Specifically, we introduce Context-Aware Automated Feature Engineering 4 (CAAFE), a feature engineering method for tabular datasets that utilizes an LLM to 5 iteratively generate additional semantically meaningful features for tabular datasets 6 based on the description of the dataset. The method produces both Python code for 7 creating new features and explanations for the utility of the generated features. 8

Despite being methodologically simple, CAAFE improves performance on 11 out
 of 14 datasets - boosting mean ROC AUC performance from 0.798 to 0.822 across
 all dataset - similar to the improvement achieved by using a random forest instead
 of logistic regression on our datasets.

Furthermore, CAAFE is interpretable by providing a textual explanation for each generated feature. CAAFE paves the way for more extensive (semi-)automation in data science tasks and emphasizes the significance of context-aware solutions that can extend the scope of AutoML systems. For reproducibility, we release our code and a simple demo.

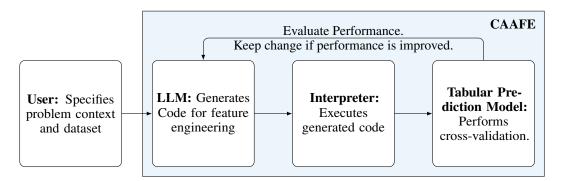


Figure 1: CAAFE accepts a dataset as well as user-specified context information and operates by iteratively proposing and evaluating feature engineering operations.

Submitted to 37th Conference on Neural Information Processing Systems (NeurIPS 2023). Do not distribute.

18 **1** Introduction

Automated machine learning (AutoML; e.g., Hutter et al. (2019)) is very effective at optimizing the machine learning (ML) part of the data science workflow, but existing systems leave tasks such as data engineering and integration of domain knowledge largely to human practitioners. However, model selection, training, and scoring only account for a small percentage of the time spent by data scientists (roughly 23% according to the "State of Data Science"(Anaconda, 2020)). Thus, the most time-consuming tasks, namely data engineering and data cleaning, are only supported to a very limited degree by AutoML tools, if at all.

While the traditional AutoML approach has been fruitful and appropriate given the technical capabili-26 ties of ML tools at the time, large language models (LLMs) may extend the reach of AutoML to cover 27 more of data science and allow it to evolve towards automated data science (De Bie et al., 2022). 28 LLMs encapsulate extensive domain knowledge that can be used to automate various data science 29 tasks, including those that require contextual information. They are, however, not interpretable, or 30 verifiable, and behave less consistently than classical ML algorithms. E.g., even the best LLMs still 31 32 fail to count or perform simple calculations that are easily solved by classical methods (Hendrycks 33 et al., 2021; OpenAI Community, 2021).

In this work, we propose an approach that combines the scalability and robustness of classical ML 34 classifiers (e.g. random forests (Breiman, 2001)) with the vast domain knowledge embedded in LLMs, 35 as visualized in Figure 2. We bridge the gap between LLMs and classical algorithms by using code 36 as an interface that allows LLMs to interact with classical algorithms and provides an interpretable 37 interface to users. Our proposed method, CAAFE, generates Python code that creates semantically 38 meaningful features that improve the performance of downstream prediction tasks in an iterative 39 fashion and with algorithmic feedback as shown in Figure 1. Furthermore, it provides explanations 40 for the utility of generated features. This allows for human-in-the-loop, interpretable AutoML (Lee & 41 Macke, 2020), making it easier for the user to understand a solution, but also to modify and improve 42 on it. Our approach combines the advantages of classical ML (robustness, predictability and a level 43 of interpretability) and LLMs (domain-knowledge and creativity). 44

Automating the integration of domain-knowledge into the AutoML process has clear advantages that 45 extend the scope of existing AutoML methods. These benefits include: i) Reducing the latency from 46 data to trained models; ii) Reducing the cost of creating ML models; iii) Evaluating a more informed 47 space of solutions than previously possible with AutoML, but a larger space than previously possible 48 with manual approaches for integrating domain knowledge; and iv) Enhancing the robustness and 49 reproducibility of solutions, as computer-generated solutions are more easily reproduced. CAAFE 50 demonstrates the potential of LLMs for automating a broader range of data science tasks and 51 highlights the emerging potential for creating more robust and context-aware AutoML tools. 52

53 2 Background

54 2.1 Large Language Models (LLMs)

LLMs are neural networks that are pre-trained on large quantities of raw text data to predict the next 55 word in text documents. Recently, GPT-4 has been released as a powerful and publicly available 56 LLM (OpenAI, 2023a). GPT-4 is a deep neural network that uses a transformer architecture (Vaswani 57 et al., 2017), large-scale pre-training on a diverse corpus of text and fine-tuning using reinforcement 58 learning from human feedback (RLHF) (Ziegler et al., 2019). It achieves state-of-the-art performance 59 on various tasks, such as text generation, summarization, question answering and coding. One can 60 adapt LLMs to a specific task without retraining by writing a prompt (Brown et al., 2020; Wei et al., 61 2021); the model parameters are frozen and the model performs in-context inference tasks based on a 62 textual input that formulates the task and potentially contains examples. 63

64 **LLMs as Tabular Prediction Models** Hegselmann et al. (2023) recently showed how to use 65 LLMs for tabular data prediction by applying them to a textual representation of these datasets. A 66 prediction on an unseen sample then involves continuing the textual description of that sample on 67 the target column. However, this method requires encoding the entire training dataset as a string 68 and processing it using a transformer-based architecture, where the computational cost increases 69 quadratically with respect to $N \cdot M$, where N denotes the number of samples and M the number of

		CAAFE	Traditional AutoML
Context specification contextual informa- tion, goal analysis and specification	Exploitation interpretation, visual- ization, reporting, pre- dictions, monitoring	Data Engineering wrangling, integra- tion, preparation, transformation	Model Building algorithm choice, parameter tun- ing, evaluation, model selection
User driven —	Strength of L Exploratory, context real-world know	$\rightarrow \frac{\text{Streng}}{W_e}$	th of classical algorithms: ll-defined, predictable

Figure 2: Data Science pipeline, inspired by De Bie et al. (2022). We introduce LLMs for data Science as an intermediate between the user and classical algorithms.

⁷⁰ features. Furthermore, the predictions generated by LLMs are not easily interpretable, and there is no

assurance that the LLMs will produce consistent predictions, as these predictions depend directly on the complex and heterogeneous data used to train the models. So far, Hegselmann et al. (2023)

on the complex and heterogeneous data used to train the models. So far, Hegselmann et al. (2023)
 found that their method yielded the best performance on tiny datasets with up to 8 data points, but

³ Found that them here how dots and the test performance on they datasets with up to 8 data points,

⁷⁴ was outperformed for larger data sets.

LLMs for Data Wrangling Narayan et al. (2022) demonstrated state-of-the-art results using LLMs
for entity matching, error detection, and data imputation using prompting and manually tuning the
LLMs. Vos et al. (2022) extended this technique by employing an improved prefix tuning technique.
Both approaches generate and utilize the LLMs output for each individual data sample, executing
a prompt for each row. This is in contrast to CAAFE, which uses code as an interface, making our
work much more scalable and faster to execute, since one LLM query can be applied to all samples.

81 2.2 Feature Engineering

Feature engineering refers to the process of constructing suitable features from raw input data, which can lead to improved predictive performance. Given a dataset $D = (x_i, y_i)_{i=1}^n$, the goal is to find a function $\phi : \mathcal{X} \to \mathcal{X}'$ which maximizes the performance of $A(\phi(x_i), y_i)$ for some learning algorithm A. Common methods include numerical transformations, categorical encoding, clustering, group aggregation, and dimensionality reduction techniques, such as principal component analysis (Wold et al., 1987).

⁸⁸ Deep learning methods are capable of learning suitable transformations from the raw input data
⁸⁹ making them more data-driven and making explicit feature engineering less critical, but only given
⁹⁰ a lot of data. Thus, appropriate feature engineering still improves the performance of classical and
⁹¹ deep learning models, particularly for limited data, complex patterns, or model interpretability.

Various strategies for automated feature engineering have been explored in prior studies. Deep 92 Feature Synthesis (DFS; Kanter & Veeramachaneni (2015)) integrates multiple tables for feature 93 engineering by enumerating potential transformations on features and performing feature selection 94 based on model performance. Cognito (Khurana et al., 2016) proposes a tree-like exploration of the 95 feature space using handcrafted heuristic traversal strategies. AutoFeat (Horn et al., 2019) employs 96 an iterative subsampling of features using beam search. Learning-based methods, such as LFE 97 (Nargesian et al., 2017), utilize machine learning models to recommend beneficial transformations 98 while other methods use reinforcement learning-based strategies (Khurana et al., 2018; Zhang et al., 99 2019). Despite these advancements, none of the existing methods can harness semantic information 100 in an automated manner. 101

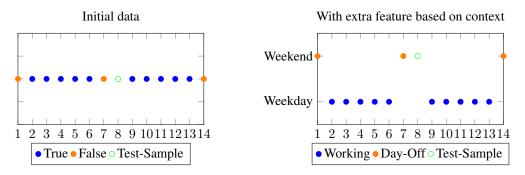


Figure 3: Contextual information can simplify a task immensely. On the left-hand side no contextual information is added to the plot, and it is hard to predict the label for the green query point. On the right-hand side contextual information is added and a useful additional feature (weekend or weekday) is derived from which a mapping from features to targets can be found.

102 2.2.1 Incorporating Semantic Information

The potential feature space, when considering the combinatorial number of transformations and combinations, is vast. Therefore, semantic information is useful, to serve as a prior for identifying useful features. By incorporating semantic and contextual information, feature engineering techniques can be limited to semantically meaningful features enhancing the performance by mitigating issues with multiple testing and computational complexity and boosting the interpretability of machine learning models. This strategy is naturally applied by human experts who leverage their domainspecific knowledge and insights. Figure 3 exemplifies the usefulness of contextual information.

110 3 Method

We present CAAFE, an approach that leverages large language models to incorporate domain knowledge into the feature engineering process, offering a promising direction for automating data science tasks while maintaining interpretability and performance.

Our method takes the training and validation datasets, D_{train} and D_{valid} , as well as a description of 114 the context of the training dataset and features as input. From this information CAAFE constructs a 115 prompt, i.e. instructions to the LLM containing specifics of the dataset and the feature engineering 116 task. Our method performs multiple iterations of feature alterations and evaluations on the validation 117 dataset, as outlined in Figure 1. In each iteration, the LLM generates code, which is then executed 118 on the current D_{train} and D_{valid} resulting in the transformed datasets D'_{train} and D'_{valid} . We then use D'_{train} to fit an ML-classifier and evaluate its performance P' on D'_{valid} . If P' exceeds the performance P achieved by training on D_{train} and evaluating on D_{valid} , the feature is kept and we set $D_{train} := D'_{train}$ and $D_{valid} := D'_{valid}$. Otherwise, the feature is rejected and D_{train} and D_{valid} remain unchanged. Figure 4 shows a shortened version of one such run on the Tic-Tac-Toe 119 120 121 122 123 Endgame dataset. 124

Prompting LLMs for Feature Engineering Code Here, we describe how CAAFE builds the prompt that is used to perform feature engineering. In this prompt, the LLM is instructed to create valuable features for a subsequent prediction task and to provide justifications for the added feature's utility. It is also instructed to drop unnecessary features, e.g. when their information is captured by other created features.

The prompt contains semantic and descriptive information about the dataset. Descriptive information, i.e. summary statistics, such as the percentage of missing values is based solely on the train split of the dataset. The prompt consists of the following data points:

- A A user-generated dataset description, that contains contextual information about the dataset
 (see Section 4 for details on dataset descriptions for our experiments)
- B Feature names adding contextual information and allowing the LLM to generate code to
 index features by their names

```
Dataset description: Tic-Tac-Toe Endgame database
This database encodes the complete set of possible board
configurations at the end of tic-tac-toe games, where "x" is
assumed to have played first. The target concept is "win for x" (i
.e., true when "x" has one of 8 possible ways to create a "three-
in-a-row").
```

Input samples: 'top-left-square': [2, 2, 1], 'top-middle-square': [1, 2, 0], ... df['number-of-x-wins'] = ((df['top-left-square']==1) & (df['top-middle-square']==1) & (df ['top-right-square']==1)).astype(int) + ((df['middle-left-square']==1) & (df['middle -middle-square']==1) & (df['middle-right-square']==1)).astype(int) [...]

Iteration 1
Performance before adding features ROC 0.888, ACC 0.700.
Performance after adding features ROC 0.987, ACC 0.980.
Improvement ROC 0.099, ACC 0.280. Code was executed and changes to df
 retained.

('number-of-o-wins', 'Number of ways o can win on the board')
Usefulness: Knowing the number of ways o can win on the board can be useful in
predicting whether o has won the game or not.
Input samples: 'top-left-square': [2, 2, 1], 'top-middle-square': [1, 2, 0], ...
df['number-of-o-wins'] = ((df['top-left-square']==2) & (df['top-middle-square']==2) & (df
['top-right-square']==2)).astype(int) + ((df['middle-left-square']==2) & (df['middle
-middle-square']==2) & (df['middle-right-square']==2)).astype(int) [...]
Iteration 2
Performance before adding features ROC 0.987, ACC 0.980.
Performance after adding features ROC 1.000, ACC 1.000.
Improvement ROC 0.013, ACC 0.020. Code was executed and changes to df
retained.

Figure 4: Exemplary run of CAAFE on the Tic-Tac-Toe Endgame dataset. User generated input is shown in blue, ML-classifier generated data shown in red and LLM generated code is shown with syntax highlighting. The generated code contains a comment per generated feature that follows a template provided in our prompt (Feature name, description of usefulness, features used in the generated code and sample values of these features). In this run, CAAFE improves the ROC AUC on the validation dataset from 0.888 to 1.0 in two feature engineering iterations.

- C Data types (e.g. float, int, category, string) this adds information on how to handle a feature in the generated code
- **D** Percentage of missing values missing values are an additional challenge for code generation
- E 10 rows of sample data from the dataset this provides information on the feature scale, encoding, etc.

Additionally, the prompt provides a template for the expected form of the generated code and 142 explanations. Adding a template when prompting is a common technique to improve the quality 143 of responses (OpenAI, 2023b). We use Chain-of-thought instructions – instructing a series of 144 intermediate reasoning steps –, another effective technique for prompting (Wei et al., 2023). The 145 prompt includes an example of one such Chain-of-thought for the code generation of one feature: 146 first providing the high-level meaning and usefulness of the generated feature, providing the names 147 of features used to generate it, retrieving sample values it would need to accept and finally writing a 148 line of code. We provide the complete prompt in Figure 5 in the appendix. 149

150 If the execution of a code block raises an error, this error is passed to the LLM for the next code 151 generation iteration. We observe that using this technique CAAFE recovered from all errors in our 152 experiments. One such example can be found in Table 3

experiments. One such example can be found in Table 3.

Technical Setup The data is stored in a Pandas dataframe (Wes McKinney, 2010), which is 153 preloaded into memory for code execution. The generated Python code is executed in an environment 154 where the training and validation data frame is preloaded. The performance is measured on the 155 current dataset with ten random validation splits D_{valid} and the respective transformed datasets 156 D'_{valid} with the mean change of accuracy and ROC AUC used to determine if the changes of a code 157 block are kept, i.e. when the average of both is greater than 0. We use OpenAI's GPT-4 and GPT-3.5 158 as LLMs (OpenAI, 2023a) in CAAFE. We perform ten feature engineering iterations and TabPFN in 159 the iterative evaluation of code blocks. 160

The automatic execution of AI-generated code carries inherent risks, such as misuse by malicious actors or unintended consequences from AI systems operating outside of controlled environments. Our approach is informed by previous studies on AI code generation and cybersecurity (Rohlf, 2023; Crockett, 2023). We parse the syntax of the generated python code and use a whitelist of operations that are allowed for execution. Thus operations such as imports, arbitrary function calls and others are excluded. This does not provide full security, however, e.g. does not exclude operations that can lead to infinite loops and excessive resource usage such as loops and list comprehensions.

168 4 Experimental Setup

Setup of Downstream-Classifiers We evaluate our method with Logistic Regression, Random Forests (Breiman, 2001) and TabPFN (Hollmann et al., 2022) for the final evaluation while using TabPFN to evaluate the performance of added features. We impute missing values with the mean, one-hot or ordinal encoded categorical inputs, normalized features and passed categorical feature indicators, where necessary, using the setup of Hollmann et al. (2022)¹.

Setup of Automated Feature Engineering Methods We also evaluate popular context-agnostic 174 feature engineering libraries Deep Feature Synthesis (DFS; Kanter & Veeramachaneni, 2015) and 175 AutoFeat (Horn et al., 2019)². We evaluate DFS and AutoFeat alone and in combination with CAAFE. 176 177 When combined, CAAFE is applied first and the context-agnostic AutoFE method subsequently. For DFS we use the primitives "add_numeric" and "multiply_numeric", and default settings otherwise. 178 For TabPFN, DFS generates more features than TabPFN accepts (the maximum number of features 179 is 100) in some cases. In these cases, we set the performance to the performance without feature 180 engineering. For AutoFeat, we use one feature engineering step and default settings otherwise. 181

Evaluating LLMs on Tabular Data The LLM's training data originates from the web, potentially including datasets and related notebooks. GPT-4 and GPT-3.5 have a knowledge cutoff in September 2021, i.e., almost all of its training data originated from before this date. Thus, an evaluation on established benchmarks can be biased since a textual description of these benchmarks might have been used in the training of the LLM.

We use two categories of datasets for our evaluation: (1) widely recognized datasets from OpenML released before September 2021, that could potentially be part of the LLMs training corpus and (2) lesser known datasets from Kaggle released after September 2021 and only accessible after accepting an agreement and thus harder to access by web crawlers.

From OpenML (Vanschoren et al., 2013; Feurer et al.), we use small datasets that have descriptive feature names (i.e. we do not include any datasets with numbered feature names). Datasets on OpenML contain a task description that we provide as user context to our method. When datasets are perfectly solvable with TabPFN alone (i.e. reaches ROC AUC of 1.0) we reduce the training set size for that dataset, marked in Table **??**. We focus on small datasets with up to 2 000 samples in total, because feature engineering is most important and significant for smaller datasets.

¹⁹⁷ We describe the collection and preprocessing of datasets in detail in Appendix G.1.

¹https://github.com/automl/TabPFN/blob/main/tabpfn/scripts/tabular_baselines.py ²https://github.com/alteryx/featuretools, https://github.com/cod3licious/autofeat

		TabPFN	
	No Feat. Eng.	CAAFE (GPT-3.5)	CAAFE (GPT-4)
airlines	$0.6211 \pm .04$	$0.619 \pm .04$	$0.6203 \pm .04$
balance-scale [R]	$0.8444 \pm .29$	$0.844 \pm .31$	0.882 ±.26
breast-w [R]	$0.9783 \pm .02$	0.9809 ±.02	0.9809 ±.02
cmc	$0.7375 \pm .02$	$0.7383 \pm .02$	0.7393 ±.02
credit-g	$0.7824 \pm .03$	$0.7824 \pm .03$	0.7832 ±.03
diabetes	$0.8427 \pm .03$	$0.8434 \pm .03$	$0.8425 \pm .03$
eucalyptus	0.9319 ±.01	$0.9317 \pm .01$	0.9319 ±.00
jungle_chess	$0.9334 \pm .01$	$0.9361 \pm .01$	0.9453 ±.01
pc1	$0.9035 \pm .01$	$0.9087 \pm .02$	0.9093 ±.01
tic-tac-toe [R]	$0.6989 \pm .08$	$0.6989 \pm .08$	0.9536 ±.06
$\langle Kaggle \rangle$ health-insurance	$0.5745 \pm .02$	$0.5745 \pm .02$	0.5748 ±.02
$\langle Kaggle \rangle$ pharyngitis	$0.6976 \pm .03$	$0.6976 \pm .03$	0.7078 ±.04
$\langle Kaggle \rangle$ kidney-stone	$0.7883 \pm .04$	$0.7873 \pm .04$	0.7903 ±.04
$\langle Kaggle \rangle$ spaceship-titanic	$0.838 \pm .02$	$0.8383 \pm .02$	0.8405 ±.02
Mean ROC AUC	$0.798 \pm .05$	$0.7987 \pm .05$	0.8215 ±.04
Mean ROC AUC Rank	2.43	2.32	1.25

Table 1: ROC AUC OVO results using TabPFN. \pm indicates the standard deviation across 5 splits. [R] indicates datasets where reduced data was used because TabPFN had 100% accuracy by default, see Appendix G.1.

Evaluation Protocol For each dataset, we evaluate 5 repetitions, each with a different random seed
and train- and test split to reduce the variance stemming from these splits (Bouthillier et al., 2021).
We split into 50% train and 50% test samples and all methods used the same splits.

201 5 Results

In this section we showcase the results of our method in three different ways. First, we show that CAAFE can improve the performance of a state-of-the-art classifier. Next, we show how CAAFE interacts with traditional automatic feature engineering methods and conclude with examples of the features that CAAFE creates.

Performance of CAAFE CAAFE can improve our strongest classifier, TabPFN, substantially. If it is used with GPT-4, we improve average ROC AUC performance from 0.798 to 0.822, as shown in Table 5, and enhance the performance for 11/14 datasets. On the evaluated datasets, this improvement is similar (71%) to the average improvement achieved by using a random forest (AUC 0.783) instead of logistic regression (AUC 0.749). We can see that CAAFE even improves performance for all of the new datasets from Kaggle. If we use CAAFE with GPT-3.5 only, we can see that it performs clearly worse than with GPT-4, and only improves performance on 6/14.

Table 2: Mean ROC AUC and average rank (ROC AUC) per downstream classification method and feature extension method. The features generated by CAAFE are chosen with TabPFN as classifier. \pm indicates the standard deviation across 5 splits. AutoFeat and DFS improve simpler classifiers but not TabPFN, while CAAFE improves all setups.

			AutoFl AutoFeat	E-Base DFS	CAA GPT-3.5	AFE GPT-4	AutoFE-Ba GPT-4 + AF	se + CAAFE GPT-4 + DFS
Log. Reg.	Mean	0.749 ±.14	0.754 ±.14	$0.764 \pm .14$	$0.75 \pm .14$	$0.769 \pm .13$	0.781 ±.14	0.784 ±.14
	Mean Rank	5.11	4.21	3.36	4.79	4.31	3.52	2.69
Rand. Forest	Mean Mean Rank	0.783 ±.13 4.44	0.782 ±.12 4.41	$\begin{array}{c} 0.781 \pm .14 \\ 4.14 \end{array}$	0.783 ±.13 4.38	$0.801 \pm .14$ 4.28	0.808 ±.14 3.15	0.808 ±.14 3.21
TabPFN	Mean	0.798 ±.14	0.797 ±.14	0.791 ±.15	$0.799 \pm .14$	0.822 ±.14	0.821 ±.14	$0.818 \pm .14$
	Mean Rank	4.39	4.4	4.76	4.26	3.06	3.27	3.86

Table 3: Examples of common strategies employed by CAAFE for feature extension. The full code and comments are automatically generated based on the user-provided dataset descriptions.

Description	Generated code
Combination Example from the Kaggle Kidney Stone dataset.	<pre># Usefulness: Fever and rhinorrhea are two of the most common symptoms of respiratory infections, including GAS pharyngitis. This feature captures their co-occurrence. # Input samples: 'temperature': [38.0, 39.0, 39.5], 'rhinorrhea': [0.0, 0.0, 0.0] df['fever_and_rhinorrhea'] = ((df['temperature'] >= 38.0) & (df[' rhinorrhea'] > 0)).astype(int)</pre>
Binning Example from the Kaggle Spaceship Titanic dataset.	<pre># Feature: AgeGroup (categorizes passengers into age groups) # Usefulness: Different age groups might have different likelihoods of being transported. # Input samples: 'Age': [30.0, 0.0, 37.0] bins = [0, 12, 18, 35, 60, 100] labels = ['Child', 'Teen', 'YoungAdult', 'Adult', 'Senior'] df['AgeGroup'] = pd.cut(df['Age'], bins=bins, labels=labels) df['AgeGroup'] = df['AgeGroup'].astype('category')</pre>
String transformation Example from the Kaggle Spaceship Titanic dataset.	<pre># Feature: Deck # Usefulness: The deck information can help identify patterns in the</pre>
Removing features Example from the Balance Scale dataset.	<pre># Drop original columns # Explanation: The original columns 'left-weight', 'left-distance', 'right-weight', and 'right-distance' can be dropped as the newly created columns 'left_moment', 'right_moment', and ' moment_difference' capture the relevant information for predicting the 'class'. df.drop(columns=['left-weight', 'left-distance', 'right-weight', ' right-distance'], inplace=True) # No more additional columns needed</pre>
Error Recovery Example from the Kaggle Health In- surance dataset. The code execution failed because missing values were not considered in the dataframe. In the next iteration code is suggested that can handle missing values.	<pre># Feature: Age_difference # Usefulness: Age difference between upper and lower age can be useful in determining the likelihood of a person applying for a policy. # Input samples: 'Upper_Age': ['C33', 'C2', 'C3'], 'Lower_Age': [' Owned', 'Rented', 'Rented'] df['Age_difference'] = df['Upper_Age'].str.extract('(\d+)').astype(int) - df['Lower_Age'].str.extract('(\d+)').astype(int) Feedback: failed with error: cannot convert float NaN to integer. # Feature: Age_difference # Usefulness: Age difference between upper and lower age can be useful in determining the likelihood of a person applying for a policy. # Input samples: 'Upper_Age': ['C33', 'C2', 'C3'], 'Lower_Age': [' Owned', 'Rented', 'Rented'] df['Age_difference'] = df['Upper_Age'].str.extract('(\d+)').astype(float).fillna(0) = df['Lower_Age'].str.extract('(\d+)').astype(float).fillna(0)</pre>

There is great variability in the improvement size depending on whether (1) a problem is amenable to 213 feature engineering, i.e. is there a mapping of features that explains the data better and that can be 214 expressed through simple code; and (2) the quality of the dataset description (e.g., the balance-scale 215 dataset contains an accurate description of how the dataset was constructed) Per dataset performance 216 can be found in Table 4. CAAFE takes 4:43 minutes to run on each dataset, 90% of the time is 217 spent on the LLM's code generation and 10% on the evaluation of the generated features. Running 218 CAAFE with 10 iterations costs 0.71^{\$} per dataset on average. In Appendix F we plot the performance, 219 time and cost of CAAFE across feature engineering iterations, showing the tradeoff between these 220 parameters. For the 14 datasets, 5 splits and 10 CAAFE iterations, CAAFE generates 52 faulty 221 features (7.4%) in the generation stage, from which it recovers (see Figure 3). 222

Incorporating Classical AutoFE Methods Classical AutoFE methods can readily be combined 223 with our method, one simply runs CAAFE first and then lets a classical AutoFE method find further 224 feature extensions, as we did in Table 5. For less powerful downstream classifiers, namely Logistic 225 Regression and Random Forests, we observe that applying AutoFE additionally to CAAFE improves 226 performance further. The AutoML method TabPFN on the other hand cannot be improved by applying 227 classical AutoFE. This discrepancy might stem from the larger hypothesis space (complexity) of 228 TabPFN, it can get all necessary information from the data directly.For all combinations of classifiers 229 and additional AutoFE methods, we can see that CAAFE improves performance on average. 230

Feature Engineering Strategies Table 3 shows a diverse set of examples of feature engineering strategies applied by our method. We show examples where CAAFE combines features, creates ordinal versions of numerical features through binning, performs string transformations, removes superfluous features, and even recover from errors when generating code that errors.

235 6 Conclusion

Our study presents a novel approach to integrating domain knowledge into the AutoML process through Context-Aware Automated Feature Engineering (CAAFE). By leveraging the power of large language models, CAAFE automates feature engineering for tabular datasets, generating semantically meaningful features and explanations of their utility. Our evaluation demonstrates the effectiveness of this approach, which complements existing automated feature engineering and AutoML methods.

This work emphasizes the importance of context-aware solutions in achieving robust outcomes. We expect that LLMs will also be useful for automating other aspects of the data science pipeline, such as data collection, processing, model building, and deployment. As large language models continue to improve, it is expected that the effectiveness of CAAFE will also increase.

Dataset descriptions play a critical role in our method; however, in our study, they were derived solely from web-crawled text associated with public datasets. If users were to provide more accurate and detailed descriptions, the effectiveness of our approach could be significantly improved.

However, our current approach has some limitations. Handling datasets with a large number of
features can lead to very large prompts, which can be challenging for LLMs to process effectively.
The testing procedure for adding features is not based on statistical tests, and could be improved
using techniques of previous feature engineering works. Finally, the usage of LLMs in automated
data analysis comes with a set of societal and ethical challenges. Please see Section B for a discussion
on safeguarding code execution, biases in LLMs and societal implications of automation.

Future research may explore prompt tuning, fine-tuning language models, and automatically incorporating domain-knowledge into models in other ways. Also, there may lie greater value in the interaction of human users with such automated methods, also termed human-in-the-loop AutoML (Lee & Macke, 2020), where human and algorithm interact continuously. This would be particularly easy with a setup similar to CAAFE, as the input and output of the LLM are interpretable and easily modified by experts.

260 **References**

Anaconda. The state of data science 2020. Website, 2020. URL https://www.anaconda.com/ state-of-data-science-2020.

Xavier Bouthillier, Pierre Delaunay, Mirko Bronzi, Assya Trofimov, Brennan Nichyporuk, Justin
 Szeto, Nazanin Mohammadi Sepahvand, Edward Raff, Kanika Madan, Vikram Voleti, Samira
 Ebrahimi Kahou, Vincent Michalski, Tal Arbel, Chris Pal, Gael Varoquaux, and Pascal Vin cent. Accounting for variance in machine learning benchmarks. In A. Smola, A. Dimakis,
 and I. Stoica (eds.), *Proceedings of Machine Learning and Systems*, volume 3, pp. 747–
 769, 2021. URL https://proceedings.mlsys.org/paper_files/paper/2021/file/
 cfecdb276f634854f3ef915e2e980c31-Paper.pdf.

Leo Breiman. Random forests. *Machine learning*, 45:5–32, 2001.

Tom Brown, Benjamin Mann, Nick Ryder, Melanie Subbiah, Jared D Kaplan, Prafulla Dhariwal,
 Arvind Neelakantan, Pranav Shyam, Girish Sastry, Amanda Askell, et al. Language models are
 few-shot learners. *Advances in neural information processing systems*, 33:1877–1901, 2020.

generated Adam Crockett. Ai code creates а new security at-274 https://dev.to/adam_cyclones/ tack vector, April 2023. URL 275 ai-generated-code-creates-a-new-security-attack-vector-39if. 276

Tijl De Bie, Luc De Raedt, José Hernández-Orallo, Holger H Hoos, Padhraic Smyth, and Christopher KI Williams. Automating data science. *Communications of the ACM*, 65(3):76–87, 2022.

Matthias Feurer, Jan N. van Rijn, Arlind Kadra, Pieter Gijsbers, Neeratyoy Mallik, Sahithya Ravi,
 Andreas Mueller, Joaquin Vanschoren, and Frank Hutter. Openml-python: an extensible python
 api for openml. *arXiv*, 1911.02490. URL https://arxiv.org/pdf/1911.02490.pdf.

Stefan Hegselmann, Alejandro Buendia, Hunter Lang, Monica Agrawal, Xiaoyi Jiang, and David
 Sontag. Tabllm: Few-shot classification of tabular data with large language models, 2023.

Dan Hendrycks, Collin Burns, Saurav Kadavath, Akul Arora, Steven Basart, Eric Tang, Dawn Song,
 and Jacob Steinhardt. Measuring mathematical problem solving with the MATH dataset. *CoRR*,
 abs/2103.03874, 2021. URL https://arxiv.org/abs/2103.03874.

Noah Hollmann, Samuel Müller, Katharina Eggensperger, and Frank Hutter. Tabpfn: A transformer
 that solves small tabular classification problems in a second. *arXiv preprint arXiv:2207.01848*, 2022.

- Franziska Horn, Robert Pack, and Michael Rieger. The autofeat python library for automatic feature
 engineering and selection. *CoRR*, abs/1901.07329, 2019. URL http://arxiv.org/abs/1901.
 07329.
- F. Hutter, L. Kotthoff, and J. Vanschoren (eds.). *Automated Machine Learning: Methods, Systems, Challenges.* Springer, 2019. Available for free at http://automl.org/book.

James Max Kanter and Kalyan Veeramachaneni. Deep feature synthesis: Towards automating data
 science endeavors. In 2015 IEEE international conference on data science and advanced analytics
 (DSAA), pp. 1–10. IEEE, 2015.

Udayan Khurana, Deepak Turaga, Horst Samulowitz, and Srinivasan Parthasrathy. Cognito: Auto mated feature engineering for supervised learning. In 2016 IEEE 16th International Conference
 on Data Mining Workshops (ICDMW), pp. 1304–1307, 2016. doi: 10.1109/ICDMW.2016.0190.

- Udayan Khurana, Horst Samulowitz, and Deepak Turaga. Feature engineering for predictive modeling
 using reinforcement learning. In *Proceedings of the AAAI Conference on Artificial Intelligence*,
 volume 32, 2018.
- ³⁰⁴ Doris Jung-Lin Lee and Stephen Macke. A human-in-the-loop perspective on automl: Milestones
 ³⁰⁵ and the road ahead. *IEEE Data Engineering Bulletin*, 2020.
- Avanika Narayan, Ines Chami, Laurel Orr, Simran Arora, and Christopher Ré. Can foundation models
 wrangle your data?, 2022.

- Fatemeh Nargesian, Horst Samulowitz, Udayan Khurana, Elias B Khalil, and Deepak S Turaga.
 Learning feature engineering for classification. In *Ijcai*, volume 17, pp. 2529–2535, 2017.
- 310 OpenAI. Gpt-4 technical report, 2023a.

OpenAI. openai/openai-cookbook: Examples and guides for using the openai api. https://github. com/openai/openai-cookbook, 2023b. (Accessed on 04/20/2023).

OpenAI Community. GPT-3 can't count syllables - or doesn't "get" haiku. https://community. openai.com/t/gpt-3-cant-count-syllables-or-doesnt-get-haiku/18733, 2021. Accessed on: 2023-03-21.

Chris Rohlf. Ai code generation and cybersecurity, April 2023. URL https://www.cfr.org/
 blog/ai-code-generation-and-cybersecurity.

 Joaquin Vanschoren, Jan N. van Rijn, Bernd Bischl, and Luis Torgo. Openml: Networked science in machine learning. SIGKDD Explorations, 15(2):49–60, 2013. doi: 10.1145/2641190.2641198.
 URL http://doi.acm.org/10.1145/2641190.2641198.

Joaquin Vanschoren, Jan N. van Rijn, Bernd Bischl, and Luís Torgo. Openml: networked science in machine learning. *CoRR*, abs/1407.7722, 2014. URL http://arxiv.org/abs/1407.7722.

Ashish Vaswani, Noam Shazeer, Niki Parmar, Jakob Uszkoreit, Llion Jones, Aidan N. Gomez,
 Lukasz Kaiser, and Illia Polosukhin. Attention is all you need. *CoRR*, abs/1706.03762, 2017. URL
 http://arxiv.org/abs/1706.03762.

- David Vos, Till Döhmen, and Sebastian Schelter. Towards parameter-efficient automation of data
 wrangling tasks with prefix-tuning. In *NeurIPS 2022 First Table Representation Workshop*, 2022.
 URL https://openreview.net/forum?id=8kyYJs2YkFH.
- Jason Wei, Maarten Bosma, Vincent Y Zhao, Kelvin Guu, Adams Wei Yu, Brian Lester, Nan Du,
 Andrew M Dai, and Quoc V Le. Finetuned language models are zero-shot learners. *arXiv preprint arXiv:2109.01652*, 2021.
- Jason Wei, Xuezhi Wang, Dale Schuurmans, Maarten Bosma, Brian Ichter, Fei Xia, Ed Chi, Quoc Le, and Denny Zhou. Chain-of-thought prompting elicits reasoning in large language models, 2023.

Wes McKinney. Data Structures for Statistical Computing in Python. In Stéfan van der Walt and
 Jarrod Millman (eds.), *Proceedings of the 9th Python in Science Conference*, pp. 56 – 61, 2010.
 doi: 10.25080/Majora-92bf1922-00a.

- Svante Wold, Kim Esbensen, and Paul Geladi. Principal component analysis. *Chemometrics and intelligent laboratory systems*, 2(1-3):37–52, 1987.
- Jianyu Zhang, Jianye Hao, Françoise Fogelman-Soulié, and Zan Wang. Automatic feature engi neering by deep reinforcement learning. In *Proceedings of the 18th International Conference on Autonomous Agents and MultiAgent Systems*, pp. 2312–2314, 2019.
- Daniel M Ziegler, Nisan Stiennon, Jeffrey Wu, Tom B Brown, Alec Radford, Dario Amodei, Paul
 Christiano, and Geoffrey Irving. Fine-tuning language models from human preferences. *arXiv preprint arXiv:1909.08593*, 2019.

345 A Acknowledgements

GPT-4 (OpenAI, 2023a) was used in the following ways: to help us iterate on LaTeX formatting and diagram plotting; for text summarization; and as a copyediting tool; for rephrasing proposals.

348 **B** Broader Impact Statement

Social Impact of Automation The broader implications of our research may contribute to the automation of data science tasks, potentially displacing workers in the field. However, CAAFE crucially depends on the users inputs for feature generation and processing and provides an example of human-in-the-loop AutoML. The automation of routine tasks could free up data scientists to focus on higher-level problem-solving and decision-making activities. It is essential for stakeholders to be aware of these potential consequences, and to consider strategies for workforce education and adaptation to ensure a smooth transition as AI technologies continue to evolve.

Replication of Biases AI algorithms have been observed to replicate and perpetuate biases observed in their training data distribution. CAAFE leverages GPT-4, which has been trained on web crawled data that contains existing social biases and generated features may be biased on these biases. When data that contains demographic information or other data that can potentially be used to discriminate against groups, we advise not to use CAAFE or to proceed with great caution, double checking the generated features.

AI Model Interpretability As the adoption of advanced AI methods grows, it becomes increasingly important to understand and interpret their results. Our approach aims to enhance interpretability by providing clear explanations of model outputs and generating simple code, thus making the automated feature engineering process more transparent.

Risk of increasing AI capabilities We do not believe this research affects the general capabilities
 of LLMs, but rather demonstrates their application. As such we estimate our work does not contribute
 to the risk of increasing AI capabilities.

369 C Reproducibility

Code release In an effort to ensure reproducibility, we release code to reproduce our experiments at https://github.com/cafeautomatedfeatures/CAFE. We release a minimal demo at a simple demo.

Availability of datasets All datasets used in our experiments are freely available at OpenML.org (Vanschoren et al., 2014) or at kaggle.com, with downloading procedures included in the submission.

375 **D** Full LLM Prompt

Figure 5 shows the full prompt for one examplary dataset. You can find the generated prompts in

377 our repository: https://github.com/cafeautomatedfeatures/CAFE/tree/main/feature_ 378 extension.

```
The dataframe 'df' is loaded and in memory. Columns are also named attributes.
Description of the dataset in 'df' (column dtypes might be inaccurate):
 **Tic-Tac-Toe Endgame database**
This database encodes the complete set of possible board configurations at the end of tic-tac-
toe games, where "x" is assumed to have played first. The target concept is "win for x"
(i.e., true when "x" has one of 8 possible ways to create a "three-in-a-row"). "
Columns in 'df' (true feature dtypes listed here, categoricals encoded as int):
Columns in 'df' (true feature dtypes listed here, categoricals encoded as int):
top-left-square (int32): NaN-freq [0.0\%], Samples [2, 2, 2, 2, 2, 2, 0, 1, 1, 2]
top-middle-square (int32): NaN-freq [0.0\%], Samples [0, 0, 1, 1, 1, 2, 0, 2, 2, 2]
top-right-square (int32): NaN-freq [0.0\%], Samples [1, 0, 1, 2, 1, 1, 1, 0, 2, 1]
middle-left-square (int32): NaN-freq [0.0\%], Samples [1, 0, 2, 1, 2, 0, 0, 2, 1, 2]
middle-middle-square (int32): NaN-freq [0.0\%], Samples [0, 2, 2, 1, 2, 0, 0, 2, 1, 2, 1]
middle-right-square (int32): NaN-freq [0.0\%], Samples [0, 2, 2, 2, 2, 2, 0, 0, 0, 0]
bottom-left-square (int32): NaN-freq [0.0\%], Samples [1, 1, 2, 2, 2, 2, 2, 0, 0, 0, 0]
bottom-left-square (int32): NaN-freq [0.0%], Samples [2, 1, 1, 0, 0, 1, 2, 0, 1, 1]
bottom-middle-square (int32): NaN-freq [0.0%], Samples [2, 0, 0, 0, 1, 2, 2, 2, 1, 0]
bottom-right-square (int32): NaN-freq [0.0%], Samples [2, 2, 0, 2, 0, 1, 2, 1, 2, 0]
This code was written by an expert datascientist working to improve predictions. It is a
      snippet of code that adds new columns to the dataset.
Number of samples (rows) in training dataset: 71
This code generates additional columns that are useful for a downstream classification algorithm (such as XGBoost) predicting "Class".
Additional columns add new semantic information, that is they use real world knowledge on the
      dataset. They can e.g. be feature combinations, transformations, aggregations where the
      new column is a function of the existing columns.
The scale of columns and offset does not matter. Make sure all used columns exist. Follow the
      above description of columns closely and consider the datatypes and meanings of classes.
This code also drops columns, if these may be redundant and hurt the predictive performance of
       the downstream classifier (Feature selection). Dropping columns may help as the chance
      of overfitting is lower, especially if the dataset is small.
The classifier will be trained on the dataset with the generated columns and evaluated on a
      holdout set. The evaluation metric is accuracy. The best performing code will be selected
Added columns can be used in other codeblocks, dropped columns are not available anymore.
Code formatting for each added column:
  ''python
# (Feature name and description)
# Usefulness: (Description why this adds useful real world knowledge to classify "Class"
      according to dataset description and attributes.)
# Input samples: (Three samples of the columns used in the following code, e.g. 'top-left-
square': [2, 2, 2], 'top-middle-square': [0, 0, 1], ...)
(Some pandas code using top-left-square', 'top-middle-square', ... to add a new column for
     each row in df)
'''end
Code formatting for dropping columns:
   'python
# Explanation why the column XX is dropped
df.drop(columns=['XX'], inplace=True)
  ''end
Each codeblock generates exactly one useful column and can drop unused columns (Feature
      selection)
Each codeblock ends with ""end and starts with "" python"
Codeblock:
```

Figure 5: Full LLM Prompt for the CMC dataset. The generated code will be the reply to this prompt.

379 E Additional Results

380 E.1 Per Dataset Results

Table 4: ROC AUC OVO results per dataset and downstream classification method. CAAFE optimized for strong performance on TabPFN.

		AutoF AutoFeat	E-Base DFS	CA. GPT-3.5	AFE GPT-4	AutoFE-Ba GPT-4 + AF	se + CAAFE GPT-4 + DFS
airlines	0.6211 ±.04	$0.6076 \pm .04$	$0.595 \pm .04$	$0.619 \pm .04$	$0.6203 \pm .04$	$0.602 \pm .04$	$0.5966 \pm .04$
balance-scale	$0.8444 \pm .29$	$0.8438 \pm .30$	$0.8428 \pm .31$	$0.844 \pm .31$	0.882 ±.26	$0.8812 \pm .27$	$0.8773 \pm .27$
breast-w	$0.9783 \pm .02$	$0.9713 \pm .03$	$0.9783 \pm .02$	0.9809 ±.02	0.9809 ±.02	$0.9713 \pm .03$	0.9809 ±.02
cmc	$0.7375 \pm .02$	$0.7384 \pm .02$	$0.7349 \pm .02$	$0.7383 \pm .02$	0.7393 ±.02	$0.7386 \pm .02$	$0.7362 \pm .02$
credit-g	$0.7824 \pm .03$	$0.7819 \pm .03$	$0.7824 \pm .03$	$0.7824 \pm .03$	$0.7832 \pm .03$	0.784 ±.03	$0.7824 \pm .03$
diabetes	$0.8427 \pm .03$	$0.8414 \pm .03$	$0.8417 \pm .03$	0.8434 ±.03	$0.8425 \pm .03$	$0.8432 \pm .03$	$0.8382 \pm .03$
eucalyptus	$0.9319 \pm .01$	$0.9321 \pm .01$	$0.9319 \pm .01$	$0.9317 \pm .01$	$0.9319 \pm .00$	0.9323 ±.01	$0.9319 \pm .01$
jungle_chess	$0.9334 \pm .01$	$0.9197 \pm .01$	$0.9284 \pm .01$	$0.9361 \pm .01$	$0.9453 \pm .01$	0.9535 ±.01	$0.94 \pm .01$
$\langle Kaggle \rangle$ health-insurance	$0.5745 \pm .02$	0.5805 ±.03	$0.5753 \pm .02$	$0.5745 \pm .02$	$0.5748 \pm .02$	$0.5777 \pm .03$	$0.5782 \pm .03$
$\langle Kaggle \rangle$ pharyngitis	$0.6976 \pm .03$	$0.6976 \pm .03$	$0.6976 \pm .03$	$0.6976 \pm .03$	0.7078 ±.04	$0.7073 \pm .04$	$0.6976 \pm .03$
$\langle Kaggle \rangle$ kidney-stone	$0.7883 \pm .04$	$0.7856 \pm .04$	$0.7929 \pm .04$	$0.7873 \pm .04$	$0.7903 \pm .04$	$0.7875 \pm .04$	0.7967 ±.03
$\langle Kaggle \rangle$ spaceship-titanic	$0.838 \pm .02$	$0.8486 \pm .02$	$0.8443 \pm .02$	$0.8383 \pm .02$	$0.8405 \pm .02$	0.853 ±.02	$0.8486 \pm .02$
pc1	$0.9035 \pm .01$	$0.9046 \pm .01$	$0.9035 \pm .01$	$0.9087 \pm .02$	0.9093 ±.01	$0.908 \pm .01$	$0.9035 \pm .01$
tic-tac-toe	$0.6989 \pm .08$	$0.6989 \pm .08$	$0.6291 \pm .10$	$0.6989 \pm .08$	$\textbf{0.9536} \pm .06$	$\textbf{0.9536} \pm .06$	$0.938 \pm .06$
Mean ROC	$0.798 \pm .05$	0.7966 ±.05	0.7913 ±.05	0.7987 ±.05	0.8215 ±.04	$0.8209 \pm .05$	$0.8176 \pm .04$
Mean Rank	4.68	4.75	5.29	4.36	2.39	2.57	3.96

381 E.2 Generated Prompts and Code

382 You can find the generated prompts and the respective LLM generated code in our repository:

383 https://github.com/cafeautomatedfeatures/CAFE/tree/main/data/generated_code.

384 F Compute

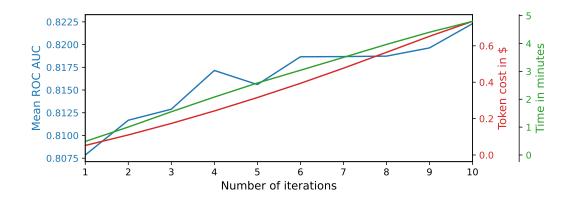


Figure 6: Mean ROC AUC OVO, inference cost for GPT and time spent with an increasing number of feature generation runs.

Figure F illustrates the increasing performance but also cost and time spent for more feature engineering iterations. Prediction for LLMs is done per token and so the generation of code takes dominates the 4:43 minutes evaluation time of CAAFE on average per dataset. For GPT-3.5 this time is reduce to about 1/4. Also for GPT-3.5 the cost is reduced to 1/10 as of the writing of this paper. For the evaluation of TabPFN we use one Nvidia RTX 2080 Ti as well as 8 Intel(R) Xeon(R) Gold 6242 CPU @ 2.80GHz CPU cores.

391 G Datasets

#	Features	# Samples	# Classes	OpenML ID / Kaggle Name
Name		-		
balance-scale	4	125	3	11
breast-w	9	69	2	15
cmc	9	1473	3	23
credit-g	20	1000	2	31
diabetes	8	768	2	37
tic-tac-toe	9	95	2	50
eucalyptus	19	736	5	188
pc1	21	1109	2	1068
airlines	7	2000	2	1169
jungle_chess_2pcs_raw_endgame_comp	lete 6	2000	3	41027
pharyngitis	19	512	2	pharyngitis
health-insurance	13	2000	2	health-insurance-lead-prediction-raw-data
spaceship-titanic	13	2000	2	spaceship-titanic
kidney-stone	7	414	2	playground-series-s3e12

Table 5: Test datasets used for the evaluation. See Section 4 for a description of the datasets used.

392 G.1 Dataset Collection and Preprocessing

OpenML datasets We use small datasets from OpenML (Vanschoren et al., 2013; Feurer et al.) 393 that have descriptive feature names (i.e. we do not include any datasets with numbered feature names). 394 Datasets on OpenML contain a task description that we provide as user context to our method and that 395 396 we clean from redundant information for feature engineering, such as author names or release history. While some descriptions are very informative, other descriptions contain much less information. We 397 remove datasets with more than 20 features, since the prompt length rises linearly with the number 398 of features and exceeds the permissible 8,192 tokens that standard GPT-4 can accept. We show all 399 datasets we used in Table 5 in Appendix G. When datasets are perfectly solvable with TabPFN alone 400 (i.e. reaches ROC AUC of 1.0) we reduce the training set size for that dataset to 10% or 20% of the 401 original dataset size. This is the case for the datasets "balance-scale" (20%), "breast-w" (10%) and 402 "tic-tac-toe" (10%). We focus on small datasets with up to $2\,000$ samples in total, because feature 403 engineering is most important and significant for smaller datasets. 404

Kaggle datasets We additionally evaluate CAAFE on 4 datasets from Kaggle that were released after the knowledge cutoff of our LLM Model. These datasets contain string features as well. String features allow for more complex feature transformations, such as separating Names into First and Last Names, which allows grouping families. We drop rows that contain missing values for our evaluations. Details of these datasets can also be found in Table 5 in Appendix G.

410 G.2 Dataset Descriptions

The dataset descriptions used were crawled from the respective datasource. For OpenML prompts uninformative information such as the source or reference papers were removed. Figures 20 show the parsed dataset descriptions used for each dataset.

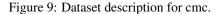
```
**Balance Scale Weight & Distance Database**
This data set was generated to model psychological experimental results. Each example is
      classified as having the balance scale tip to the right, tip to the left, or be
      balanced. The attributes are the left weight, the left distance, the right weight,
      and the right distance. The correct way to find the class is the greater of (left-
      distance * left-weight) and (right-distance * right-weight). If they are equal, it
      is balanced.
Attribute description
The attributes are the left weight, the left distance, the right weight, and the right
      distance.
```

Figure 7: Dataset description for balance-scale.

Breast Cancer Wisconsin (Original) Data Set. Features are computed from a digitized image of a fine needle aspirate (FNA) of a breast mass. They describe characteristics of the cell nuclei present in the image. The target feature records the prognosis (malignant or benign).

Figure 8: Dataset description for breast-w.

 Relevant Information: This dataset is a subset of the formation Prevalence Survey. The samples and pregnant or do not know if they to problem is to predict the current (no use, long-term methods, or shon her demographic and socio-econ 7. Attribute Information: 	re married women who were at the time of c contraceptive meth nort-term methods) c	o were either not interview. The nod choice of a woman based
 Wife's age Wife's education Husband's education Number of children ever born Wife's religion Wife's now working? Husband's occupation Standard-of-living index Media exposure Contraceptive method used 	<pre>(categorical) (numerical) (binary) (binary) (categorical) (categorical) (binary)</pre>	0=Non-Islam, 1=Islam 0=Yes, 1=No 1, 2, 3, 4 1=low, 2, 3, 4=high 0=Good, 1=Not good



```
**German Credit dataset**
This dataset classifies people described by a set of attributes as good or bad credit
    risks.
This dataset comes with a cost matrix:
...
Good Bad (predicted)
      0
Good
            1 (actual)
       5
            0
Bad
. . .
It is worse to class a customer as good when they are bad (5), than it is to class a
    customer as bad when they are good (1).
Attribute description
1. Status of existing checking account, in Deutsche Mark.
2. Duration in months
3. Credit history (credits taken, paid back duly, delays, critical accounts)
4. Purpose of the credit (car, television,...)
5. Credit amount
6. Status of savings account/bonds, in Deutsche Mark.
7\,. Present employment, in number of years.
8. Installment rate in percentage of disposable income
9. Personal status (married, single,...) and sex 10. Other debtors / guarantors
11. Present residence since X years
12. Property (e.g. real estate)
13. Age in years
14. Other installment plans (banks, stores)
15. Housing (rent, own,...)
16. Number of existing credits at this bank
17. Job
18. Number of people being liable to provide maintenance for
19. Telephone (yes, no)
20. Foreign worker (yes, no)
```

Figure 10: Dataset description for credit-g.

```
4. Relevant Information:
      Several constraints were placed on the selection of these instances from
      a larger database. In particular, all patients here are females at
      least 21 years old of Pima Indian heritage. ADAP is an adaptive learning
      routine that generates and executes digital analogs of perceptron-like
      devices. It is a unique algorithm; see the paper for details.
7. For Each Attribute: (all numeric-valued)
   1. Number of times pregnant
   2. Plasma glucose concentration a 2 hours in an oral glucose tolerance test

    Diastolic blood pressure (mm Hg)
    Triceps skin fold thickness (mm)

   5. 2-Hour serum insulin (mu U/ml)
   6. Body mass index (weight in kg/(height in m)^2)
   7. Diabetes pedigree function
   8. Age (years)
   9. Class variable (0 or 1)
Relabeled values in attribute 'class'
   From: 0
                                  To: tested_negative
   From: 1
                                  To: tested_positive
```

Figure 11: Dataset description for diabetes.

```
**Tic-Tac-Toe Endgame database**
This database encodes the complete set of possible board configurations at the end of tic
    -tac-toe games, where "x" is assumed to have played first. The target concept is "
    win for x" (i.e., true when "x" has one of 8 possible ways to create a "three-in-a-
    row").
```

Figure 12: Dataset description for tic-tac-toe.

Eucalvptus Soil Conservation The objective was to determine which seedlots in a species are best for soil conservation in seasonally dry hill country. Determination is found by measurement of height, diameter by height, survival, and other contributing factors. It is important to note that eucalypt trial methods changed over time; earlier trials included mostly 15 - 30cm tall seedling grown in peat plots and the later trials have included mostly three replications of eight trees grown. This change may contribute to less significant results. Experimental data recording procedures which require noting include: instances with no data recorded due to experimental recording procedures require that the absence of a species from one replicate at a site was treated as a missing value, but if absent from two or more replicates at a site the species was excluded from the site's analyses. - missing data for survival, vigour, insect resistance, stem form, crown form and utility especially for the data recorded at the Morea Station; this could indicate the death of species in these areas or a lack in collection of data. Attribute Information 1. Abbrev - site abbreviation - enumerated 2. Rep - site rep - integer Locality - site locality in the North Island - enumerated з. 4. Map_Ref - map location in the North Island - enumerated 5. Latitude - latitude approximation - enumerated Altitude - altitude approximation - integer Rainfall - rainfall (mm pa) - integer 6. 7. B. Frosts - frosts (deg. c) - integer
 Year - year of planting - integer 10. Sp - species code - enumerated 11. PMCno - seedlot number - integer 12. DBH - best diameter base height (cm) - real 13. Ht - height (m) - real 14. Surv - survival - integer 15. Vig - vigour - real 16. Ins_res - insect resistance - real 17. Stem_Fm - stem form - real 18. Crown_Fm - crown form - real 19. Brnch_Fm - branch form - real Class: 20. Utility - utility rating - enumerated Relevant papers Bulluch B. T., (1992) Eucalyptus Species Selection for Soil Conservation in Seasonally Dry Hill Country - Twelfth Year Assessment New Zealand Journal of Forestry Science 21(1): 10 - 31 (1991) Kirsten Thomson and Robert J. McQueen (1996) Machine Learning Applied to Fourteen Agricultural Datasets. University of Waikato Research Report https://www.cs.waikato.ac.nz/ml/publications/1996/Thomson-McQueen-96.pdf + the original publication:

Figure 13: Dataset description for eucalyptus.

Binarized version of the original data set (see version 1). The multi-class target feature is converted to a two-class nominal target feature by re-labeling the majority class as positive ('P') and all others as negative ('N'). Originally converted by Quan Sun.

Figure 14: Dataset description for wine.

****PC1** Software defect prediction** One of the NASA Metrics Data Program defect data sets. Data from flight software for earth orbiting satellite. Data comes from McCabe and Halstead features extractors of These features were defined in the 70s in an attempt to objectively source code. characterize code features that are associated with software quality. Attribute Information 1. loc : numeric % McCabe's line count of code : numeric % McCabe "cyclomatic complexity" 2. v(g) : numeric % McCabe "essential complexity 3. ev(g) 4. iv(g) : numeric % McCabe "design complexity" 5. n : numeric % Halstead total operators + operands numeric % Halstead "volume" : numeric % Halstead "program length" 6. v 7. 1 : numeric % Halstead "difficulty 8. d : numeric % Halstead "intelligence" 9. i : numeric % Halstead "effort : numeric % Halstead 10. e 11. b : numeric % Halstead's time estimator : numeric % Halstead's line count 12. t 13. 10Code : numeric % Halstead's count of lines of comments 14. lOComment : numeric % Halstead's count of blank lines 15. lOBlank 16. 10CodeAndComment: numeric 17. uniq_Op : numeric % unique operators : numeric % unique operands : numeric % total operators 18. uniq_Opnd 19. total_Op : numeric % total operands : numeric % of the flow graph 20. total_Opnd 21. branchCount : numeric X of the flow graph : {false,true} X module has/has not one or more reported defects 22. branchCount 23. defects Relevant papers - Shepperd, M. and Qinbao Song and Zhongbin Sun and Mair, C. (2013) Data Quality: Some Comments on the NASA Software Defect Datasets, IEEE Transactions on Software Engineering, 39. - Tim Menzies and Justin S. Di Stefano (2004) How Good is Your Blind Spot Sampling Policy ? 2004 IEEE Conference on High Assurance Software Engineering. - T. Menzies and J. DiStefano and A. Orrego and R. Chapman (2004) Assessing Predictors of Software Defects", Workshop on Predictive Software Models, Chicago

Figure 15: Dataset description for pc1.

Airlines Dataset Inspired in the regression dataset from Elena Ikonomovska. The task is to predict whether a given flight will be delayed, given the information of the scheduled departure.

Figure 16: Dataset description for airlines.

Description

```
This dataset is part of a collection datasets based on the game "Jungle Chess" (a.k.a.
    Dou Shou Qi). For a description of the rules, please refer to the paper (link
    attached). The paper also contains a description of various constructed features. As
     the tablebases are a disjoint set of several tablebases based on which (two) pieces
     are on the board, we have uploaded all tablebases that have explicit different
    content:
* Rat vs Rat
* Rat vs Panther
* Rat vs. Lion
* Rat vs. Elephant
* Panther vs. Lion
* Panther vs. Elephant
* Tiger vs. Lion
* Lion vs. Lion
* Lion vs. Elephant
* Elephant vs. Elephant
* Complete (Combination of the above)
* RAW Complete (Combination of the above, containing for both pieces just the rank, file
    and strength information). This dataset contains a similar classification problem as
    , e.g., the King and Rook vs. King problem and is suitable for classification tasks.
(Note that this dataset is one of the above mentioned datasets). Additionally, note that
    several subproblems are very similar. Having seen a given positions from one of the
    tablebases arguably gives a lot of information about the outcome of the same
    position in the other tablebases.
J. N. van Rijn and J. K. Vis, Endgame Analysis of Dou Shou Qi. ICGA Journal 37:2,
    120--124, 2014. ArXiv link: https://arxiv.org/abs/1604.07312
```

Figure 17: Dataset description for jungle_chess_2pcs_raw_endgame_complete.

For the data and objective, it is evident that this is a Binary Classification Problem data in the Tabular Data format.A policy is recommended to a person when they land on an insurance website, and if the person chooses to fill up a form to apply, it is considered a Positive outcome (Classified as lead). All other conditions are considered Zero outcomes.

Figure 18: Dataset description for Kaggle_health-insurance-lead-prediction-raw-data.

Group A streptococcus (GAS) infection is a major cause of pediatric pharyngitis, and infection with this organism requires appropriate antimicrobial therapy.
There is controversy as to whether physicians can rely on signs and symptoms to select pediatric patients with pharyngitis who should undergo rapid antigen detection testing (RADT) for GAS .
Our objective was to evaluate the validity of signs and symptoms in the selective testing of children with pharyngitis.
Now, let's use machine learning to analyze whether a diagnosis can be made from the child 's symptoms and signs. Can we predict RADT positive?

Figure 19: Dataset description for Kaggle_pharyngitis.

```
Dataset Description
In this competition your task is to predict whether a passenger was transported to an alternate dimension during the Spaceship Titanic's collision with the spacetime
    anomaly. To help you make these predictions, you're given a set of personal records
    recovered from the ship's damaged computer system.
File and Data Field Descriptions
train.csv - Personal records for about two-thirds (~8700) of the passengers, to be used
    as training data.
PassengerId - A unique Id for each passenger. Each Id takes the form gggg_pp where gggg
    indicates a group the passenger is travelling with and pp is their number within the
     group. People in a group are often family members, but not always.
HomePlanet - The planet the passenger departed from, typically their planet of permanent
    residence.
CryoSleep - Indicates whether the passenger elected to be put into suspended animation
    for the duration of the voyage. Passengers in cryosleep are confined to their cabins
Cabin - The cabin number where the passenger is staying. Takes the form deck/num/side,
    where side can be either P for Port or S for Starboard.
Destination - The planet the passenger will be debarking to.
Age - The age of the passenger.
VIP - Whether the passenger has paid for special VIP service during the voyage.
RoomService, FoodCourt, ShoppingMall, Spa, VRDeck - Amount the passenger has billed at
   each of the Spaceship Titanic's many luxury amenities.
Name - The first and last names of the passenger.
Transported - Whether the passenger was transported to another dimension. This is the
    target, the column you are trying to predict.
```

Figure 20: Dataset description for kaggle_spaceship-titanic.