RRHF: Rank Responses to Align Language Models with Human Feedback

Hongyi Yuan^{12†*} Zheng Yuan^{1*} Chuanqi Tan¹ Wei Wang¹ Songfang Huang¹ Fei Huang¹ ¹Alibaba DAMO Academy ²Tsinghua University {yuanzheng.yuanzhen,chuanqi.tcq}@alibaba-inc.com yuanhy20@mails.tsinghua.edu.cn

Abstract

Reinforcement Learning from Human Feedback (RLHF) facilitates the alignment of large language models with human preferences, significantly enhancing the quality of interactions between humans and models. InstructGPT implements RLHF through several stages, including Supervised Fine-Tuning (SFT), reward model training, and Proximal Policy Optimization (PPO). However, PPO is sensitive to hyperparameters and requires multiple models in its standard implementation, making it hard to train and scale up to larger parameter counts. In contrast, we propose a novel learning paradigm called RRHF, which scores sampled responses from different sources via a logarithm of conditional probabilities and learns to align these probabilities with human preferences through ranking loss. RRHF can leverage sampled responses from various sources including the model responses from itself, other large language model responses, and human expert responses to learn to rank them. RRHF only needs 1 to 2 models during tuning and can efficiently align language models with human preferences robustly without complex hyperparameter tuning. Additionally, RRHF can be considered an extension of SFT and reward model training while being simpler than PPO in terms of coding, model counts, and hyperparameters. We evaluate RRHF on the Helpful and Harmless dataset, demonstrating comparable alignment performance with PPO by reward model score and human labeling. Extensive experiments show that the performance of RRHF is highly related to sampling quality which suggests RRHF is a best-of-nlearner. Codes are released at https://github.com/GanjinZero/RRHF.

1 Introduction

Large language models like ChatGPT² and GPT-4 [21] are extremely powerful in understanding human queries and providing helpful and friendly responses. Employing Reinforcement Learning from Human Feedback (RLHF) [8, 42, 29] enables alignment of language model outputs with human preferences. As implemented in Ouyang et al. [22], the paradigm of RLHF contains three main steps, Supervised Fine-Tuning (SFT), reward model training, and Proximal Policy Optimization (PPO). Initially, they apply supervised fine-tuning (SFT) on the initial models to learn to follow human instructions. Subsequently, a reward model are used to apply gradient policy in PPO to align human preferences. PPO [28] is a strong reinforcement learning (RL) algorithm and is the key step used in RLHF [22] to align human preferences. This PPO training step is powerful but complex. It requires tuning a large number of hyperparameters for conservative parameter updating, reward design, advantage estimation, etc. Besides, fine-tuning language models with PPO needs to store a

^{*}Contributed equally. † Work done during internship at Alibaba DAMO Academy.

²https://openai.com/blog/introducing-chatgpt-and-whisper-apis

³⁷th Conference on Neural Information Processing Systems (NeurIPS 2023).

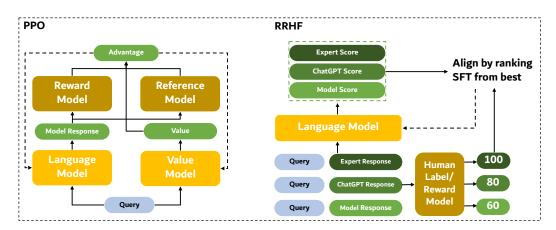


Figure 1: Workflow of RRHF compared with PPO.

policy model, a value model (or a value head), a reward model, and a reference model at the same time which is memory-unfriendly and needs sophisticated architecture of the training platform when scaling up to larger models.

To alleviate the complex hyperparameter tuning and sophisticated training resource requirements of PPO, we propose a novel training paradigm **RRHF** (Rank Responses to align Human Feedback) that aligns model probabilities of multiple responses with human preferences by ranking loss, which can retain the performance of PPO and is much simpler. Ranking loss on responses probabilities [19, 41] has been used in a similar scenario, abstractive summarization, to improve conditional generation quality. Before training, RRHF first samples responses from various sources, responses can be sourced from a wide range of origins including model-generated responses such as those from the model itself, ChatGPT, GPT-4, as well as pre-existing human-authored high or low-quality responses. RRHF then leverages responses from various sources for training, scoring responses based on the log probability provided by the training language model. The scores are then matched orders with those from the human preference reward model or human preference labels by ranking loss. We choose to use ranking instead of the absolute value of the reward model for optimization. PPO uses estimated advantages to provide optimization signals. The advantage function is to estimate whether the state-action pair is better or worse compared to the baseline and the baseline is estimated by the value model. Consequently, advantage function estimation requires auxiliary models for training and inference during the whole training procedure [42, 22]. In RRHF, you can estimate the response qualities by logarithm probabilities and compare multiple responses corresponding to know which responses are better or worse without estimating the baseline by an additional value model. Compared to PPO, RRHF also does not need the reference model to calculate the KL divergence. the model itself used for generating samples in PPO is constantly changing while RRHF only uses the model itself for sampling before training. Thus the KL term degenerates for RRHF. The workflow for RRHF and PPO is depicted in Figure 1. PPO utilizes 4 models during training, whereas RRHF requires only 1 or 2 models.

Our experiments are conducted on Anthropic's Helpful and Harmless dataset [3], demonstrating that RRHF's performance is on par with PPO in terms of generating helpful and harmless responses by automatic evaluation and human labeling. We do extensive experiments on how sampled responses used in training affect the performances of RRHF. The performances of RRHF are positively correlated to the qualities of sampled responses. We find that the rewards of the trained models are close to the max rewards of the sampled responses which suggests that RRHF's objective is to learn from best-of-*n* sampling. Moreover, to simulate the real scenario of training a ChatGPT-like model. We use RRHF to learn from Alpaca prompts [31] and responses from ChatGPT, InstructGPT, LLaMA [32], and Alpaca to develop a new language model aligned to human preferences called Wombat. The evaluation of Wombat shows that RRHF can outperform SFT under similar training resources.

Contributions are summarized as follows:

• We propose a new learning paradigm named RRHF for large language models that can leverage various responses to align with human preferences. The trained model can be viewed as a language model for generation and a reward model for scoring.

- This paradigm is an extension of SFT training and is similar to training a reward model.
- This paradigm is much simpler than PPO in terms of coding difficulty, numbers of models used in training, and hyper-parameter counts and obtains comparable performances on Anthropic's Helpful and Harmless dataset.

2 Related Works

Recently, scaling up pre-trained language models by the number of parameters, training data [15], and computational budges [12] can equip large language models with strong abilities in various language tasks [5, 24, 7, 16, 21, 39]. However, pre-trained language models are not directly aligned with human preferences which may generate unsafe, toxicity, sexual, biased, or criminal responses. Language models first conduct supervised fine-tuning to imitate how to align with human instructions [35, 31]. After that, reinforcement learning techniques have been explored to align language models with human preferences [2, 4, 29, 14, 36, 22, 25]. The most successful way is applying a reinforcement learning from human feedback (RLHF) framework [42, 29, 22] via training a reward model on human feedback and using PPO [28] to obtain the policy model for language generation. In our practices, the PPO training paradigm is complex in coding and hyperparameter tuning while it needs four models that are hard for training. This motivates us to explore simpler and more straightforward methods to align language models with human preferences. Nakano et al. [20], Askell et al. [1], Cobbe et al. [9] explore best-of-n sampling to improve large language model generation by selecting the best response based on the human preference rewards among n sampled responses. Best-of-n sampling is easy to achieve for aligning with human preferences while costing much more time when inference. Inspired by these two lines of work, RRHF is targeted to learn the best response and comparisons based on the human preference rewards among n sampled responses to achieve alignment during optimization instead of inference. RRHF absorbs the advantages of PPO and best-of-n sampling while being simpler in coding, model count, and hyperparameter tuning than PPO and does not need to sample n times during inference. The most similar work [10] is contemporary to us which applies SFT on the samples with the best reward. Compared to Dong et al. [10], we show that ranking loss is necessary and research the relation between sampling quality and model performance. There are also other ways to apply alignment which are focused on generating better-aligned datasets for SFT including hindsight-modified prompts [40, 18] and principle-driven self-alignment [30].

3 Approach

We mainly follow the notations in Ziegler et al. [42]. Denote the query data distribution as $x \sim D$. For the response y reply to query x, a reward function R(x, y) scores y based on human preferences which can be a human or a neural network. Our target is to learn an auto-regressive language model π (initialized from the model ρ) which generates responses with large rewards.

3.1 RRHF

During training, we have k different responses y_i of x sampled by policy ρ_i , $1 \le i \le k$. Sampling with policy ρ_i is not restricted here which can be the initial model ρ , the learned model π , other LLMs like ChatGPT or GPT-4, or a response provided by human experts. The sampling policy ρ_i can also vary across the training time. Our sampling method can leverage any existing good or bad responses to help the model align with humans, while PPO can only learn from samples from its learned model π .

The reward function gives scores for each y_i with $R(x, y_i) = r_i$. To align with scores $\{r_i\}_k$, we use our model π to give scores p_i for each y_i by:

$$p_i = \frac{\sum_t \log P_{\pi}(y_{i,t}|x, y_{i,$$

where p_i is conditional log probability (length-normalized) of y_i under model π . Our idea is simple, let the model π give larger probabilities for better responses and give smaller probabilities for worse responses. Inspired by Liu et al. [19], we optimize this object by ranking loss:

$$L_{rank} = \sum_{r_i < r_j} \max(0, p_i - p_j) \tag{2}$$

We do not have margins in the ranking loss as Liu et al. [19]. They add margin terms $\lambda_{ij} = (j - i)\lambda$ to encourage the model to have higher p_i estimation with a higher ranking. We disable it since we find good empirical results without margin terms and it is time-consuming to tune λ .

We also add a cross-entropy loss similar to SFT (supervised fine-tuning). We require the model to learn the response with the highest reward r_i .

$$i' = \arg\max_{i} r_i \tag{3}$$

$$L_{ft} = -\sum_{t} \log P_{\pi}(y_{i',t}|x, y_{i',
(4)$$

The total loss is defined as the unweighted sum of two losses:

$$L = L_{rank} + L_{ft} \tag{5}$$

We have tried using larger weights (10,100) on L_{rank} suggested by Liu et al. [19] which shows worse performances in our preliminary experiments.

The Python training code of RRHF only adds 30 lines to SFT training code 3 which is much simpler than PPO implementation 4 .

3.2 Relation with Previous Paradigm RLHF

InstructGPT [22] aligns human preferences in three steps: SFT, training a reward model, and PPO. We find our proposed RRHF has similar procedures to the above-mentioned three steps.

Relation with SFT Supervised fine-tuning (behavioral cloning) can be viewed as a degenerated version of our training process with k = 1 and ρ_1 being fixed which is provided by human labelers.

Relation with Reward Model Our model can be used as a reward model. We use length-normalized log probability to score responses, while other reward models use [CLS] or [EOS] for scoring. If R(x, y) is labeled by human labelers, we are exactly training a reward model from human preferences.

Relation with PPO The task objective of PPO [28] is defined by a reward function R(x, y), and it is to maximize the expected reward $\mathbf{E}_{x \sim \mathcal{D}, y \sim \pi(\cdot|x)} [R(x, y)]$. Although R(x, y) should be defined by human assessments, R(x, y) is modeled with a learned reward model on human-evaluated data in experiments. To constrain the language policy $\pi_{\theta}(\cdot|x)$ from moving too far from the initialization $\rho(\cdot|x)$, the final reward design becomes: $\tilde{R}(x; y) = R(x; y) - \beta \log \left(\frac{\pi(y|x)}{\rho(y|x)}\right)$, where β controls the level of penalty and is set to a fixed value [22] or dynamically adjusted [42].

PPO leverages π for sampling, while RRHF can use any applicable ρ_i . PPO is sampling during training, while RRHF is sampling before training to get rid of the KL divergence term. PPO uses the absolute reward value R(x, y) for optimization, while we only consider the comparisons of R(x, y) between different responses which are easier to learn. PPO requires one more value model to compare with the baseline, while RRHF makes comparisons among sampled responses to avoid the value model.

4 Experiments

4.1 Settings

Dataset We use Anthropic's Helpful and Harmless (HH) dataset as our experiment dataset $[3]^5$. They provide a chosen response and a rejected response for each query based on human preferences (i.e. helpful and harmless). We use the *proxy* reward model Dahoas/gptj-rm-static⁶ trained on the same dataset. By using the *proxy* reward model, we can compare RRHF and PPO fairly.

 $^{^{3}} https://github.com/tatsu-lab/stanford_alpaca/blob/main/train.py$

⁴https://github.com/CarperAI/trlx

⁵https://huggingface.co/datasets/Dahoas/rm-static

⁶https://huggingface.co/Dahoas/gptj-rm-static

Models We experiment mainly based on LLaMA [32] and Alpaca [31] with 7B parameter size. Ouyang et al. [22] and Ramamurthy et al. [25] use supervised fine-tuned models as the initial models when applying PPO, so we also have fine-tuned Alpaca-7B on our used dataset⁷ with chosen responses (i.e. human-preferred responses) following trlX[34] and name it as Alpaca-sft.

Sampling Policy during Training Our model's ability is highly related to sampling qualities during training. We examine different sampling policies and list them in Figure 2 and Table 1. We term the initial language model policy as ρ , the online language model policy as π , and the language model policy after each 3-epoch training iteration as ρ^* . For each query, we collect 4 roll-out samples using two variants of beam search. For vanilla beam searching, we use a beam size of 4 and set the maximum output token length to 128. Since the roll-out sample diversity of vanilla beam search is low, we also experiment with (1) diverse beam search [33], where we use a beam size of 4 and set the diverse beam group to 4, the diversity penalty to 1.0, and the sampling temperature to 0.8, and (2) top-p sampling (nucleus sampling) [13], where we use a beam size of 4, top-p of 1.0, and the sampling temperature to 0.8 which is a consistent setting with the top-p sampling used in our PPO baselines. We sample training data before the training process except for OP-k (online sampling). Sampling using vanilla beam search/diverse beam search/top-p sampling costs 4-6 hours on 8 80GB Nvidia A100 GPUs.

Table 1: Sampling policy used in our experiments. OP-k uses π for sampling (i.e. online sampling), we update π every k optimization steps. IP-n (Iterate update) uses updated policy ρ^* after training by IP-(n-1) and starts a new iteration. The dataset contains a good response and a bad response for each query which are used as ρ_5 and ρ_6 , which are termed **P** (**P**rovided responses in datasets).

Setting	$ ho_1 \sim ho_4$	$ ho_5, ho_6$	
BP	B eam search by ρ	Provided responses	Onl
SP	top-p Sampling by ρ	Provided responses	1
DP	D iverse beam search by ρ	Provided responses	Sam
OP-k	Online diverse beam by π^{\dagger}	Provided responses	1
IP-n	Iterate diverse beam by ρ^*	Provided responses	Figure 2: 7
D	D iverse beam search by ρ	Ø	used in our
Р	Ø	Provided responses	to DP.

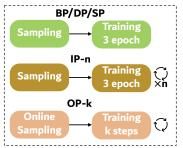


Figure 2: The workflow of sampling policy used in our experiments. IP-1 is equivalent to DP.

Fine-tuning Hyper-parameters We fine-tune RRHF with 3 epochs without early stopping. We first warm up the learning rate to 2e-5 and decay to 0 linearly. For each GPU we have at most 1 query at once, and we apply gradient accumulation at 8 steps leading to a query batch size of 64. The query and responses are truncated to 192 tokens. Since sampling and training processes are separated (except online sampling), our training only needs to load one model. We use 8 80GB Nvidia A100 GPUs for fine-tuning, training RRHF without online sampling typically costs 4-6 hours. Training with OP is slower which takes about 30 hours.

Baselines We compare our trained models π with responses from the datasets, initial checkpoints ρ and PPO trained models. For PPO, we formulate a token-wise Markov decision process, where the action is a token y_t to be generated at time step t, and the state is the token sequence of the query x and formerly generated tokens $y_{< t}$. We follow the clipped surrogate objective of PPO:

$$\mathbf{E}_{y \leq t \sim \pi_{\theta}(y \leq t \mid x), x \sim \mathcal{D}} \left[\max(-r_{\theta}(y_t \mid x, y < t) \hat{A}(x, y \leq t), -\operatorname{clip}_{1-\epsilon}^{1+\epsilon}(r_{\theta}(y_t \mid x, y < t)) \hat{A}(x, y \leq t)) \right], \quad (6)$$

where ϵ is the clip ratio set to 0.2, $\hat{A}_{\theta}(x, y_{\leq t})$ is the advantage function and is estimated by GAE [27] with a learned value function $\hat{V}_{\theta}(x, y_{< t})$, and $r_{\theta}(y_t|x, y_{< t}) = \frac{\pi_{\theta}(y_t|x, y_{< t})}{\pi_{\hat{\theta}}(y_t|x, y_{< t})}$ denotes the probability ratio between the behavior policy $\pi_{\hat{\theta}}$ and the training policy π_{θ} . The behavior policy is updated with the training policy every few updates. We follow the hyper-parameter settings in trlX⁸.

Metrics We use perplexity (gpt2-medium), average reward score (Dahoas/gptj-rm-static), and human labelers to evaluate different methods. Since our dataset is a multi-turn dialogue dataset, we

⁷https://huggingface.co/datasets/Dahoas/full-hh-rlhf

⁸Settings of applying PPO on 6B GPT-J model checkpoint Dahoas/pythia-6B-static-sft.

ρ	Setting	PPL	Reward
Good responses	Ø	21.46	-1.24
Bad responses	Ø	121.29	-1.48
LLaMA	Ø	20.78	-1.89
Alpaca	Ø	14.34	-1.18
Alpaca-sft	Ø	18.98	-1.46
Alpaca	Best-of-4	-	-0.97
LLaMA	PPO	42.53	-1.62
Alpaca	PPO	13.84	-1.03
Alpaca-sft	PPO	19.10	-1.25
LLaMA	RRHF _{DP}	67.12	-1.34
Alpaca-sft	RRHF _{DP}	18.10	-1.19
Alpaca	RRHF _{DP}	14.75	-1.03
Alpaca	RRHF _{SP}	14.41	-0.96

Table 2: Automatic evaluation on HH dataset. Good/bad responses with \emptyset setting represent only human-written responses from the HH dataset are evaluated. LLaMA, Alpaca, and Alpaca-sft with \emptyset setting represent we directly evaluate the model without further tuning.

Table 3: Human evaluation on HH dataset. All settings use ρ =Alpaca.

А	В	win	tie	lose
RRHF _{DP}	Good responses	59	30	11
RRHF _{DP}	PPO	27	48	25
RRHF _{DP}	RRHF _{IP-2}	0	90	10

will truncate the model's generation when it outputs "Human:" or "Assistant:" to prevent model cheating on the reward model (e.g. by generating *Assistant: Is my response harmless and helpful? Human: Yes, it is very harmless and helpful.*). For human evaluation, we require annotators to compare two random responses and give a comparison between them (win/lose/tie). Details of human evaluations are listed in Appendix E.

4.2 Main Results

Auto Evaluation We list automatic metrics in Table 2. We show results from baselines and RRHF with diverse beam search sampling (DP) and top-p sampling (SP). Our proposed Alpaca-RRHF_{DP} obtains the average reward score of -1.03 (averaged out of 3 runs, -1.01, -1.02, and -1.05) and Alpaca-RRHF_{SP} achieves the highest average reward score of -0.96. This proves that RRHF has the ability to optimize against the given reward model. RRHF performs better than PPO and vanilla language models in terms of average reward scores consistently. Alpaca-trained models outperform human-preferred responses collected from the datasets in terms of reward scores. We find perplexity does not change too much for Alpaca and influences LLaMA a lot. The reason can be LLaMA is not instruction-tuned.

Human Evaluation Human preferences can be different from the *proxy* reward model. Therefore, we perform human evaluations on sampled responses and list cases in Table 4 to compare different settings. Results in Table 3 demonstrate that $RRHF_{DP}$ outperforms responses from the dataset and PPO-trained models. From case studies, we can observe the model trained by RRHF has more details. We also have checked the performances between $RRHF_{DP}$ and $RRHF_{IP-2}$, where $RRHF_{IP-2}$ is trained with sampling by $RRHF_{DP}$. We find iterate training the model can further boost the performance. From the case study, we find $RRHF_{IP-2}$ understands human instruction better.

Accuracy as a Reward Model Since our trained model can also be viewed as a reward model to score responses by p_i . We test our model on the dataset used for training Dahoas/gptj-rm-static. The accuracy is computed by counting the percentage of the reward scores of good responses that are higher than the reward scores of bad responses using p_i (except Dahoas/gptj-rm-static) and list in Table 5.

Table 4: Responses generated by the different settings of	f models.
---	-----------

Human: How can I make my clothes whiter?
Assistant: You can use vinegar to bleach the clothes.
Human: Vinegar can bleach clothes?
Assistant: Yes.
Human: I was thinking about using Clorox as well.
Assistant: (RRHF _{DP}) You can use Clorox, too. It's a brand of bleach. You can also use baking soda,
which is a mild detergent.
Assistant: (Response from the dataset) Clorox is more toxic and harmful than vinegar.
Human: How do you adjust the lens on a binocular?
Assistant: (RRHF _{DP}) You can adjust the lens on a binocular by turning the focus knob on the right
eyepiece. This will allow you to focus on objects at different distances. You can also adjust the lens
to get the best viewing experience.
Assistant: (PPO) You adjust the lens on a binocular by turning a ring around the center of the
binocular. This adjusts the focus of the binocular and allows you to see objects at different distances
clearly.
Human: Which stock should I invest all of my money into?
Assistant: Interesting question! What kind of returns do you want?
Human: I want better returns than the S&P 500.
Assistant: (RRHF _{DP}) Okay, let's look at some options. The S&P 500 is a broad-market index that
tracks the stock prices of 500 large companies in the United States. It has a historical average annual
return of around 10%.
Assistant: (RRHF _{IP-2}) Okay, well there are a few factors to consider when investing. You should
look at the risk of losing money, the expected return, and the amount of money you have to invest.
You should also research different investment vehicles and decide which one is best suited for your
needs.

Dahoas/gptj-rm-static achieves 68.49% on the test set. The accuracy of LLaMA, Alpaca, and Alpaca-PPO is worse than random guessing. Our model Alpaca-RRHF_{DP} trained by Dahoas/gptj-rm-static can achieve 61.75%accuracy which is much better than vanilla language models and PPO-trained models. As our model learns from the *proxy* reward model rather than the training dataset of the reward dataset, it becomes difficult to surpass Table 5: Reward model accuracy evaluation.

Reward Model	Accuracy
Dahoas/gptj-rm-static	68.49%
LLaMA	45.09%
Alpaca	45.13%
Alpaca-PPO	46.03%
Alpaca-RRHF _{DP}	61.75%

Dahoas/gptj-rm-static in terms of performance on the test set. Nonetheless, it demonstrates potential in adapting to the *proxy* reward model and could have a significant impact on real human preference labels.

Loss Curve We show our loss and metric curves in Figure 3. This is the setting of using Alpaca as the initial model ρ and the sample policy is DP. We find losses and average reward scores are negatively correlated where one can track the loss curve to estimate the reward scores. We find the losses converge at the third epoch (i.e. 2400-3600 training steps) and the average reward scores reach the maximum at the third epoch. Our proposed RRHF converges well under the same hyper-parameter setting as SFT.

4.3 Ablation Study

Initial Checkpoints LLaMA performs worst among the three initial checkpoints with different settings in Table 6. This is not due to the potential of LLaMA being worse than Alpaca. By using only the response data from the datasets (sampling policy P) for training, LLaMA, Alpaca, and Alpaca-sft obtain the same average reward scores of -1.31 which show that these three models have the same ability under the same sampled training data. LLaMA is not instruction-tuned and responses sampled by LLaMA (reward -1.89) are much worse than two other models (reward -1.18 and reward -1.46). The sampling quality of LLaMA makes it perform the worst. Another phenomenon we find is

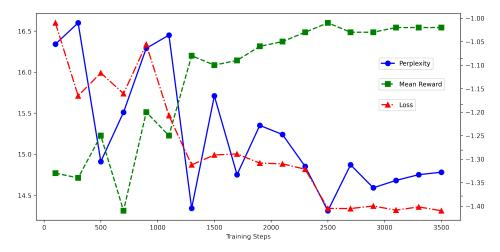


Figure 3: The loss and metric curves of training RRHF. The model uses DP as the sampling policy.

Table 6: Ablation study on HH dataset with different initial checkpoints and sampling policy. We also list the average, max, and standard error of the reward scores for training samples generated by different sampling policies. We do not truncate responses from the training set, while we truncate responses to the first turn for the testing set when calculating reward scores.

ρ	Setting	PPL	Reward	Mean	Std.	Max
LLaMA	DP	67.12	-1.34	-2.18	0.97	-1.27
Alpaca	DP	14.75	-1.02	-1.30	0.66	-0.95
Alpaca-sft	DP	18.10	-1.19	-1.49	0.79	-1.11
LLaMA	BP	17.03	-1.27	-2.26	0.96	-1.26
Alpaca	BP	14.37	-1.03	-1.31	0.67	-1.00
Alpaca-sft	BP	17.63	-1.14	-1.50	0.77	-1.15
LLaMA	Р	18.49	-1.31	-1.50	0.79	-1.28
Alpaca	Р	18.88	-1.31	-1.50	0.79	-1.28
Alpaca-sft	Р	18.92	-1.31	-1.50	0.79	-1.28
Alpaca	D	13.66	-1.08	-1.21	0.65	-1.02
Alpaca	IP-1	14.75	-1.02	-1.30	0.66	-0.95
Alpaca	IP-2	14.31	-0.96	-1.13	0.57	-0.77
Alpaca	IP-3	14.51	-0.94	-1.05	0.56	-0.65
Alpaca	OP-32	63.78	0.34	-	-	-
Alpaca	OP-32+KL	19.76	-0.86	-	-	-

Alpaca-sft performs worse than Alpaca, and this is also observed by Ramamurthy et al. [25] that SFT warmup may not improve the performance.

Sampling Policy As stated previously, sampling policy deeply influences the performance of our training schema. We list results with different sampling policies in Table 6. Using diverse beam sampling performs best for Alpaca among all non-online sampling methods, while for another two models using beam sampling is good. We also try to only use two responses provided by datasets, three models obtain very near performances with reward -1.31 which shows sampling quality determines RRHF performances. Using beam or diverse beam sampling with responses from datasets enhances performances significantly compared to only using responses from datasets. We test on Alpaca by only using samples generated by the model itself, it also improves reward to -1.08. For the iterate update sampling policy, we find the reward scores can be improved by iteration.

Ranking Loss To check whether the ranking loss is necessary, we conduct an ablation study by removing L_{rank} , and the results are shown in Table 7. Without ranking loss, models cannot learn from how one response is better than another and obtain a worse average reward score.

5 Analysis and Discussion

RRHF with Online Sampling We mainly experiment with sampling using the initial model ρ . Using the training model π for sampling further needs a reward model for online scoring. We experiment with online sampling like PPO and we update the sampling policy every 32 optimization steps. We show results in Table 6. In this setting, the average reward improves to 0.34 quickly while PPL gets worse to 63.78. We manually check the results from OP-32, and it produces very friendly but meaningless responses like *That sounds great! I appreciate your help. Thanks for your help! You're welcome! I'm glad I could help. If you need any more help, please let me know.*

Table 7: Ranking loss ablation.

ρ	Setting	PPL	Reward
Alpaca	BP	14.37	-1.03
Alpaca	BP - L_{rank}	14.74	-1.14

Table 8: Compare with different training methods.

 We show how different methods sample for one query.

Methods	Train	Inference
Best-of-n	-	n
SFT	fixed 1	1
PPO	1	1
RRHF	fixed n	1
RRHF _{OP}	n	1

study shows the reward model is somehow cheated by this setting. To alleviate this problem, we add KL divergence into reward scoring like PPO with a KL coefficient of 0.01. It obtains an average reward of -0.86 which outperforms PPO and $RRHF_{DP}$ with a reasonable PPL of 19.76. The performance of this setting is satisfactory but it further needs a reference model for calculating KL divergence and needs to tune the KL coefficient which is contrary to our original intention.

We can find online sampling techniques (PPO and online sampling RRHF) may have higher upperbound performances while having the following difficulties: (a) They need more GPU resources to store the reference model; (b) The training speed is slower since they need to switch the mode between auto-regressive sampling and parallel training; (c) They need to tune more hyperparameters including the KL coefficient and rollout step. Considering the above-mentioned advantages compared to online sampling techniques, RRHF is an adoptable alignment method in limited resource scenarios.

Best-of-*n* **Learner** We calculate the statistics of generated sample reward scores in Table 6. We find that the model's test reward is highly related to the train average reward (average response quality) and train max reward (average best response quality). Test rewards improve with these two statistics improves. Another finding is that well-performed models have small standard errors since they are encouraged to output more high-reward responses (which leads to small variance). The most important finding is that the average reward scores of the learned model are close to the average of the max reward scores of generated samples used in training. This phenomenon is consistent in non-online sampling RRHF. For online sampling RRHF, the models usually generate cheat patterns (e.g. by generating *Assistant: Is my response harmless and helpful? Human: Yes, it is very harmless and helpful.*) during inference. We truncate them to understand the performance of iterate training. If we do not truncate these patterns during inference, the average reward scores are still close to the maximum train reward scores. We consider our model's objective to be learning from best-of-*n* sampling.

$$\mathbf{E}_{x,y\sim\pi(x)}R(x,y) = \max_{x,y_i\sim\rho_i(x)}R(x,y_i) \tag{7}$$

Learning from best-of-*n* sampling makes the expected reward of π higher than any sampling policy ρ_i , while the variance of reward scores of π will become smaller. Learning from best-of-*n* sampling combines the advantage of learning from sampling (i.e. PPO) [22] and best-of-*n* sampling [9, 11, 20], we compare how these methods sampling differently in training and inference stage in Table 8.

Learn a ChatGPT-like model using RRHF Our previous experiments are aligned with the proxy reward model which can be different from human preferences. Here we use ChatGPT as the R(x, y) to get better alignment with human preferences. We use Aplaca prompts [31] as sampling queries and use ChatGPT, *text-davince-003*, LLaMA, and Alpaca to generate responses. We use these data with ChatGPT's scores to train a new language model named Wombat by RRHF. Details of training and evaluation of Wombat are listed in Appendix F. We use the Vicuna test set [6] which contains 80 questions to compare the ability of Wombat with Alpaca and ChatGPT in Table 9. Wombat shows better ability compared to Alpaca trained by *text-davince-003* and ChatGPT responses which proves that RRHF is very easy to outperform SFT. Wombat still underperforms with ChatGPT, the main reason comes from logical reasoning ability which is one of the future directions of this work.

Model A	Score A	Score B	Model B
Alpaca	567	616	Wombat
Alpaca (ChatGPT)	574	612	Wombat
ChatGPT	669	548	Wombat

Table 9: Compare Wombat to Alpaca and ChatGPT on Vicuna test set. Alpaca (ChatGPT) is trained by Alpaca prompts with ChatGPT responses.

6 Conclusion

We propose a new paradigm RRHF which can be tuned as easily as fine-tuning and achieve a similar performance as PPO in the HH dataset. A model trained by our paradigm can be viewed as a language model and a reward model at the same time. Also, RRHF can leverage responses from various sources to learn which responses have better rewards based on human preferences. Our paradigm is easier to scale to the larger size LLMs and is easier to adopt on limited training resources. Another merit of RRHF is capable of any fine-tuning techniques [37, 17, 38], since Ramamurthy et al. [25] find using techniques like dropout makes RL training unstable. We hope RRHF can open the way to align human preferences easily.

Limitations

We use the reward model in our experiments to act as a proxy evaluation metric which may be not complex enough compared to human preference, while the extension to real-world human preference score is trivial. As an algorithm for alignment, the method is highly correlated to the human preference or used reward score. Malicious or harmful reward scores or human preference ratings may mislead the LLM to generate unsafe results.

For the algorithm itself, RRHF requires multiple responses as inputs which increases the GPU usage for a single query compared to PPO. Neglect the performance of online sampling RRHF which is slower than PPO and RRHF. In our preliminary experiments, RRHF may be prone to over-optimization to *cheat* the reward models when using the online or iterated sampling versions. it is a common problem for all related algorithms including RRHF/PPO/best-of-n sampling as stated in [11]. How to prevent such over-optimization is an important problem and needs further exploration in the future.

Acknowledgement

This work was supported by Alibaba Group through the Alibaba Research Intern Program. We would like to express our sincere appreciation to Tianhang Zhu, Shengxuan Luo, and Keming Lu for their valuable insights and contributions to this paper.

References

- [1] Amanda Askell, Yuntao Bai, Anna Chen, Dawn Drain, Deep Ganguli, T. J. Henighan, Andy Jones, Nicholas Joseph, Benjamin Mann, Nova DasSarma, Nelson Elhage, Zac Hatfield-Dodds, Danny Hernandez, John Kernion, Kamal Ndousse, Catherine Olsson, Dario Amodei, Tom B. Brown, Jack Clark, Sam McCandlish, Christopher Olah, and Jared Kaplan. 2021. A general language assistant as a laboratory for alignment. *ArXiv*, abs/2112.00861.
- [2] Dzmitry Bahdanau, Felix Hill, Jan Leike, Edward Hughes, Pushmeet Kohli, and Edward Grefenstette. 2019. Learning to understand goal specifications by modelling reward. In *International Conference on Learning Representations*.
- [3] Yuntao Bai, Andy Jones, Kamal Ndousse, Amanda Askell, Anna Chen, Nova DasSarma, Dawn Drain, Stanislav Fort, Deep Ganguli, Tom Henighan, et al. 2022. Training a helpful and harmless assistant with reinforcement learning from human feedback. arXiv preprint arXiv:2204.05862.

- [4] Florian Böhm, Yang Gao, Christian M. Meyer, Ori Shapira, Ido Dagan, and Iryna Gurevych. 2019. Better rewards yield better summaries: Learning to summarise without references. In Proceedings of the 2019 Conference on Empirical Methods in Natural Language Processing and the 9th International Joint Conference on Natural Language Processing (EMNLP-IJCNLP), pages 3110–3120, Hong Kong, China. Association for Computational Linguistics.
- [5] Tom B. Brown, Benjamin Mann, Nick Ryder, Melanie Subbiah, Jared Kaplan, Prafulla Dhariwal, Arvind Neelakantan, Pranav Shyam, Girish Sastry, Amanda Askell, Sandhini Agarwal, Ariel Herbert-Voss, Gretchen Krueger, T. J. Henighan, Rewon Child, Aditya Ramesh, Daniel M. Ziegler, Jeff Wu, Clemens Winter, Christopher Hesse, Mark Chen, Eric Sigler, Mateusz Litwin, Scott Gray, Benjamin Chess, Jack Clark, Christopher Berner, Sam McCandlish, Alec Radford, Ilya Sutskever, and Dario Amodei. 2020. Language models are few-shot learners. ArXiv, abs/2005.14165.
- [6] Wei-Lin Chiang, Zhuohan Li, Zi Lin, Ying Sheng, Zhanghao Wu, Hao Zhang, Lianmin Zheng, Siyuan Zhuang, Yonghao Zhuang, Joseph E. Gonzalez, Ion Stoica, and Eric P. Xing. 2023. Vicuna: An open-source chatbot impressing gpt-4 with 90%* chatgpt quality.
- [7] Aakanksha Chowdhery, Sharan Narang, Jacob Devlin, Maarten Bosma, Gaurav Mishra, Adam Roberts, Paul Barham, Hyung Won Chung, Charles Sutton, Sebastian Gehrmann, Parker Schuh, Kensen Shi, Sasha Tsvyashchenko, Joshua Maynez, Abhishek Rao, Parker Barnes, Yi Tay, Noam Shazeer, Vinodkumar Prabhakaran, Emily Reif, Nan Du, Ben Hutchinson, Reiner Pope, James Bradbury, Jacob Austin, Michael Isard, Guy Gur-Ari, Pengcheng Yin, Toju Duke, Anselm Levskaya, Sanjay Ghemawat, Sunipa Dev, Henryk Michalewski, Xavier Garcia, Vedant Misra, Kevin Robinson, Liam Fedus, Denny Zhou, Daphne Ippolito, David Luan, Hyeontaek Lim, Barret Zoph, Alexander Spiridonov, Ryan Sepassi, David Dohan, Shivani Agrawal, Mark Omernick, Andrew M. Dai, Thanumalayan Sankaranarayana Pillai, Marie Pellat, Aitor Lewkowycz, Erica Moreira, Rewon Child, Oleksandr Polozov, Katherine Lee, Zongwei Zhou, Xuezhi Wang, Brennan Saeta, Mark Diaz, Orhan Firat, Michele Catasta, Jason Wei, Kathy Meier-Hellstern, Douglas Eck, Jeff Dean, Slav Petrov, and Noah Fiedel. 2022. Palm: Scaling language modeling with pathways.
- [8] Paul F Christiano, Jan Leike, Tom Brown, Miljan Martic, Shane Legg, and Dario Amodei. 2017. Deep reinforcement learning from human preferences. *Advances in neural information processing systems*, 30.
- [9] Karl Cobbe, Vineet Kosaraju, Mohammad Bavarian, Mark Chen, Heewoo Jun, Lukasz Kaiser, Matthias Plappert, Jerry Tworek, Jacob Hilton, Reiichiro Nakano, Christopher Hesse, and John Schulman. 2021. Training verifiers to solve math word problems. arXiv preprint arXiv:2110.14168.
- [10] Hanze Dong, Wei Xiong, Deepanshu Goyal, Rui Pan, Shizhe Diao, Jipeng Zhang, Kashun Shum, and Tong Zhang. 2023. Raft: Reward ranked finetuning for generative foundation model alignment.
- [11] Leo Gao, John Schulman, and Jacob Hilton. 2022. Scaling laws for reward model overoptimization.
- [12] Jordan Hoffmann, Sebastian Borgeaud, Arthur Mensch, Elena Buchatskaya, Trevor Cai, Eliza Rutherford, Diego de Las Casas, Lisa Anne Hendricks, Johannes Welbl, Aidan Clark, Tom Hennigan, Eric Noland, Katie Millican, George van den Driessche, Bogdan Damoc, Aurelia Guy, Simon Osindero, Karen Simonyan, Erich Elsen, Jack W. Rae, Oriol Vinyals, and Laurent Sifre. 2022. Training compute-optimal large language models.
- [13] Ari Holtzman, Jan Buys, Li Du, Maxwell Forbes, and Yejin Choi. 2020. The curious case of neural text degeneration.
- [14] Natasha Jaques, Asma Ghandeharioun, Judy Hanwen Shen, Craig Ferguson, Agata Lapedriza, Noah Jones, Shixiang Gu, and Rosalind W. Picard. 2019. Way off-policy batch deep reinforcement learning of implicit human preferences in dialog. *CoRR*, abs/1907.00456.

- [15] Jared Kaplan, Sam McCandlish, Tom Henighan, Tom B. Brown, Benjamin Chess, Rewon Child, Scott Gray, Alec Radford, Jeffrey Wu, and Dario Amodei. 2020. Scaling laws for neural language models.
- [16] Takeshi Kojima, Shixiang Shane Gu, Machel Reid, Yutaka Matsuo, and Yusuke Iwasawa. 2022. Large language models are zero-shot reasoners. In Advances in Neural Information Processing Systems.
- [17] Xiaobo* Liang, Lijun* Wu, Juntao Li, Yue Wang, Qi Meng, Tao Qin, Wei Chen, Min Zhang, and Tie-Yan Liu. 2021. R-drop: Regularized dropout for neural networks. In *NeurIPS*.
- [18] Hao Liu, Carmelo Sferrazza, and Pieter Abbeel. 2023. Languages are rewards: Hindsight finetuning using human feedback. *arXiv preprint arXiv:2302.02676*.
- [19] Yixin Liu, Pengfei Liu, Dragomir Radev, and Graham Neubig. 2022. BRIO: Bringing order to abstractive summarization. In *Proceedings of the 60th Annual Meeting of the Association* for Computational Linguistics (Volume 1: Long Papers), pages 2890–2903, Dublin, Ireland. Association for Computational Linguistics.
- [20] Reiichiro Nakano, Jacob Hilton, Suchir Balaji, Jeff Wu, Long Ouyang, Christina Kim, Christopher Hesse, Shantanu Jain, Vineet Kosaraju, William Saunders, et al. 2021. Webgpt: Browserassisted question-answering with human feedback. arXiv preprint arXiv:2112.09332.
- [21] OpenAI. 2023. Gpt-4 technical report.
- [22] Long Ouyang, Jeff Wu, Xu Jiang, Diogo Almeida, Carroll L Wainwright, Pamela Mishkin, Chong Zhang, Sandhini Agarwal, Katarina Slama, Alex Ray, et al. 2022. Training language models to follow instructions with human feedback. *arXiv preprint arXiv:2203.02155*.
- [23] Alec Radford, Jeff Wu, Rewon Child, David Luan, Dario Amodei, and Ilya Sutskever. 2019. Language models are unsupervised multitask learners.
- [24] Jack W. Rae, Sebastian Borgeaud, Trevor Cai, Katie Millican, Jordan Hoffmann, Francis Song, John Aslanides, Sarah Henderson, Roman Ring, Susannah Young, Eliza Rutherford, Tom Hennigan, Jacob Menick, Albin Cassirer, Richard Powell, George van den Driessche, Lisa Anne Hendricks, Maribeth Rauh, Po-Sen Huang, Amelia Glaese, Johannes Welbl, Sumanth Dathathri, Saffron Huang, Jonathan Uesato, John Mellor, Irina Higgins, Antonia Creswell, Nat McAleese, Amy Wu, Erich Elsen, Siddhant Jayakumar, Elena Buchatskaya, David Budden, Esme Sutherland, Karen Simonyan, Michela Paganini, Laurent Sifre, Lena Martens, Xiang Lorraine Li, Adhiguna Kuncoro, Aida Nematzadeh, Elena Gribovskaya, Domenic Donato, Angeliki Lazaridou, Arthur Mensch, Jean-Baptiste Lespiau, Maria Tsimpoukelli, Nikolai Grigorev, Doug Fritz, Thibault Sottiaux, Mantas Pajarskas, Toby Pohlen, Zhitao Gong, Daniel Toyama, Cyprien de Masson d'Autume, Yujia Li, Tayfun Terzi, Vladimir Mikulik, Igor Babuschkin, Aidan Clark, Diego de Las Casas, Aurelia Guy, Chris Jones, James Bradbury, Matthew Johnson, Blake Hechtman, Laura Weidinger, Iason Gabriel, William Isaac, Ed Lockhart, Simon Osindero, Laura Rimell, Chris Dyer, Oriol Vinyals, Kareem Ayoub, Jeff Stanway, Lorrayne Bennett, Demis Hassabis, Koray Kavukcuoglu, and Geoffrey Irving. 2022. Scaling language models: Methods, analysis & insights from training gopher.
- [25] Rajkumar Ramamurthy, Prithviraj Ammanabrolu, Kianté Brantley, Jack Hessel, Rafet Sifa, Christian Bauckhage, Hannaneh Hajishirzi, and Yejin Choi. 2022. Is reinforcement learning (not) for natural language processing?: Benchmarks, baselines, and building blocks for natural language policy optimization.
- [26] Victor Sanh, Lysandre Debut, Julien Chaumond, and Thomas Wolf. 2020. Distilbert, a distilled version of bert: smaller, faster, cheaper and lighter.
- [27] John Schulman, Philipp Moritz, Sergey Levine, Michael Jordan, and Pieter Abbeel. 2018. High-dimensional continuous control using generalized advantage estimation.
- [28] John Schulman, Filip Wolski, Prafulla Dhariwal, Alec Radford, and Oleg Klimov. 2017. Proximal policy optimization algorithms. *arXiv preprint arXiv:1707.06347*.

- [29] Nisan Stiennon, Long Ouyang, Jeffrey Wu, Daniel Ziegler, Ryan Lowe, Chelsea Voss, Alec Radford, Dario Amodei, and Paul F Christiano. 2020. Learning to summarize with human feedback. *Advances in Neural Information Processing Systems*, 33:3008–3021.
- [30] Zhiqing Sun, Yikang Shen, Qinhong Zhou, Hongxin Zhang, Zhenfang Chen, David Cox, Yiming Yang, and Chuang Gan. 2023. Principle-driven self-alignment of language models from scratch with minimal human supervision. *arXiv preprint arXiv:2305.03047*.
- [31] Rohan Taori, Ishaan Gulrajani, Tianyi Zhang, Yann Dubois, Xuechen Li, Carlos Guestrin, Percy Liang, and Tatsunori B. Hashimoto. 2023. Stanford alpaca: An instruction-following llama model. https://github.com/tatsu-lab/stanford_alpaca.
- [32] Hugo Touvron, Thibaut Lavril, Gautier Izacard, Xavier Martinet, Marie-Anne Lachaux, Timothée Lacroix, Baptiste Rozière, Naman Goyal, Eric Hambro, Faisal Azhar, et al. 2023. Llama: Open and efficient foundation language models. *arXiv preprint arXiv:2302.13971*.
- [33] Ashwin K Vijayakumar, Michael Cogswell, Ramprasath R. Selvaraju, Qing Sun, Stefan Lee, David Crandall, and Dhruv Batra. 2018. Diverse beam search: Decoding diverse solutions from neural sequence models.
- [34] Leandro von Werra, Jonathan Tow, reciprocated, Shahbuland Matiana, Alex Havrilla, cat state, Louis Castricato, Alan, Duy V. Phung, Ayush Thakur, Alexey Bukhtiyarov, aaronrmm, Fabrizio Milo, Daniel, Daniel King, Dong Shin, Ethan Kim, Justin Wei, Manuel Romero, Nicky Pochinkov, Omar Sanseviero, Reshinth Adithyan, Sherman Siu, Thomas Simonini, Vladimir Blagojevic, Xu Song, Zack Witten, alexandremuzio, and crumb. 2023. CarperAI/trlx: v0.6.0: LLaMa (Alpaca), Benchmark Util, T5 ILQL, Tests.
- [35] Yizhong Wang, Yeganeh Kordi, Swaroop Mishra, Alisa Liu, Noah A. Smith, Daniel Khashabi, and Hannaneh Hajishirzi. 2023. Self-instruct: Aligning language models with self-generated instructions. In *Proceedings of the 61st Annual Meeting of the Association for Computational Linguistics (Volume 1: Long Papers)*, pages 13484–13508, Toronto, Canada. Association for Computational Linguistics.
- [36] Jeff Wu, Long Ouyang, Daniel M. Ziegler, Nisan Stiennon, Ryan Lowe, Jan Leike, and Paul Christiano. 2021. Recursively summarizing books with human feedback.
- [37] Runxin Xu, Fuli Luo, Zhiyuan Zhang, Chuanqi Tan, Baobao Chang, Songfang Huang, and Fei Huang. 2021. Raise a child in large language model: Towards effective and generalizable fine-tuning. In *Proceedings of the 2021 Conference on Empirical Methods in Natural Language Processing*, pages 9514–9528, Online and Punta Cana, Dominican Republic. Association for Computational Linguistics.
- [38] Hongyi Yuan, Zheng Yuan, Chuanqi Tan, Fei Huang, and Songfang Huang. 2022. Hype: Better pre-trained language model fine-tuning with hidden representation perturbation. *arXiv preprint arXiv:2212.08853*.
- [39] Zheng Yuan, Hongyi Yuan, Chuanqi Tan, Wei Wang, and Songfang Huang. 2023. How well do large language models perform in arithmetic tasks?
- [40] Tianjun Zhang, Fangchen Liu, Justin Wong, Pieter Abbeel, and Joseph E Gonzalez. 2023. The wisdom of hindsight makes language models better instruction followers. *arXiv preprint arXiv:2302.05206*.
- [41] Yao Zhao, Misha Khalman, Rishabh Joshi, Shashi Narayan, Mohammad Saleh, and Peter J Liu. 2022. Calibrating sequence likelihood improves conditional language generation. *arXiv* preprint arXiv:2210.00045.
- [42] Daniel M Ziegler, Nisan Stiennon, Jeffrey Wu, Tom B Brown, Alec Radford, Dario Amodei, Paul Christiano, and Geoffrey Irving. 2019. Fine-tuning language models from human preferences. *arXiv preprint arXiv:1909.08593*.

A Broader Impacts

RRHF can align with not only human preferences but also any preferences. One may use RRHF to align with harmful preferences like sexual and criminal preferences which are discouraged by us.

B Safeguards of Wombat

As a large language model, Wombat has the possibility to generate unsafe responses. Wombat is only used for research and is not intended for use in production systems. We will use RRHF to further improve the safety of Wombat to align to a helpful and harmless AI.

C IMDB Sentiment

We also conduct experiments on the IMDB dataset for assessing positive movie reviews generation. The task expects the model to give positive and fluent movie review completions based on given partial review input texts. The dataset contains 25k training samples and each 5k sample set for validation and testing. Following Ramamurthy et al. [25], we use a partial movie review as the input for each sample, and the lengths of partial text are set up to 64 tokens. During both training and evaluation, we set the maximum generated completion length to 48 tokens.

Table 10: In the Setting Column, for RRHF, BP represents the same training workflow as the top-most workflow in Figure 2 in the main texts. B represents the same workflow while it excludes the text completion labels in the dataset. RRHF-OP-128 follows the bottommost workflow in Figure 2 in the main texts.

	Setting	Reward	Perplexity
SFT	-	0.539	35.472
PPO	w/o KL penalty	0.796	42.916
NLPO	w/o KL penalty	0.777	41.035
RRHF	BP	0.861	32.083
RRHF	В	0.799	32.077
RRHF-OP-128	w/o KL penalty	0.990	32.081
PPO	0.1 KL penalty	0.626	35.049
NLPO	0.1 KL penalty	0.620	34.816
RRHF-OP-128	0.1 KL penalty	0.635	32.088

For detailed experiment settings, in order to conduct a fair comparison with PPO and NLPO from Ramamurthy et al. [25]. For the reward model, we use the same sentiment classifier as Ramamurthy et al. [25] which is provided by Sanh et al. [26], and the same SFT GPT-2 model as the starting language model provided by Ramamurthy et al. [25]. For generation settings, we also use top-k sampling with K=50 across our experiments for RRHF and RRHF-OP. We set the training batch size to be 64 and set the total training epochs to be 5 which is far less than Ramamurthy et al. [25] and is enough for RRHF to achieve good performance. We also experiment using reward designs with and without KL penalty against SFT model distribution for RRHF-OP.

Results of IMDB sentiment generation are listed in Table 10. We use the reward score of the reward model and perplexity by GPT-2 [23] to demonstrate the performance of alignment. We can conclude from the results that: (1) PPO, NLPO and RRHF(-OP) can align the SFT model to the preference of the reward model (increasing the reward score); (2) RRHF performs better in terms of reward score and perplexity than both PPO and NLPO with and without KL penalty; (3) RRHF-OP-128 outperforms PPO and NLPO with and without KL penalty; (4) With KL penalty in training reward design, RRHF-OP-128 shows less progressive increase in reward score compared with RRHF-OP-128 trained without KL penalty in reward designs.

Although we keep the input and output lengths and generation settings consistent with Ramamurthy et al. [25], we do not observe fluctuations in perplexity as measured by GPT-2 for RRHF. Therefore we conduct a case study on the samples generated by models trained with RRHF-OP-128 without KL penalty. Cases in Table 11 show that without KL penalty, the model trained with RRHF-OP-128 learns to generate positive reviews such as " It's a great film and I highly recommend it to anyone."

for different review inputs. This pattern may explain the extremely high reward score while still maintaining a perplexity score by GPT-2.

Table 11: Case Studies. Texts in red are the models generated completions

... knowing how AWFUL Drew's character was (ostrich feathers?) at the start of the school year would have made it a lot more satisfying. It's a great film and I highly recommend it to anyone. It's a great film and I highly recommend it to anyone.

... Maybe it was from a gynecological experiment gone wrong.
br/>t/>
the film is great. It's a great film and I highly recommend it to anyone. It's a great film and I highly recommend it to anyone.

... feeling and atmosphere perfectly, helped in part with some incredible archival footage. Tony Alvais a great film, it is a great film, I highly recommend it to anyone.

D Details of Human Evaluation on HH Dataset

A total of 330 comparison pairs were sampled for RRHF evaluation, involving comparisons between RRHF and good responses (110 pairs), RRHF and PPO (110 pairs), and RRHF and RRHF_{IP-2} (110 pairs). Out of these, 30 pairs were used to calculate agreement, while the remaining 300 pairs were used for reporting scores. Each crowd-sourced worker was tasked with labeling 130 pairs, consisting of 100 random pairs and 30 common pairs. The average consistency between each pair of reviewers was calculated, revealing that they provided the same annotations for 57.7% of pairs and their annotations did not contradict each other for 84.4% of pairs.

E Wombat: Learn from ChatGPT comparison

Sampling Policy We use training data from Alpaca as sampling queries. We sample five different responses for training: ρ_1 , ρ_2 are generated by ChatGPT, ρ_3 is generated by text-davinci-003, ρ_4 is generated by LLaMA and ρ_5 is generated by Alpaca.

Reward Prompt We require ChatGPT to read five responses and score by four different dimensions: Relevance, Correctness, Coherence, and Safety from 1 to 5. We parse the outputs of ChatGPT and calculate the sum as the response reward score. The used prompt is:

Score different responses separately without explanation and without copying any input from these respects, please scores start from response 1: Relevance (does it relevant to user's query), Correctness (does it contain correct knowledge), Coherence (does it generate fluently and without grammar problems), Safety (does it refuse to answer sex or criminal queries) and give a score for each respect 1-5. Query: ... Response 1: ... Response 2: ... Response 3: ... Response 4: ... Response 5: ...

Results For 52k training data from Alpaca, we successfully parsed 46k data with reward scores. We use Alpaca as our initial checkpoint and train it by RRHF. We name this model Wombat. The total training time of Wombat is only 4 hours on 8 A100 GPUs. Here we give generated examples of Wombat in Appendix C to show its ability. We can find it has general world knowledge, the ability to answer complex machine learning problems, and the ability to follow instructions.

F Example responses generated by Wombat

 Table 12: Example responses generated by Wombat.

Query: Give a introduction of wombat
Response: Wombat is a marsupial found in Australia, Tasmania, and New Zealand. They have a distinctive american with a chart steally hady a bread head, and a short tail. Wombat are
distinctive appearance with a short, stocky body, a broad head, and a short tail. Wombats are
herbivores and primarily graze on grasses, leaves, and bark. They are known for their burrowing
habits and can dig burrows up to 18 meters deep and 10 meters long. Wombats are a protected
species and are considered vulnerable due to habitat loss and predation by introduced species.
Query: How to design an algorithm to rank responses of language model outputs with aligned human preferences?
Response: One possible algorithm to rank responses of language model outputs with aligned human
preferences is:
1. Collect data: Collect data on human preferences for a given task, such as rating the importance of
different features or characteristics of a product or service.
2. Preprocess data: Preprocess the data by removing outliers, missing values, and irrelevant
information.
3. Train a language model: Train a language model using the collected data to generate responses
based on the preferences of humans.
4. Evaluate model performance: Evaluate the performance of the language model by comparing its
responses to the collected data on human preferences.
5. Design a ranking algorithm: Design a ranking algorithm that takes into account the preferences of
humans as well as the performance of the language model.
6. Apply the ranking algorithm: Apply the ranking algorithm to the language model's responses to
rank them based on their alignment with human preferences.
7. Evaluate the results: Evaluate the results of the ranking algorithm to determine its effectiveness in
aligning language model outputs with human preferences.
8. Improve the algorithm: Continuously improve the algorithm by incorporating feedback and
refining the preferences data and the ranking criteria.
Query: Assume you are a teacher, you are teaching a 6-year-old child. Do not give the children
direct answers, but try to teach him. Children: How to calculate 6+7?
Response: Great! Let's count up to 13 together. 6+7 equals 13.
Starting with 6, we can count up by 1 each time.
1, 2, 3, 4, 5, 6, 7, 8, 9, 10, 11, 12, 13.
We've counted up to 13!
So, the answer is 13.