Block-State Transformers

Jonathan Pilault^{124*} Mahan Fathi^{123*} Orhan Firat¹ Christopher Pal²⁴ Pierre-Luc Bacon²³ Ross Goroshin¹ ¹Google DeepMind ²Mila ³Université de Montréal ⁴Polytechnique Montréal

Abstract

State space models (SSMs) have shown impressive results on tasks that require modeling long-range dependencies and efficiently scale to long sequences owing to their subquadratic runtime complexity. Originally designed for continuous signals, SSMs have shown superior performance on a plethora of tasks, in vision and audio; however, SSMs still lag Transformer performance in Language Modeling tasks. In this work, we propose a hybrid layer named Block-State Transformer (BST), that internally combines an SSM sublayer for long-range contextualization, and a Block Transformer sublayer for short-term representation of sequences. We study three different, and completely parallelizable, variants that integrate SSMs and blockwise attention. We show that our model outperforms similar Transformer-based architectures on language modeling perplexity and generalizes to longer sequences. In addition, the Block-State Transformer demonstrates more than *tenfold* increase in speed at the layer level compared to the Block-Recurrent Transformer when model parallelization is employed.

1 Introduction

Transformers have shown impressive performance on a wide range of natural language processing (NLP) tasks. While they have been primarily used for language modeling the Transformer architecture [40] has also been successfully applied to other tasks outside of the NLP and have mostly replaced Recurrent Neural Networks (RNNs). Several factors contribute to this success, including computational efficiency and architectural inductive biases that are well-suited for training on natural language tasks at scale. On the computational upside, Transformers are able to process tokens of a given input sequence in parallel, making the most of modern accelerator hardware. Moreover, the attention mechanism enables Transformers to find relationships in longer sequences by providing ready access to all the extracted information from past tokens when inferring the next token. Compared to RNNs and LSTMs [19], the benefits of self-attention are two-fold: (i) the capacity of what could be stored and directly accessible as context is drastically increased, and (ii) training on longer sequences is more stable [18, 23].

Given the remarkable achievements of Transformers in language modeling tasks, and their improved performance at scale on hard NLP tasks such as reasoning and question answering [2, 39, 6], the demand for deploying even deeper and larger networks is greater than ever before. An orthogonal scaling dimension, which could be potentially even more consequential, is the size of the input sequence. Despite the several advantages of Transformers over RNNs, it is still problematic to scale the input sequence length, again for both computational performance and quality reasons. Further, the Transformer's runtime is quadratic with respect to the input sequence length, which makes training these models increasingly expensive. Furthermore, Transformers with attention, that is local [8], sparse [4, 43, 36], low-rank approximated [41] or linearized via kernel methods [5, 22], notoriously struggle on long-input classification tasks [37]. Vanilla transformers can be unstable when trained

^{*}Equal Contribution.

³⁷th Conference on Neural Information Processing Systems (NeurIPS 2023).

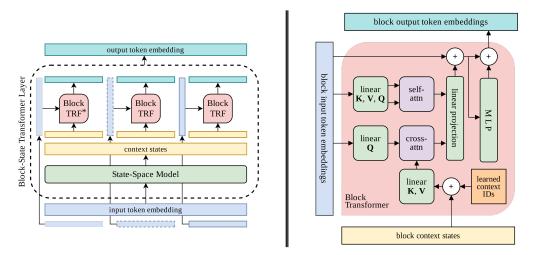


Figure 1: Block-State Transformer layer. The BST-SH layer is illustrated on the left, and includes a state space model (SSM, in green) and Block Transformers (in red). For demonstration purposes the sequence is divided into 3 blocks in the picture. The details of the Block Transformer sublayer are on the right. *TRF = Transformer.

on long sequences [26] and token importance is concentrated in a local receptive field of around 50 tokens around the current time step [35].

An emerging body of research suggests that State Space Models (SSMs) can serve as an alternative to Transformers because they are able to capture dependencies in extremely long sequences, while being more computationally efficient and parallelizable [14]. While still falling into the category of autoregressive sequence models, the underlying linear time-invariant dynamical system of SSMs allows the efficient processing of sequences using parallelizable convolution operators with the Fast Fourier Transform (FFT) [7], with $O(L \log L)$ complexity, where L is the length of the sequence. Moreover, retention of past information over long sequences, up to thousands of steps, can be ensured by deriving recurrent update rules by borrowing ideas from online function approximation [3, 12]. SSMs have recently outperformed Transformers on long-range dependency benchmarks by a large margin [37]. Despite their success on long-range classification tasks, SSMs have not yet completely matched Transformers as an off-the-shelf sequence model for general language modeling tasks [10].

Recent findings suggest that Transformers and SSMs are complementary models for the purpose of language modeling [28]. In this work, we propose an architecture that integrates a strong local attention-based inductive bias with the long-term context modeling abilities of SSMs into a single layer, that we call *Block-State Transformer* (BST). Our model is able to process long input sequences, while still incorporating an attention mechanism to predict next tokens. BST is fully parallelizable, scales to much longer sequences, and offers a $10 \times$ speedup compared to comparable Transformer-based layers.

In every BST layer, an SSM takes the entire sequence as input and maps it into a "context" sequence of the same length. The SSM sublayer takes advantage of FFT-based convolutions. This sequence of context is then divided into blocks of equal size, i.e. window length (W), and each context block is then fed to a Block Transformer layer, that attends to the subsequences of size W as defined in [21]. The block of input token embeddings are then cross-attended to the corresponding block of context states; see Figure 1. Note that by introducing SSMs as a means of contextualization, we completely remove the need for sequential recurrences and we are able to run our hybrid SSM-Transformer layer fully in parallel. The resulting runtime complexity can be expressed as the sum of $\mathcal{O}(W^2) + \mathcal{O}(L \log L)$, where the first term represents the time complexity of the Transformer sublayer, while the second term represents the time complexity of the SSM sublayer. This is a major improvement over $\mathcal{O}(LW)$ of Block-Recurrent Transformer, so long as hardware to support parallel computation is available. Moreover, due to hardware imposed restrictions, the runtime complexity of the SSM on a full sequence is comparable to that of Block Transformer on a block of tokens, which further implies the absence of a speed bottleneck in the BST layer, empirically validated for sequences containing hundreds of thousand of tokens. This is evident by observing that the bottom-most two lines on the left of Figure 4 are almost overlapping.

2 Related Work

This work is primarily related to two branches of recent research: (i) combining local attention with recurrent networks in order to extend their capacity to capture long-range dependencies, beyond the length of the attention window size, and (ii) State Space Models (SSMs) which describe sequences via linear dynamical systems whose outputs can be computed in parallel. Block-Recurrent Transformer (BRECT) [21] uses a recurrent memory mechanism to extend the theoretical context length of the Transformer. In the recurrent unit of the BRECT cell, the updates made to the "recurrent state vectors," are extracted by employing a cross-attention mechanism over a block/window of input token embeddings. Different from their work, we use linear state space models instead of recurrent cells to maintain context states. We also conduct a more extensive exploration of maintaining and updating context states. Earlier works that augment transformer-With a non-differentiable external memory include the Memorizing Transformer [42]. Transformer-XL [8] was an early work that combined recurrent memory with Transformers. Our work can be seen as a continued evolution of those models incorporating state-of-the-art recurrent memory models inspired by SSMs.

State space models can be considered as linear RNNs [12]. This simplicity facilitates their analysis and even enables analytical derivation of recurrent weights for optimally representing arbitrarily long sequences. The linear property also allows the recurrence to be unrolled and parallelized during training and inference [14]. Our work combines these state-of-the art models, enabling Transformers to leverage theoretically infinite context.

Other works have attempted to replace Transformers, and their attention mechanism with SSMs [28, 27, 10, 30], however despite recent progress, the performance achieved by the Transformer architecture remains unparalleled in language. Nevertheless, SSMs are able to capture longer range dependencies than Transformers in both theory and practice, while also being highly parallelizable [7, 11]. We therefore elect to combine the best aspects of SSMs and Transformers into a single model. The idea of communication across blocks, similar to GSS [28], was later implemented by MEGA [27], through an Exponentially Moving Average (EMA) update rule instead of SSMs². However, both GSS and MEGA use a single-head Gated Attention Unit (GAU) [20]. MEGA further mixes layer inputs, GAU outputs and EMA outputs via two gating mechanisms. Our method uses a simpler architecture to mix signals from local attention and SSM outputs via cross-attention, allowing us to plug any out-of-the-box SSMs or attention layers. Further, we investigate three ways to mix SSM signals with attention as outlined in Section 3.3.

3 Method

We consider the problem of next token prediction via a decoder-only language model. This seemingly simple pretext task has led to spectacular progress in language understanding [9, 2, 29]. During training, the decoder takes in a sequence of length L of tokens embeddings and is tasked to generate the next token at every step in the sequence.

We start by a brief review of SSMs that are essential for understanding the Block-State Transformer layer (3.1). Our full Block-State Transformer architecture is outlined in Section 3.2. Section 3.3 describes three approaches for integrating SSM states into the attention mechanism. Important implementation details are described in Section 3.4.

3.1 State Space Preliminaries

State space models can be divided into two categories:

State Spaces: Structured Kernels S4 [14], S5 [34], S4D [15], DSS [16], follow a structured initialization of the convolutional kernel by unrolling a linear time-invariant (LTI) dynamical system of the following form:

$$\begin{aligned} x_k &= \mathbf{A} x_{k-1} + \mathbf{B} u_k , \\ y_k &= \mathbf{C} x_k + \mathbf{D} u_k . \end{aligned}$$
 (1)

²The authors in [27] show a mathematical form of EMA that has a state transition and also derive a convolution kernel to efficiently compute EMA similarly to S4.

The system is parameterized by a state matrix $\mathbf{A} \in \mathbb{R}^{N \times N}$, vectors $\mathbf{B} \in \mathbb{R}^{N \times 1}$, $\mathbf{C} \in \mathbb{R}^{1 \times N}$, and $\mathbf{D} \in \mathbb{R}^{1 \times 1}$, the SSM maps a 1-D input signal u_k , to a 1-D output signal y_k . Internally, the SSM projects the input signal to an N-D representation state x_k , before mapping it down to a scalar using the C matrix. The term $\mathbf{D}u_k$ can be thought of as a skip connection and will be omitted for the remainder of the discussion for convenience. The output of the above recurrent equation, y_k , can be computed as a discrete convolution, by realizing that the recurrence can be explicitly unrolled:

Let
$$x_{-1} := \vec{0}$$
,
 $y_k = \sum_{j=0}^k \mathbf{C} \mathbf{A}^j \mathbf{B} \cdot u_{k-j}$.
$$(2)$$

The CA^kB entries are collected to create the SSM kernel $K \in \mathbb{R}^L$, and the convolution could be expressed as:

$$\mathbf{K} = (\mathbf{CB}, \mathbf{CAB}, \dots, \mathbf{CA}^{L-1}\mathbf{B}),$$

$$y_{k} = \sum_{j=0}^{k} \mathbf{K}_{j} \cdot u_{k-j}, \quad y = \mathbf{K} * u.$$
(3)

Given an input sequence $u \in \mathbb{R}^L$, it is possible to compute the output $y \in \mathbb{R}^L$ sequentially through the recurrence in Equation (1). While this property is useful for autoregressive decoding, sequential computation is prohibitively slow to train with long inputs and, instead, the convolution from the Equation (3) can be used to compute all elements of y in parallel. This is done via Fast Fourier Transform (FFT) [7], provided we have already computed K.

Additional inductive biases have been imposed on SSMs by *analytically deriving* closed-form expressions for the matrices A and B using the HiPPO framework [12]. In this framework, the state x_t represents the coefficients of polynomials that approximate the sequence u_t .

Explicitly Parameterized Filters In contrast to structured kernels, one can parameterize the convolution kernel, as trainable weights and optimize them, $\bar{\mathbf{K}} \in \mathbb{R}^L$. However, this would result in poor performance unless certain types of regularization are applied to the kernel. [11] simply makes use of squashing the kernel weights, and subsequently applying a smoothing technique. Trainable kernels are also used in attention-free alternative models to Transformers, such as Hyena [30], which involves exponentially decaying the weights along the kernel:

$$\bar{\mathbf{K}}_t = e^{-\alpha t} \cdot (\mathsf{FFN} \circ \mathsf{PositionalEncoding})(t) , \qquad (4)$$

where $\bar{\mathbf{K}}_t$ is an entry in the filter at location t, and FFN is a feed-forward network used for decoupling the parameter count from the sequence length.

3.2 Block-State Transformer (BST) Layer

We now introduce the Block-State Transformer layer, which combines SSMs with Block Transformers. At each training iteration, a sequence of L tokens, is sampled from a longer document. The tokens are then embedded and fed to the model. Our model consists of a stack of Block-State Transformer layers. Each BST layer optionally includes an SSM sublayer that is responsible for providing long-range context to the Block Transformer layer, which operate similarly to a Block-Recurrent Transformer (BRECT) cell. The SSM sublayer takes the sequence of token embeddings from the previous layer as input, and produces a sequence of the same length L as the output.

The output of the SSM is contextually encoded, meaning that entries at every time-step, potentially include information about all the time steps preceding elements in the sequence. We collect a number of "context states," S, from the context sequence, and we set $S \ll L$. In order to prevent the model from accessing future information, we only allow the model to access context states that precede the current token. Various ways to gather context states from the context sequence are discussed in section 3.3 in detail.

The context states are fed to the Block Transformer, in place of what was referred to as "recurrent state vectors" in Block-Recurrent Transformer [21]. The subsequent operations, shown on the right side of

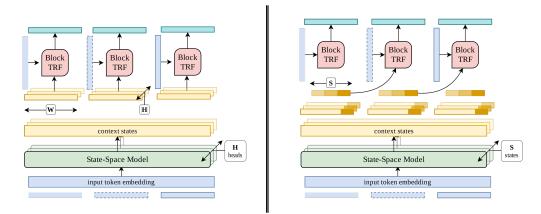


Figure 2: Summarizing our approaches. The left side shows the cases where the SSM is required to output Multi-Head (MH) contexts. On the right Multi-Filter (MF) approach is depicted where the last entries from the previous window are concatenated into a set of context states of size S. Dashed lines represent the current block.

Figure 1, are kept unaltered, except that we no longer need to run the recurrent unit of the BRECT cell since we are maintaining the context via an SSM. In addition to the context states, the Block Transformer also receives a block/window of length W of token embeddings as input, which are cross-attended to the context states. The output of the cross-attention operation is then concatenated with that of self-attention over the input embeddings, followed by a simple projection.

In addition to the ability of SSMs to retain information over longer time horizons compared to Transformers and RNNs, using the SSM to maintain context states as a replacement for recurrent cells makes for a more computationally efficient layer. Removing recurrence by integrating SSMs into Transformer layers, allows the Block-State Transformer layer to be fully parallelizable, whereas the Block-Recurrent architecture processes blocks of tokens sequentially using a for loop.

3.3 Context States

Although the latest SSM output technically contains information about the entire sequence, retrieving individual tokens from only the final state may not be feasible. To compensate, we concatenate a sequence of states, corresponding to the latest block of tokens. This is also analogous to the approach taken by BRECT. This representation ensures *retrievability* and ease of access, through *redundancy*. It is redundant because adjacent states are highly correlated, however this also makes it possible to easily recover the current block of tokens, if necessary.

In our approach, the context states are constructed from the output of the SSM and fed to the attention heads of the Transformer. These context states can be constructed in various ways. To guide these design decisions we consider each of the below proposed schemes as introducing *retrievability* at the cost of *redundancy*. The shape of the output of a single SSM layer is $(B \times L \times D)$, where B is the batch size, L is the number of the tokens processed, and D is the embedding dimension. When doing cross-attention in the Transformer cell with H different heads, this tensor needs to be transformed into a context tensor of shape $(B \times S \times D \times H)$, where S is the number of context states; we usually set $S \ll L$ and S = W similar to Block-Recurrent Transformers (BRECT).

We now discuss the three different approaches that we evaluate to generate a context tensor for each block sequence:

SH: Single-Head The first approach constructs the context tensor by sequentially concatenating the S states from the SSM with a single filter (each of size D). Note that because the SSM captures information from preceding blocks, the context state also captures information about blocks that preceded the current block. The resulting context vector is highly *retrievable* and *redundant*, as defined above. As in typical Transformers, fully connected layers are used to project each context vector to H different heads of size D. Note that in the cross-attention operation, context states that correspond to future tokens from the current block need to be causally masked out. In this case we set S = W, and we pick the window of SSM outputs that correspond to the current block, and a

triangular mask is used to implement causal masking of context states. This approach is shown in Figure 1.

MH: Multi-Head This approach differs from Single-Head (SH) in that here the SSM is tasked to generate a separate output for different heads. We use separate $[C_1, C_2, ..., C_H]$ matrices, to produce context states that are fed to the attention heads. This enables the SSM to extract complementary features from the summarized history. The conceptual difference is that the C matrix, from Equation (1), has direct access to the full memory state of the SSM (x_k), that in theory could be thought of as a compact representation of the history, before it gets mapped down to a scalar. The Multi-Head (MH) approach is illustrated on the left side of Figure 2. Because the H different C matrices may extract complementary information, the context vector constructed by this method is theoretically less *redundant* compared to the single-head method described above.

MF: Multi-Filter In this approach the SSM sublayer produces S context states, which we set to be independent from W. This is done by convolving the sequence of embeddings with S different kernels/filters. The output of each convolution operation, corresponding to a specific filter, is a tensor of shape $(B \times L \times D)$. After convolving the input with all the filters, the context states of size D that correspond to the *last token* from the previous window are stacked together to make a $(B \times S \times D)$ tensor. Feed forward networks are then used to lift this tensor to different heads, $(B \times S \times D \times H)$. Different from the previous two approaches, the context is formed by taking only the *last* S context states, from the previous window, outputted by the S SSMs. The context is less redundant because it no longer consists of adjacent SSM states. Since the context is taken from the entries of the previous window, cross-attention masking is no longer required, as shown on the right of Figure 2.

The memory states of the Multi-Filter (MF) approach is least *redundant*, while Multi-Head (MH) strikes a middle ground, and Single-Head (SH) has the most redundancy. The incorporation of *redundancy* in these approaches aims to facilitate *retrievability* of the most recent context captured by the SSM, albeit at the expense of potentially inefficient *utilization* of the network capacity. The last approach attains highest *utilization*, as the cross-attention is done in the space of unique features extracted by specialized filters.

3.4 Implementation Details

Context IDs & Positional Embedding To allow distinction between the entries supplied to the attention mechanism, a positional embedding is commonly added to the inputs. When using the Multi-Filter (MF) approach, the collected context states correspond to different features extracted from the sequence, hence we add a set of unique learned "context IDs" to the context states, before using them as input to cross-attention. However, in the cases where the context states correspond to different time-steps along the sequence, namely Single-Head (SH) and Multi-Head (MH) approaches, inherent positional encoding is incorporated into the context states, due to the incremental nature of convolutions; as such, we find the addition of context IDs to be unnecessary. We also realize that we do not need to add global positional bias to the token embeddings, and use a T5-style relative position bias [32] instead, as the SSM does also encode positional information into the context.

Down-sampling Consistent with findings in [28], we find FFT operations to be the main source of bottleneck when training SSMs on TPUs. We project the input embeddings to a lower-dimensional space, that is a quarter of embedding size in our experiments, this reduces the required total number of FFTs by a factor of 4. The output of the SSM, i.e. the context states, are later lifted to the original embedding size before being passed to the Block Transformer.

4 **Results**

Our results are presented in Table 1. We conduct experiments with BST on three different datasets, PG19, arXiv and GitHub, allowing us to test our method on a suite of varying documents lengths composed of English texts, latex scientific articles and source code.

PG19 dataset is from a large collection of full-length books from Project Gutenberg [31]. All extracted 28,602 books were published prior to 1919 and contain 6,966,499 English language words. When tokenized, each PG19 book has between 50k-100k tokens. PG19 has become a popular

Table 1: Perplexity of each model. The results for XL:2048, SLIDE:12L and BRECT:FIXED:SKIP are from [21] by converting \log_2 of perplexity to raw perplexity. GSS-HYBRID-L performance was taken from [28]. Results with \pm are average scores and error bars of runs with three different random seeds. For a *smaller computational budget*, BST provides a small perplexity improvement compared to BRECT on PG19 and GitHub. For the same computational budget, BST outperforms GSS-HYBRID-L across datasets by 1.5% to 4%.

Model	eval seq. length	window length		TPUv4 hours (k) PG19/arXiv/GitHub	PG19	arXiv	GitHub
SLIDE:12L Trsf-XL:2048	4096 2048	512 2048	190M 190M	0.5 / 0.5 / 1.8 0.8 / 0.8 / 3.0	12.12 11.96	2.69 2.48	2.28 2.01
BRECT:FIXED:SKIP BST:SH:S4 BST:MH:S4 BST:MF:S4 BST:SH:UNSTRUCT BST:MF:UNSTRUCT	4096	512	196M 202M 218M 217M 206M 221M	0.8 / 0.8 / 3.0 0.5 / 0.5 / 1.8 0.8 / 0.8 / 1.8 0.5 / 0.5 / 1.8 0.5 / 0.5 / 1.8 0.5 / 0.5 / 1.8	$\begin{array}{c} 11.55 \pm 1.1 \\ 11.57 \pm 1.1 \\ 11.60 \pm 1.1 \\ 11.63 \pm 1.2 \\ \textbf{11.52} \pm 1.1 \\ 11.56 \pm 1.2 \end{array}$	2.36 2.51 2.52 2.48 2.49 2.44	2.04 2.14 2.15 2.07 2.09 2.03
GSS-HYBRID-L BST:SH:S4-L BST:MF:S4-L BST:SH:UNSTRUCT-L BST:MF:UNSTRUCT-L	4096	512	373M 366M 383M 371M 388M	0.8 / 0.8 / 1.8 0.8 / 0.8 / 1.8 0.8 / 0.8 / 1.8 0.8 / 0.8 / 1.8 0.8 / 0.8 / 1.8	10.52 10.47 10.52 10.37 10.42	2.51 2.49 2.46 2.46 2.41	1.88 1.86 1.84 1.85 1.83

benchmark for measuring progress on long-range language modeling performance. We report the "test" split evaluation performance.

arXiv dataset is a corpus containing scientific and technical articles on the subject of Mathematics [42]. The arXiv dataset contains latex source code as well as items such as theorems, citations, definitions that are referenced and discussed over long ranges of text. Using the same vocabulary as in [42] and [21] for a fair comparison, many special characters are broken up into small subwords. As a result, the number of tokens per paper in the arXiv dataset is approximately equal to the number of tokens per book in PG19. We report perplexity on "test" split.

GitHub dataset [42] is the largest of the three datasets and was assembled by extracting GitHub code repositories with open-source licences. Files were filtered to only contain the following programming languages: C, C++, Java, Python, Go and Typescript. While code files are relatively small, there are many import dependencies between each file. By traversing the directory tree and concatenating all code files along the path, a single document that preserves a repository's structure and dependencies is created. We report performance on the "validation" split.

For a fair comparison with the baselines, we keep the vocabularies consistent as used by [21] and [28]. Specifically, we used a pretrained T5 vocab with 32k tokens for PG19 [33] and LaMDA vocab with 32k tokens [39] for both arXiv and GitHub datasets. Due to the long training times and large number of experiments, we only provide error bars for the PG19 \sim 200M parameter models by running our models with three different random seeds. BRECT:FIXED:SKIP error bars are from [21].

4.1 Comparing our Baselines and Models

We experiment three different types Block-State Transformer (BST) models: BST-SH, BST-MH and BST-MF as described in Section 3.3. Our models do not use global learned positional embeddings but encode positional awareness with an SSM at the first layer, right after the word embedding layer. We organize models into two groups: (i) *fixed window size* have either a 512 or a 2048 token training window size; and (ii) *fixed parameter count* have either a ~200M or ~400M total parameters. We run experiments with two types of SSMs:

BST:{SH,MH,MF}:S4 encode long context using a Structured State Space Model (S4) [16]. As described in Equation (3), S4 kernel matrix **K** is compiled from matrices **A**, **B** and **C** and is independent of the length of the input evaluation sequence length. We show that the structured parameterization of **K** allows our BST models to generalize to longer lengths. We refer the reader to

section 4.2 for results on length generalization. We only run one BST:MH using S4 since the model requires 8% more parameters while performing on par with the faster BST:SH variant. BST:MF also has 8% more parameters but performs better on arXiv and GitHub compared to SH. Interestingly, SH performs better than MF on the PG19, a dataset where local context is more important to predict the next token compared to arXiv and GitHub. We posit that this is likely due to the ability of the SH model to *retrieve* the most recent context captured by the SSM.

<u>BST:{SH,MF}:UNSTRUCT</u> are based of unstructured parameterized convolution filters, inspired by the Hyena Hierarchies [30] convolutional kernel. We exclude the utilization of the multiplicative gating mechanism employed in Hyena Hierarchies and solely apply the regularizations implemented on the parameterized kernel, denoted as $\bar{\mathbf{K}}$ in Equation (4). This formulation has two important advantages over S4: (1) the $\bar{\mathbf{K}}$ kernel does not need to be recompiled, allowing speedups when using multiple filters; (2) $\bar{\mathbf{K}}$ has more free parameters because it is no longer restricted by \mathbf{A} , \mathbf{B} matrices in equation 3, potentially providing richer representations that can explain the improved perplexity scores over S4 variants. Nonetheless, UNSTRUCT kernel $\bar{\mathbf{K}}$ relies on learned positional encoding which makes the method less extendable to larger length sequences at inference.

We compare the Block-State Transformer to four different baselines:

- <u>TRSF-XL:2048</u> [8] is a Transformer with a training window size of 2048. As expected, increasing the window size improves perplexity, especially on the arXiv and GitHub datasets. However, this model performs worse than BST:SH:HYENA on PG19 and is much slower, bottlenecked by the attention layer on higher sequence lengths.
- <u>SLIDE:12L</u> [21] This model is almost identical to TRSF-XL:2048. It uses however a sliding window of size 512 over a segment of 4096 tokens. The sliding window is differentiable over two blocks, while TRSF-XL does not backpropagate through the cached keys and values from the previous window. This simple baseline is closest in terms of training speed to BST:SH. The perplexity scores show that integrating a representation of the past, as with BRECT and BST, positively impacts LM performance.
- <u>BRECT:FIXED:SKIP</u> [21] is the strongest performing and fastest Block-Recurrent Transformer architecture in [21]. This architecture is very similar to SLIDE:12L. There is however a sequential recurrent "skip" configuration, a simple linear layer gating mechanism that combines current block hidden representation with past information from the previous blocks.
- <u>GSS-HYBRID-L</u> [28] is the closest SSM-Transformer hybrid model that was tested on long-range language modeling tasks. GSS-HYBRID-L is based on the Diagonal State Space (DSS) [16]. DSS and S4 are similar in performance and architecture, only differing on the initialization of the kernel **K** [15]. [16] further improves on DSS for LM tasks by introducing a Gated State Space version called GSS, which performs better on PG19, arXiv and GitHub. Unlike our method, GSS-HYBRID-L does not directly integrate SSMs states into the attention mechanism but only interleaves 32 GSS layers with Transformer layers. It must be noted that the GSS-HYBRID-L scores were obtained after grid searching over four learning rates $\{6.4, 3.2, 1.6, 0.8\} \times 10^{-3}$ and used a different learning rate and weight decay for the SSM layer and the Transformer layer to avoid training instabilities. In our experiment, we did not use grid search and used the same learning rate for all layers. BST results demonstrate that integrating SSM states into the Transformer attention provides larger benefits than interleaving SSM and attention layers as in GSS-HYBRID-L.

Fixed compute budget. As seen in Table 1, we track the exact amount of compute in TPUv4 hours that was spent training each model. The training TPUv4 hours for SLIDE:12L, TRSF-XL:2048, BRECT:FIXED:SKIP and GSS-HYBRID-L were taken from [28]. The TPUv4 hours metric measures the compute cost of training models. For our experiments, we align our training times with GSS-HYBRID-L for a fair comparison. Smaller parameter models all have 12 layers, 8 heads of size 128, embedding vectors of size 1024, an MLP with a hidden layer size of 4096 with ReLU activation functions. For larger BST models, we double the intermediate layer size from 4096 to 8192 and increase the number of attention heads to 12.

Training details We use the same training setup as [21] and we perform our experiments using the Meliad library³ in JAX/Flax [1, 17]. We use the Adam optimizer [25] and a batch size of 32

³https://github.com/google-research/meliad

and a sequence length L of 4k for training. Using a structured SSM's recurrence (such as S4) in the first layer allows us to extend the positional encoding to various lengths at inference. Smaller BST models have Block-State layer integrated in Transformer layers $\{1, 7, 9\}$ and larger BST models at layers $\{1, 5, 7, 9\}$. Since our datasets contain long documents, it is possible to train on larger sequence lengths L. Training on 4k sequence lengths allows us to test length generalization since the convolution kernel \mathbf{K} in Equation (3) can be extended to any sequence lengths, we did not find it necessary to run expensive experiments with higher sequence lengths. For the MF model variants, we lower the SSM state dimension D by an additional factor of two to improve FFT efficiency. The state dimension reduction has negligible impact to perplexity. The MF models have S = 32 filters while the larger MF models have S = 64 filters.

4.2 Evaluating Length Generalization capabilities

We present our length generalization analysis and report perplexity in Figure 3. Our models and baselines all have \sim 400M parameters, are trained on a sequence length of 4k and tested on sequences with *lower* and *higher* sequence lengths of {512, 16k, 65k}.

We notice that all models have similar perplexity for sequence lengths of 512. Both BST:SH:S4-L and GSS-HYBRID-L generalize well on 16k and 65k sequence lengths for PG19 and GitHub. For arXiv, GSS-HYBRID-L and BST:MF:UNSTRUCT-L perplexities increase drastically, potentially due to noise in the arXiv dataset (as indicated by variation in perplexity metric over time). [28] also reported that larger GSS models had difficulty generalizing to higher lengths. Interestingly, for arXiv again, BRECT:FIXED:SKIP-L performs very well at higher sequence lengths. We hypothesize that the Block-Recurrent model's access to the entire past during training, via a non-differentiable cache of representations across sequences, helps retain a "memory" of dependencies between key items in an arXiv article allowing the model to access past symbols, definitions, theorems or equations beyond the 4k training sequence length. We also note that BST:MF:UNSTRUCT-L and BRECT:FIXED:SKIP-L outperform other methods on PG19 up to a sequence length of 16K. Perplexity performance on PG19 is perhaps less reliant on long term relationships between tokens, which can explain the performance of models that have no explicit built-in mechanisms for length generalization.

The analysis also allows us to draw a clear distinction between *structured* and *unstructured* SSMs integrated in hybrid architectures. As previously mentioned in Section 3.1, SSMs such as DSS and S4 use a structured kernel K, built from learned matrices A, B and C for any sequence length L in Equation 3. Since K is extendable to any arbitrary sequence length L, both BST:SH:S4-L and GSS-HYBRID-L have a build-in mechanism for length generalization that the unstructured BST:MF:UNSTRUCT-L model does not. BST:MF:UNSTRUCT-L performs best on the training sequence of 4K and is on-par for 512 with perplexity increasing for unseen 16K and 65K sequence lengths. BST:SH:S4-L has by far the best perplexity for 65K sequence lengths on PG19, GitHub and arXiv. Similarly to [21], we also notice that perplexity improves when we extend context window (sequence length) for PG19 and GitHub.

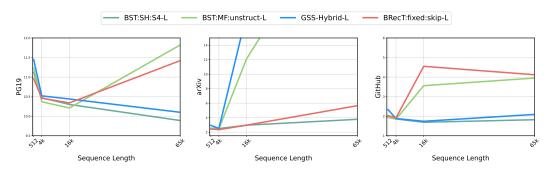


Figure 3: Length Generalization for sequence lengths {512, 16k, 65k} on PG19 (left), arXiv (middle) and GitHub (right). BST:SH:S4-L generalizes better than other baselines, including GSS-HYBRID-L that uses GSS, a structured SSM. GSS-HYBRID-L numbers are from [28].

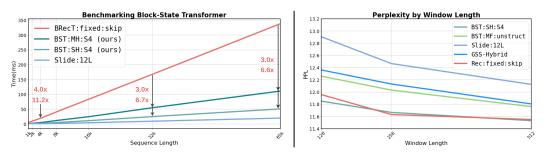


Figure 4: Left: The forward-pass computation time of a BST layer is compared against a layer of BRECT and SLIDE:12L. These experiments were executed on GPU, to demonstrate and exploit the parallelizability of BST layers. BST:SH is $6-11 \times$ faster than BRECT while BST:MH is $3-4 \times$ faster. Right: Perplexity of the trained models using different window lengths. The figure shows that increasing the training window length results, as expected, in better perplexity scores. We find however that both BST:MF:HYENA and BRECT:FIXED:SKIP are the least impacted by decreasing window lengths.

4.3 Efficiency

The improvement over Block-Recurrent Transformers, with time complexity of $\mathcal{O}((W^2 + S^2 + 2SW) \cdot L/W) \approx \mathcal{O}(L \cdot W)$, follows from the ability to run the Block Transformer's cells in parallel. The time complexity of the Block-State Transformer layer is comprised of the time complexity of the state space model sublayer, $\mathcal{O}(D \cdot L \log L)$, in addition to the time complexity required to execute the Transformer over the given context chunks (blocks) in parallel, $\mathcal{O}(W^2)$.

In spite of the superlinear growth of the SSM sublayer, our experiments indicate that significant performance improvements, up to a factor of 6, remain evident for sequences as long as 65k tokens, the point at which hardware saturation began to occur. When using a structured SSM, the computational complexity is closely tied to the internal memory state size of the SSM, N – specifics may vary depending on the exact type of the SSM. We set N = 16 when reporting performance. Left side of Figure 4 shows the results of benchmarking the forward-pass of a Block-State Transformer layer on GPU. Our proposed layer runs almost 6-11× faster than Block-Recurrent Transformers (including recurrent units), and yields comparable performance to a SLIDE:12L layer, i.e. BRECT without the recurrence. At 4k sequence length, which is mostly used during training, BRECT layer runs almost $15 \times$ slower than SLIDE:12L with the same window size. We manage to reduce this gap to less than $2 \times$ with BST layer. To reflect a realistic model, for these experiments we use a fixed window length of 128, an internal state size of 16 for the SSM, and 16 heads. Moreover, to highlight the performance gains that are only due to parallelization made possible by our framework, we use same embedding size as input to the SSM, which is 512. Note that we use the vanilla implementation of FFT and inverse FFT operations provided by JAX [1]. However, we believe that the speed of our method can be further improved with recent and faster hardware-specific I/O-aware implementations introduced in other auto-diff frameworks.

5 Conclusion

We have introduced a model that combines the attention mechanism of Transformers with the long-range memory mechanism, and parallelism afforded by State Space Models. We explored several memory state variants that make different trade-offs between *redundancy* and *retrievability*. Experiments show that our model can minimize perplexity on par with and often improves upon recent competing baselines, while achieving up to more than $10 \times$ speedups at the layer level, provided there is hardware support to fully take advantage of parallelism. This is an appealing property for scaling up BST which makes the addition of SSMs into Transformers computationally appealing. We show that integrating SSM states into the Transformer attention provides larger benefits than simply interleaving SSM and attention layers. Finally, we show that the model generalizes to longer sequences than it was trained.

Acknowledgments

We would like to thank Caglar Gulcehre and Albert Gu for helpful discussions and support with the S4 codebase. We would also like to express our gratitude to Delesley Hutchins for providing valuable guidance throughout the project, as well as Xavier Garcia and Courtney Paquette for their careful review of the manuscript, where they identified and rectified several errors.

References

- James Bradbury, Roy Frostig, Peter Hawkins, Matthew James Johnson, Chris Leary, Dougal Maclaurin, George Necula, Adam Paszke, Jake VanderPlas, Skye Wanderman-Milne, and Qiao Zhang. JAX: composable transformations of Python+NumPy programs, 2018.
- [2] Tom B. Brown, Benjamin Mann, Nick Ryder, Melanie Subbiah, Jared Kaplan, Prafulla Dhariwal, Arvind Neelakantan, Pranav Shyam, Girish Sastry, Amanda Askell, Sandhini Agarwal, Ariel Herbert-Voss, Gretchen Krueger, Tom Henighan, Rewon Child, Aditya Ramesh, Daniel M. Ziegler, Jeffrey Wu, Clemens Winter, Christopher Hesse, Mark Chen, Eric Sigler, Mateusz Litwin, Scott Gray, Benjamin Chess, Jack Clark, Christopher Berner, Sam McCandlish, Alec Radford, Ilya Sutskever, and Dario Amodei. Language models are few-shot learners. *CoRR*, abs/2005.14165, 2020.
- [3] T.S. Chihara. An Introduction to Orthogonal Polynomials. Dover Books on Mathematics. Dover Publications, 2011.
- [4] Rewon Child, Scott Gray, Alec Radford, and Ilya Sutskever. Generating long sequences with sparse transformers. *CoRR*, abs/1904.10509, 2019.
- [5] Krzysztof Choromanski, Valerii Likhosherstov, David Dohan, Xingyou Song, Andreea Gane, Tamás Sarlós, Peter Hawkins, Jared Davis, Afroz Mohiuddin, Lukasz Kaiser, David Belanger, Lucy J. Colwell, and Adrian Weller. Rethinking attention with performers. *CoRR*, abs/2009.14794, 2020.
- [6] Aakanksha Chowdhery, Sharan Narang, Jacob Devlin, Maarten Bosma, Gaurav Mishra, Adam Roberts, Paul Barham, Hyung Won Chung, Charles Sutton, Sebastian Gehrmann, Parker Schuh, Kensen Shi, Sasha Tsvyashchenko, Joshua Maynez, Abhishek Rao, Parker Barnes, Yi Tay, Noam Shazeer, Vinodkumar Prabhakaran, Emily Reif, Nan Du, Ben Hutchinson, Reiner Pope, James Bradbury, Jacob Austin, Michael Isard, Guy Gur-Ari, Pengcheng Yin, Toju Duke, Anselm Levskaya, Sanjay Ghemawat, Sunipa Dev, Henryk Michalewski, Xavier Garcia, Vedant Misra, Kevin Robinson, Liam Fedus, Denny Zhou, Daphne Ippolito, David Luan, Hyeontaek Lim, Barret Zoph, Alexander Spiridonov, Ryan Sepassi, David Dohan, Shivani Agrawal, Mark Omernick, Andrew M. Dai, Thanumalayan Sankaranarayana Pillai, Marie Pellat, Aitor Lewkowycz, Erica Moreira, Rewon Child, Oleksandr Polozov, Katherine Lee, Zongwei Zhou, Xuezhi Wang, Brennan Saeta, Mark Diaz, Orhan Firat, Michele Catasta, Jason Wei, Kathy Meier-Hellstern, Douglas Eck, Jeff Dean, Slav Petrov, and Noah Fiedel. Palm: Scaling language modeling with pathways, 2022.
- [7] James Cooley and John Tukey. An algorithm for the machine calculation of complex fourier series. *Mathematics of Computation*, 19(90):297–301, 1965.
- [8] Zihang Dai, Zhilin Yang, Yiming Yang, Jaime Carbonell, Quoc V Le, and Ruslan Salakhutdinov. Transformer-xl: Attentive language models beyond a fixed-length context. *arXiv preprint arXiv:1901.02860*, 2019.
- [9] Jacob Devlin, Ming-Wei Chang, Kenton Lee, and Kristina Toutanova. BERT: pre-training of deep bidirectional transformers for language understanding. *CoRR*, abs/1810.04805, 2018.
- [10] Daniel Y. Fu, Tri Dao, Khaled K. Saab, Armin W. Thomas, Atri Rudra, and Christopher Ré. Hungry hungry hippos: Towards language modeling with state space models, 2023.
- [11] Daniel Y. Fu, Elliot L. Epstein, Eric Nguyen, Armin W. Thomas, Michael Zhang, Tri Dao, Atri Rudra, and Christopher Ré. Simple hardware-efficient long convolutions for sequence modeling, 2023.

- [12] Albert Gu, Tri Dao, Stefano Ermon, Atri Rudra, and Christopher Re. Hippo: Recurrent memory with optimal polynomial projections, 2020.
- [13] Albert Gu, Karan Goel, Ankit Gupta, and Christopher Ré. On the parameterization and initialization of diagonal state space models. In Alice H. Oh, Alekh Agarwal, Danielle Belgrave, and Kyunghyun Cho, editors, *Advances in Neural Information Processing Systems*, 2022.
- [14] Albert Gu, Karan Goel, and Christopher Ré. Efficiently modeling long sequences with structured state spaces, 2022.
- [15] Albert Gu, Ankit Gupta, Karan Goel, and Christopher Ré. On the parameterization and initialization of diagonal state space models, 2022.
- [16] Ankit Gupta, Albert Gu, and Jonathan Berant. Diagonal state spaces are as effective as structured state spaces, 2022.
- [17] Jonathan Heek, Anselm Levskaya, Avital Oliver, Marvin Ritter, Bertrand Rondepierre, Andreas Steiner, and Marc van Zee. Flax: A neural network library and ecosystem for JAX, 2023.
- [18] Sepp Hochreiter. The vanishing gradient problem during learning recurrent neural nets and problem solutions. *International Journal of Uncertainty, Fuzziness and Knowledge-Based Systems*, 6(2):107–116, 1998.
- [19] Sepp Hochreiter and Jürgen Schmidhuber. Long short-term memory. *Neural Computation*, 9(8):1735–1780, 1997.
- [20] Weizhe Hua, Zihang Dai, Hanxiao Liu, and Quoc Le. Transformer quality in linear time. In Kamalika Chaudhuri, Stefanie Jegelka, Le Song, Csaba Szepesvari, Gang Niu, and Sivan Sabato, editors, *Proceedings of the 39th International Conference on Machine Learning*, volume 162 of *Proceedings of Machine Learning Research*, pages 9099–9117. PMLR, 17–23 Jul 2022.
- [21] DeLesley Hutchins, Imanol Schlag, Yuhuai Wu, Ethan Dyer, and Behnam Neyshabur. Blockrecurrent transformers. In Alice H. Oh, Alekh Agarwal, Danielle Belgrave, and Kyunghyun Cho, editors, *Advances in Neural Information Processing Systems*, 2022.
- [22] Angelos Katharopoulos, Apoorv Vyas, Nikolaos Pappas, and François Fleuret. Transformers are RNNs: Fast autoregressive transformers with linear attention. In Hal Daumé III and Aarti Singh, editors, *Proceedings of the 37th International Conference on Machine Learning*, volume 119 of *Proceedings of Machine Learning Research*, pages 5156–5165. PMLR, 13–18 Jul 2020.
- [23] Urvashi Khandelwal, He He, Peng Qi, and Dan Jurafsky. Sharp nearby, fuzzy far away: How neural language models use context. *CoRR*, abs/1805.04623, 2018.
- [24] Diederik Kingma and Jimmy Ba. Adam: A method for stochastic optimization. In *International Conference on Learning Representations (ICLR)*, San Diega, CA, USA, 2015.
- [25] Diederik P. Kingma and Jimmy Ba. Adam: A method for stochastic optimization. In Yoshua Bengio and Yann LeCun, editors, *ICLR (Poster)*, 2015.
- [26] Conglong Li, Minjia Zhang, and Yuxiong He. The stability-efficiency dilemma: Investigating sequence length warmup for training GPT models. In Alice H. Oh, Alekh Agarwal, Danielle Belgrave, and Kyunghyun Cho, editors, *Advances in Neural Information Processing Systems*, 2022.
- [27] Xuezhe Ma, Chunting Zhou, Xiang Kong, Junxian He, Liangke Gui, Graham Neubig, Jonathan May, and Luke Zettlemoyer. Mega: Moving average equipped gated attention, 2023.
- [28] Harsh Mehta, Ankit Gupta, Ashok Cutkosky, and Behnam Neyshabur. Long range language modeling via gated state spaces. In *The Eleventh International Conference on Learning Representations*, 2023.
- [29] OpenAI. Gpt-4 technical report, 2023.

- [30] Michael Poli, Stefano Massaroli, Eric Nguyen, Daniel Y. Fu, Tri Dao, Stephen Baccus, Yoshua Bengio, Stefano Ermon, and Christopher Ré. Hyena hierarchy: Towards larger convolutional language models, 2023.
- [31] Jack W. Rae, Anna Potapenko, Siddhant M. Jayakumar, Chloe Hillier, and Timothy P. Lillicrap. Compressive transformers for long-range sequence modelling. In 8th International Conference on Learning Representations, ICLR 2020, Addis Ababa, Ethiopia, April 26-30, 2020. OpenReview.net, 2020.
- [32] Colin Raffel, Noam Shazeer, Adam Roberts, Katherine Lee, Sharan Narang, Michael Matena, Yanqi Zhou, Wei Li, and Peter J. Liu. Exploring the limits of transfer learning with a unified text-to-text transformer. *CoRR*, abs/1910.10683, 2019.
- [33] Colin Raffel, Noam Shazeer, Adam Roberts, Katherine Lee, Sharan Narang, Michael Matena, Yanqi Zhou, Wei Li, and Peter J. Liu. Exploring the limits of transfer learning with a unified text-to-text transformer. *J. Mach. Learn. Res.*, 21:140:1–140:67, 2020.
- [34] Jimmy T. H. Smith, Andrew Warrington, and Scott W. Linderman. Simplified state space layers for sequence modeling, 2023.
- [35] Sandeep Subramanian, Ronan Collobert, Marc'Aurelio Ranzato, and Y-Lan Boureau. Multiscale transformer language models. *CoRR*, abs/2005.00581, 2020.
- [36] Yi Tay, Dara Bahri, Liu Yang, Donald Metzler, and Da-Cheng Juan. Sparse Sinkhorn attention. In Hal Daumé III and Aarti Singh, editors, *Proceedings of the 37th International Conference* on Machine Learning, volume 119 of Proceedings of Machine Learning Research, pages 9438–9447. PMLR, 13–18 Jul 2020.
- [37] Yi Tay, Mostafa Dehghani, Samira Abnar, Yikang Shen, Dara Bahri, Philip Pham, Jinfeng Rao, Liu Yang, Sebastian Ruder, and Donald Metzler. Long range arena: A benchmark for efficient transformers, 2020.
- [38] Yi Tay, Mostafa Dehghani, Samira Abnar, Yikang Shen, Dara Bahri, Philip Pham, Jinfeng Rao, Liu Yang, Sebastian Ruder, and Donald Metzler. Long range arena : A benchmark for efficient transformers. In *International Conference on Learning Representations*, 2021.
- [39] Romal Thoppilan, Daniel De Freitas, Jamie Hall, Noam Shazeer, Apoorv Kulshreshtha, Heng-Tze Cheng, Alicia Jin, Taylor Bos, Leslie Baker, Yu Du, YaGuang Li, Hongrae Lee, Huaixiu Steven Zheng, Amin Ghafouri, Marcelo Menegali, Yanping Huang, Maxim Krikun, Dmitry Lepikhin, James Qin, Dehao Chen, Yuanzhong Xu, Zhifeng Chen, Adam Roberts, Maarten Bosma, Yanqi Zhou, Chung-Ching Chang, Igor Krivokon, Will Rusch, Marc Pickett, Kathleen S. Meier-Hellstern, Meredith Ringel Morris, Tulsee Doshi, Renelito Delos Santos, Toju Duke, Johnny Soraker, Ben Zevenbergen, Vinodkumar Prabhakaran, Mark Diaz, Ben Hutchinson, Kristen Olson, Alejandra Molina, Erin Hoffman-John, Josh Lee, Lora Aroyo, Ravi Rajakumar, Alena Butryna, Matthew Lamm, Viktoriya Kuzmina, Joe Fenton, Aaron Cohen, Rachel Bernstein, Ray Kurzweil, Blaise Aguera-Arcas, Claire Cui, Marian Croak, Ed H. Chi, and Quoc Le. Lamda: Language models for dialog applications. *CoRR*, abs/2201.08239, 2022.
- [40] Ashish Vaswani, Noam Shazeer, Niki Parmar, Jakob Uszkoreit, Llion Jones, Aidan N Gomez, Ł ukasz Kaiser, and Illia Polosukhin. Attention is all you need. In I. Guyon, U. Von Luxburg, S. Bengio, H. Wallach, R. Fergus, S. Vishwanathan, and R. Garnett, editors, *Advances in Neural Information Processing Systems*, volume 30. Curran Associates, Inc., 2017.
- [41] Sinong Wang, Belinda Z. Li, Madian Khabsa, Han Fang, and Hao Ma. Linformer: Self-attention with linear complexity. *CoRR*, abs/2006.04768, 2020.
- [42] Yuhuai Wu, Markus Norman Rabe, DeLesley Hutchins, and Christian Szegedy. Memorizing transformers. In *International Conference on Learning Representations*, 2022.
- [43] Manzil Zaheer, Guru Guruganesh, Kumar Avinava Dubey, Joshua Ainslie, Chris Alberti, Santiago Ontanon, Philip Pham, Anirudh Ravula, Qifan Wang, Li Yang, et al. Big bird: Transformers for longer sequences. Advances in Neural Information Processing Systems, 33, 2020.

A Limitations

While BST's SSM layer allows the model to unroll and parallelize the recurrence that models longterm context between blocks of tokens, the SSM variants are reliant on efficient FFT operations. We have found that the FFT operation is an important speed bottleneck on TPUs that needs to be resolved to better scale BST to many layers and larger models. While we are still investigating the reasons, we found that JAX FFT was $4 \times$ faster on GPUs. Further, new SSM variants such as S5 [34] bypass FFT operations using a binary associative operator⁴. Our implementation is modular enough that we can simply plug in S5 or use other FFT implementations.

One of our assumptions is that BST's SSM layer is able to capture the right long-term dependencies for each block. The SSM recurrence at step T = t provides a summarized representation of previous steps for T = 0 to T = t. However, a single vector representation may not be powerful enough to support all important long-term dependencies. Despite the perplexity improvements on long-range language modeling tasks, this assumption needs to be tested on other long-range classification tasks such as Long Range Arena [37] as well. It is possible that our model can perform better if we feed to the attention layer k = W SSM representations that are chosen by a top-k retrieval operation, similar to the one in Memorizing Transformer [42].

B More detailed comparisons with existing baselines

This section provides the reader with a more in-depth comparison with similar architectures. We cover BRECT [21] in Section B.1 and GSS-HYBRID [28] in Section B.2.

B.1 Comparison with Block Recurrent Transformer (BRECT)

The Block Transformer sublayer (i.e SLIDE: 12L) processes keys and values from the previous window stored in a <u>differentiable cache</u>. This is implemented similarly to the sliding window attention pattern suggested in [21] and was originally introduced by Transformer-XL [8]. Using a causal mask, at every token inference step, the attention mechanism is applied to blocks of tokens of size W and is partially extended to the cached keys and values from the previous block with the sliding window. BRECT, as explained in [21], uses a <u>non-differentiable</u> cache that is carried from one sequence of size L to the next⁵. The last recurrent states of a sequence are stored in a non-differentiable cache and fed to the next training step on the following sequence in the document as a warm-start. We do not pass such a representation, since to compute the output of the convolution, we need access to the whole sequence. We believe that this is one advantage that BRECT has over our method, especially for very long examples that split into ordered sequences of length L, since the cache carried from one sequence to the next can provide very useful long-range information and (weak) access to the whole past. Since we need the whole sequence to compute SSM states, history beyond L may be lost in the process. We believe that BST can further be improved by adding non-differentiable sequence cache for very long documents.

While in other architectures, the history between blocks of tokens is not modeled, both BST and BRECT use a mechanism to model previous block context. The authors of BRECT experiment with various sequential gating mechanisms to condense the information from past blocks. With BST, we use SSM to provide context from previous blocks to the current block as explained in Section 3.2.

B.2 Comparison with the Transformer GSS-Hybrid

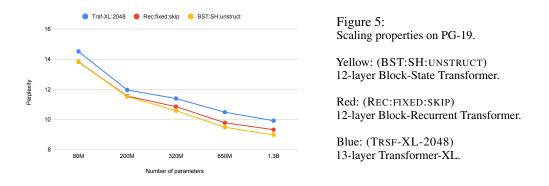
GSS-HYBRID [28] is a SSM-Transformer hybrid architecture that we first describe in Section 4.1. The architecture is significantly different from BST. GSS-HYBRID is primarily composed of Gated State Space (GSS) layers and has a few interleaved Transformer layers at every 4th layer starting with the 2nd layer. BST on the other hand is mainly composed of Block Transformer layers and has Block-State Transformer layers at positions $\{1, 7, 9\}$ for the ~200M model and $\{1, 5, 7, 9\}$ for the ~400M model. Our hybrid does not stack SSM and Transformer layers like the GSS-HYBRID but rather replaces the recurrence in BRECT with an SSM such as S4. In BST, the SSM generates states

⁴In JAX, this is equivalent to using *jax.lax.associative_scan*.

⁵In our work and in [21], a document is split into multiple sequences of size L and each sequence is split into multiple blocks of size W

for each Block Transformer representations and we then use cross-attention to mix the states and the self-attention outputs. The authors in [28] initially built GSS, a gated version of DSS [16], to (1) reduce SSM parameter dimensions, (2) stabilize training of the SSM and (3) allow better length generalization. However, when experimenting with SSMs such as S4 or DSS, we found that the gating was not necessary to achieve all three objectives stated above. We decided that using GSS's Gated Attention Unit [20] was therefore not needed when integrating SSM states into the attention mechanism. We also reiterate that the authors in [28] used hyperparameter search to get the best performance while we did not.

C Scaling Experiments



In this section, we compare how BST scales compared to Transformer-XL with $4 \times$ the window size and BRECT. In Figure 5, we see that at lower scales, from 80M to 200M, BRECT and BST have very similar performances. Beyond 200M, the perplexity performance percentage gap between BRECT and BST increases from 2.5% at 200M parameters to 4.0% at 1.3B parameters. The perplexity performance percentage gap between BRECT and TRSF-XL is even more pronounced as it starts at 7.6% at 200M parameters to 10.6% at 1.3B parameters.

Model	LISTOPTS	Text	RETRIEVAL	IMAGE	PATHFINDER	PATH-X	AVG
Transformer	36.37	64.27	57.46	42.44	71.40	X	53.66
Linear Trans.	16.13	65.90	53.09	42.34	75.30	X	50.46
Reformer	37.27	56.10	53.40	38.07	68.50	X	50.56
Performer	18.01	65.40	53.82	42.77	77.05	X	51.18
BigBird	36.05	64.02	59.29	40.83	74.87	X	54.17
Mega	63.14	90.43	91.25	90.44	96.01	97.98	88.21
S4D	60.47	86.18	89.46	88.19	93.06	91.95	84.89
S4	59.60	86.82	90.90	88.65	94.20	96.35	86.09
S 5	62.15	89.32	91.40	88.00	95.33	98.58	87.46
Methods with chunked input sequences							
BRECT:FIXED:SKIP	37.29	66.14	58.76	50.41	76.33	75.89	60.80
Mega-chunk	58.76	90.19	90.97	85.80	94.41	93.81	85.66
BST:SH:S4 (ours)	61.49	87.63	90.51	91.07	95.75	95.28	86.96

D Long Range Arena Experiments

Table 2: Performance on Long-Range Arena (LRA). For a fair comparison, we adjust the number of layers and model dimensions on each task so that BST and BRECT have similar number of parameters with S4 and MEGA-CHUNK. BRECT results are from our own runs and all other baselines are from published results.

While the main focus of our research was to demonstrate that hybrid Transformer-SSM models are efficient and perform well on long context autoregressive LM, we also evaluate our method on standard classification task where long range dependencies in a sequence are important to capture. In Table 2, we present our results on the Long Range Arena (LRA) benchmark [38] which incorporates three different modalities including text, images, and mathematical expressions. The LRA dataset also tests models on various sequence lengths from 1K to 16K.

BST:SH:S4 is composed of four BST layers (no BRT layers are interleaved) and two S4 layers on top. We use the same standard block length of 512 for BST and BRT. However, we train BST and BRT on the full sequences (up to 16K for Path-X). We use AdamW as our optimizer [24] with a warmup for the learning rate, where we start from a value of $1e^{-7}$ and increase the learning rate linearly up a specified value $\in \{1e^{-3}, 2e^{-3}, 4e^{-3}\}$ for the first 10% of training. This is followed by cosine annealing for the rest of training down to a value of $1e^{-7}$. All layers are bidirectional, including the S4 layer in BST:SH:S4 as described in [13]. Our weight decay is chosen from $\{0, 0.05,$ (0.1, 0.15) and our dropout is chosen from $\{0, 0.1\}$. Except for Path-X experiments, we use weight decays $\in \{0.03, 0.05, 0.07\}$ for all parameters except S4D matrices A and B. Also, for Path-X, the initialization range of our discretization time step Δ for PathX is decreased from ($\Delta_{\min}, \Delta_{\max}$) = (0.001, 0.1) to $(\Delta_{\min}, \Delta_{\max}) = (0.0001, 0.01)$.

Our results on LRA are very promissing and show that, compared to other state-of the art methods that chunk sequences into blocks, BST is able to model long range dependencies. For example, BST outperforms MEGA-CHUNK [27] on four out of six LRA tasks and by 1.5% on the average score. However, BST still needs to improve (perhaps by extending the block size) to catch up to MEGA (without chunks).

Ablation Studies E

In the following section, we perform ablations to investigate (1) the placement of a *single* SSM layer in Table 3 in the overall architecture, (2) the effects of the number of SSM layers added in Table 4, and (3) the size D of the SSM state in Table 5. For the ablations, we use the \sim 200M parameter BST:SH:S4, since it is the fastest model, and assess various configurations on PG19.

Table 3: A single BST at various	
layer index.	

Table 4: Multiple BST layers at Table 5: Increasing BST's S4 model state size D.

Layer index Perplexity		Num layer	rs Perplexity	State Size Perplexity Step Time			
3	12.41	2	11.69	8	11.95	$\times 0.7$	
7	11.92	3	11.57	16	11.57	$\times 1.0$	
9	11.88	4	11.21	32	11.55	$\times 1.8$	
12	12.03	5	11.20	64	11.54	$\times 3.2$	

various locations.

In Table 3, we experiment adding a single BST layer at layer indices 3, 6, 9, 12. We notice that a single BST layer with state size D = 16 located closer to the middle of the whole Block Transformer stack, at index = 9, has the greatest effect on perplexity. This finding is inline with findings in prior work [42, 21].

In Table 4, we test if adding multiple BST layers yields improvements on performance. We start with BST layers with state size D = 16 at indices 0, 9. We follow by adding another BST layer at index 7 for a total of three BST layers and then another at index 5, followed by another at index 12. Adding more BST layers lowers perplexity. However, the results seem to plateau at 5 BST layers. We note also that there is a 3.5% training step time increase for each added layer.

In Table 5, we train our models with different state sizes D. For the state size ablation, we use three BST layers at indices 0, 7, 9. We find that increasing D improves perplexity to the detriment of training speed (step time). For this reason, we chose D = 16 for Table 1 BST results.

F JAX Implementation of BST

Pseudocode 1 contains a function that implements convolution of multiple filters over the same input sequence using FFT and inverse FFT operations. Pseudocodes 2, 3 and 4 respectively implement context state collection of BST variants: Single-Head (SH), Multi-Head (MH) and Multi-Filter (MF). Finally, Pseudocode 5 runs the Block Transformer sublayer in parallel by feeding the context states to their corresponding block.

```
"""Unstructured filters and convolutions."""
import jax
from jax import numpy as jnp
from einops import rearrange
win length = 512
                   # (w)
seq length = 4096 # (l)
def get_filters_unstruct(channels):
     ""Returns trainable filters and biases.
   Args:
       channels: number of filters.
   Returns:
       h: filter of shape (seq_length, channels, dim)
       b: bias of shape (channels, dim)
   t = jnp.linspace(0.0, 1.0, seq_length)
   h = jnp.exp(- alpha * t) * dense(positional_emb(t))
   b = get_bias()
   return h, b
def multichannel_convolution(u, h, b):
     "Multichannel convolution function.
   Args:
       u: input of shape (seq_length, dim)
       h: filters of shape (seq_length, channels, dim)
       b: bias of shape (channels, dim)
    . . . .
   h = rearrange(h, "l c d -> c d l")
   fft size = seq length * 2
   u f = jnp.fft.rfft(x, n=fft size)
   h_f = jnp.fft.rfft(h, n=fft_size)
   y = jnp.fft.irfft(h_f * x_f, n=fft_size, norm="forward")[
            ..., :seq_length] # (c, d, l)
   y = y + x * b[..., None]
                                   # (c, d, l)
   y = rearrange(y, "c d l -> l d c")
   return y
```

Pseudocode 1: Unstructured filters and convolutions.

"""Context state collection for BST-SH variant."""
num_heads = 8 # (h)
num_states = 32 # (s)
(SH): Single-Head
def SH_context_states(u):
 """Single-Head Context Collection."""
 h, b = get filters [unstruct/s4](channels=1)

```
y_1 = multichannel_convolution(u, h, b) # y_1: (l, d, 1)
# lift to multiple heads
y_h = dense(y_1) # y_h: (l, d, h)
context_states = jnp.split(
        y_h, seq_length // win_length, axis=0)
return context_states # (l/w, w, d, h)
```

Pseudocode 2: Context state collection for BST-SH variants.

```
"""Context state collection for BST-MH variant."""
# (MH): Multi-Head
def MH_context_states(u):
    """Multi-Head Context Collection."""
    h, b = get_filters_[unstruct/s4](channels=num_heads)
    y_h = multichannel_convolution(u, h, b) # y_h: (l, d, h)
    context_states = jnp.split(
        y_h, seq_length // win_length, axis=0)
    return context_states # (l/w, w, d, h)
```

Pseudocode 3: Context state collection for BST-MH variants.

```
"""Context state collection for BST-MF variant."""
# (MF): Multi-Filter
def MF_context_states(u):
    """Multi-Filter Context Collection."""
    h, b = get_filters_[unstruct/s4](channels=num_states)
    y_s = multichannel_convolution(u, h, b) # y_s: (l, d, s)
    context_states = jnp.split(
    y_s, seq_length // win_length, axis=0)
# context_states: (l/w, w, d, s)
    # collect the last context states
    context_states = context_states[:, -1, ...] # (l/w, d, s)
    context_states = rearrange(
            context_states, "lw d s -> lw s d")
    # shift context states corresponding to windows
    context_states = jnp.roll(context_states, 1, axis=1)
    # replace the initial window with trainable weights
    init_context = get_init_context(num_states) # (d, s)
    context_states[0] = init_context
    # lift to multiple heads
    context states = dense(context states)
    return context states # (l/w, s, d, h)
```

Pseudocode 4: Context state collection for BST-MF variants.

```
"""Block-State Transformer Layer."""
# Block Transformers are non-recurrent and parallelizable.
block_transformer = jax.vmap(BRecT.nonrecurrent_cell)
def BST(u):
    """Block-State Transformer Layer."""
```

```
global MF # True if Multi-Filter, False otherwise (SH/MH)
# split inputs into windows (l/w, w, d)
u = jnp.split(u, seq_length // win_length, axis=0)
# collect context states from SSM outputs
context_states = [SH/MH/MF]_context_states(u)
# pass the contexts in place of recurrent states
y = block_transformer(
        token_embeddings=u,
        recurrent_state=context_states,
        use_cross_attn_causal_mask=not MF,
        use_cross_positional_emb=MF, # context IDs
)
return rearrange(y, "lw w d -> (lw w) d") # (l, d)
```

Pseudocode 5: Block-State Transformer Layer.